

FEATURES

Impeller: AISI 304 SS open impeller

Diffuser Plate: AISI 304 SS with Polyurethane coating for maximum resistance

to abrasion.

Casing: AISI 304 SS

Mechanical Seal: Silicon carbide sealing faces, all metal components of AISI

type 300 stainless steel running in protected oil chamber.

Elastomers: BUNA-N

Shaft: AISI type 304 stainless steel high strength pump shaft with keyed and

locking cap screw impeller fastening.

Motor: Air filled class F insulated design for continuous use.

Designed for Continuous Operation: Pump ratings are within the motor's working limits and can be operated continuously without damage.

Bearings: Upper and lower heavy duty ball bearing construction.

1DW

SUBMERSIBLE DEWATERING PUMP



Goulds Water Technology

Wastewater

APPLICATIONS

Specifically designed for the following uses:

- Handling dirty waters
- Draining ditches and pits
- Excavating in the building trades
- Water transfer
- Industrial water drainage or transfer

SPECIFICATIONS

Pump:

• Discharge size: 1½" NPT

• Capacities: up to 110 GPM

• Total heads: up to 66 feet TDH

• Maximum solids: 3/8" spherical

• Mechanical seal: Silicon carbide rotary/silicon carbide stationary, 300 series stainless steel metal parts, BUNA-N elastomers.

• Maximum submergence: 23'

• Temperature limit: 120°F (50°C) maximum

• Fasteners: 300 series stainless steel.

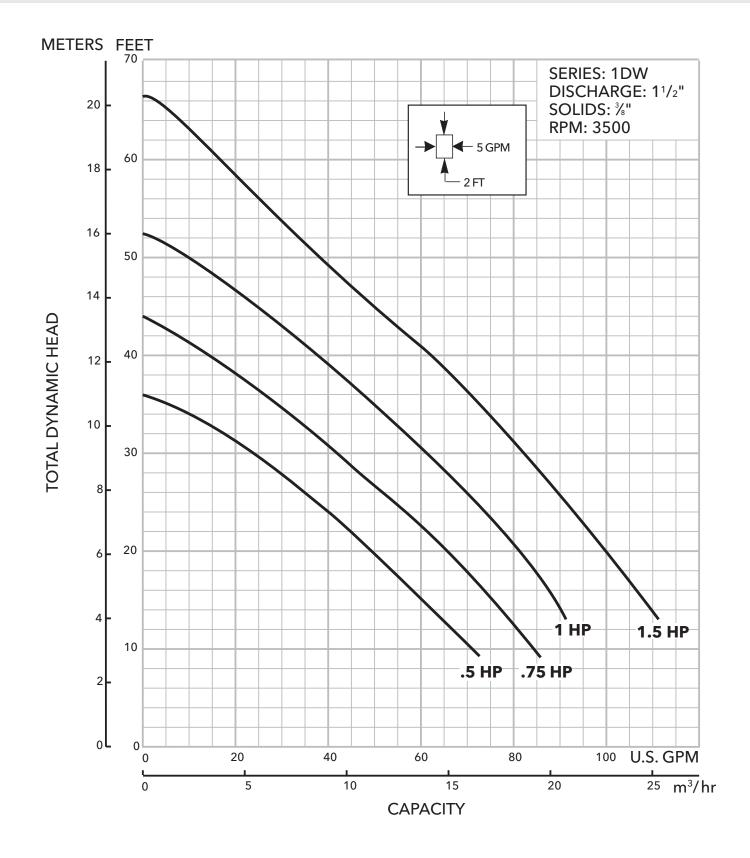
Motor:

- Single phase: 60 Hz, 3500 RPM, ½ HP, 115 and 230 V;
 ¾ and 1 HP, 230 V only.
- \bullet Three phase: 60 Hz, 3500 RPM, ½ to 1½ HP, 230 or 460 V.
- Built-in thermal overload protection with automatic reset on single phase models.
- Three phase: Overload protection must be provided in starter unit with three phase pumps.
- Power cord: 20 feet long. Single phase 115 V and 230 V models are supplied with molded NEMA plugs and built-in capacitors. Three phase models are supplied with bare leads.
- Class F insulation

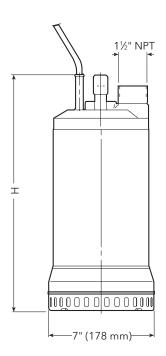
MECHANICAL DATA

Order No.	HP	Volts	Phase	Maximum Amps.	RPM	Weight (lbs.)
1DW51C0EA		115	1	10.3		29
1DW51C1EA	1/2	230	'	4.5	3450	27
1DW51C3EA			3	2.5		27
1DW51C4EA		460		1.3		
1DW51D1EA	3/4	230	1	5.7		32
1DW51D3EA			3	3.6		29
1DW51D4EA		460		1.8	3430	27
1DW51E1EA	1	230	1	6.3		38
1DW51E3EA			3	4.0		33
1DW51E4EA		460		2.0		33
1DW51F3EA	1½	230	3	5.6		37
1DW51F4EA	1 /2	460		2.7		

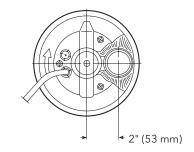
Component	Material		
Pump body and motor casing	Stainless steel (AISI 304)		
Outer sleeve	Stainless steel (AISI 304)		
Impeller	Stainless steel (AISI 304)		
Motor shaft	Stainless steel (AISI 304)		
Suction strainer	Stainless steel (AISI 304)		
Front diffuser plate	Stainless steel (AISI 304) coated with polyurethane elastomer		
Lower mechanical seal	Silicon carbide/silicon carbide		
Upper lip seal	Nitrile rubber		
Handle	Stainless steel (AISI 304) coated with polyacetalic resin		



DIMENSIONS



Series	НР	Phase	Dimensions in inches (mm)	Discharge Size	
			Н		
1DW	1/2	1	14% (363)	1½"	
		3	13% (348)		
	3/4	1	151/8 (383)		
		3	141/8 (363)		
	1	1	15% (403)		
		3	15% (383)		
	1½	3	15% (403)		





Xylem, Inc.

2881 East Bayard Street Ext., Suite A

Seneca Falls, NY 13148 Phone: (866) 325-4210 Fax: (888) 322-5877

www.xyleminc.com/brands/gouldswatertechnology

Goulds is a registered trademark of Goulds Pumps, Inc. and is used under license. © 2012 Xylem Inc. B1DW R1 April 2012