## Questions? Call 1-300-310-1053



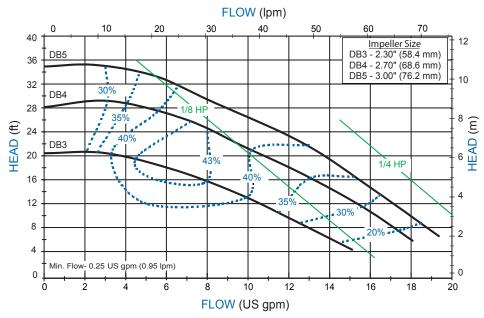
PumpCatalogam

**DB SERIES** 

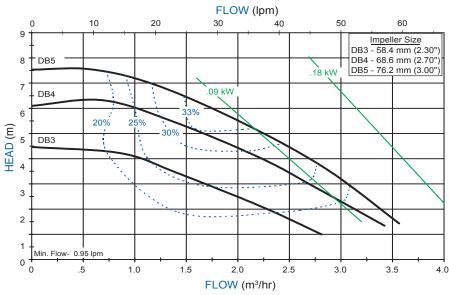
MODELS DB3, DB4, DB5



DB3/4/5 PERFORMANCE 3450 RPM



### DB3/4/5 PERFORMANCE 2900 RPM





## FEATURES & CAPABILITIES

- + Five-year warranty
- + Extended run dry ability (with carbon bushing)
- + High operating efficiency
- + Polypropylene or PVDF construction
- + Powerful neodymium magnets
- + Close-coupled design
- + Threaded NPT or BSP connections
- + Horizontal or vertical installation
- + Back pullout design
- + Mounts to IEC 56, 63, & 71 B14 motor frames
- + Easy set, measurement free drive
- + CE certified
- + Working pressure to 60 psi (4.1 bar)
- + Specific gravity over 1.8
- + Viscosity up to 150 cP
- + Polypropylene–180° F (82° C)
- + PVDF-220° F (104° C)

### **APPLICATIONS**

- + Chemical processing
- + Plating
- + Water and wastewater
- + Electronics
- + Pharmaceuticals
- + Wet scrubber
- + Pulp and paper
- + Heat exchanger
- + and many more!

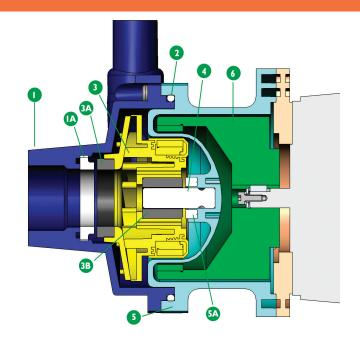
FINISH THOMPSON PUMPIC SOLUTIONS AROUND THE WORLD PUMPIC AROUND THE WORLD PUMPIC AROUND THE AROUND THE AROUND THE AROUND THE AROUND THE AROUND



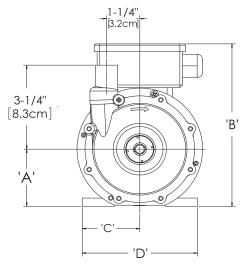
# Questions? Call 1-800-810-1058

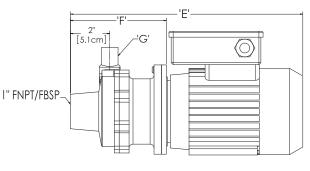
### **Specifications**

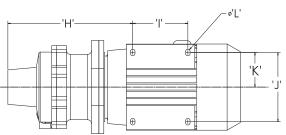
Des	cription	Polypropylene	PVDF					
1	Impeller housing	Glass-fiber reinforced polypropylene (GF PP)	Carbon-fiber reinforced PVDF (CF PVDF)					
1A	Impeller housing thrust ring	High purity alumina ceramic						
2	O-ring	FKM or EPDM						
3	Impeller	GF PP and neodymium iron boron magnets encapsulated in unfilled polypropylene	CF PVDF and neodymi- um iron boron magnets encapsulated in unfilled PVDF					
3A	Impeller thrust ring	Glass-fiber molybdenum disulfide filled PTFE						
3B	Bushing	Carbon, PTFE, high purity alumina ceramic						
4	Shaft	High purity alumina ceramic						
5	Barrier/Motor adapter	GF PP	CF PVDF					
5A	Barrier thrust ring	Silicon carbide						
6	Outer drive magnets	Nickel-plated neodymium iron boron magnets/ epoxy painted steel						



## Dimensions







Motor Frame	A	В	с	D	E	F	G	н	I.	J	к	L	Weight - Ibs. [kg]	
													PP	PVDF
IEC 56	2-7/32"	6-9/32″	2-3/16""	4-11/32"	11-25/32"	4-7/8"	1/2"	6-11/32"	2-25/32"	3-1/2"	1-3/4"	1/4"	3.7	4.05
w/B14	[ 5.6 cm]	[16 cm]	[5.5 cm]	[11 cm]	[29.9 cm]	[12.4 cm]	[1.27 cm]	[16.1 cm]	[7.1 cm]	[8.9 cm]	[4.5 cm]	[0.58 cm]	[1.7]	[1.84]
IEC 63	2-15/32"	6-3/4"	2-23/32"	5-13/32"	12-25/32"		1/2"	6-25/32"	3-5/32"	3-15/16"	1-31/32"	1/4"	3.7	4.05
w/B14	[6.3 cm]	[17.1 cm]	[6.9 cm]	[13.7 cm]	[32.5 cm]		[1.27 cm]	[17.2 cm]	[8 cm]	[10 cm]	[5 cm]	[0.58 cm]	[1.7]	[1.84]
IEC 71	2-13/16"	7-3/16"	2-23/32"	5-13/32"	13-5/16"	5-5/32"	1/2"	7-1/32"	3-17/32″	4-3/8″	2-3/16"	5/16"	3.9	4.35
w/B14	[7.1 cm]	[18.3 cm]	[6.9 cm]	[13.7 cm]	[33.8 cm]	[13.1 cm]	[1.27 cm]	[17.9 cm]	[9 cm]	[11.1 cm]	[5.6 cm]	[0.8 cm]	[1.77]	[1.97]

Dimensions and weights are for reference only. Weights listed are for pump only; motor not included.



#### FINISH THOMPSON INC. - HEADQUARTERS

921 Greengarden Road | Erie, PA 16501 800.934.9384 | ph 814.455.4478 | fx 814.455.8518 email fti@finishthompson.com

#### FINISH THOMPSON INC. - EUROPE CENTER

Otto-Hahn-Strasse 16 | Maintal, D-63477 Germany 49 (0)6181-90878-0 | fx 49 (0)6181-90878-18 email fti@finishthompson.com

Order Online: www.PumpCatalog.com