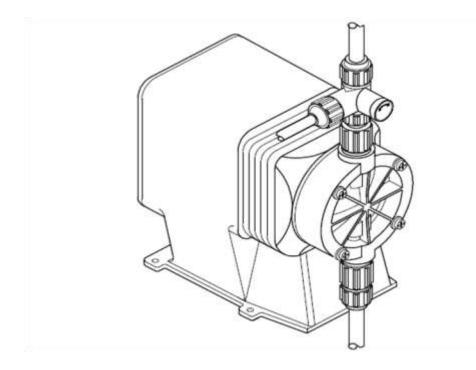
PUISATON® Electronic Metering Pumps

IDENTIFICATION SCHEDULE

- Wetted Component Assemblies
- Drive Assemblies
- Control Panel Assemblies
- New Wet End Parts Sheets

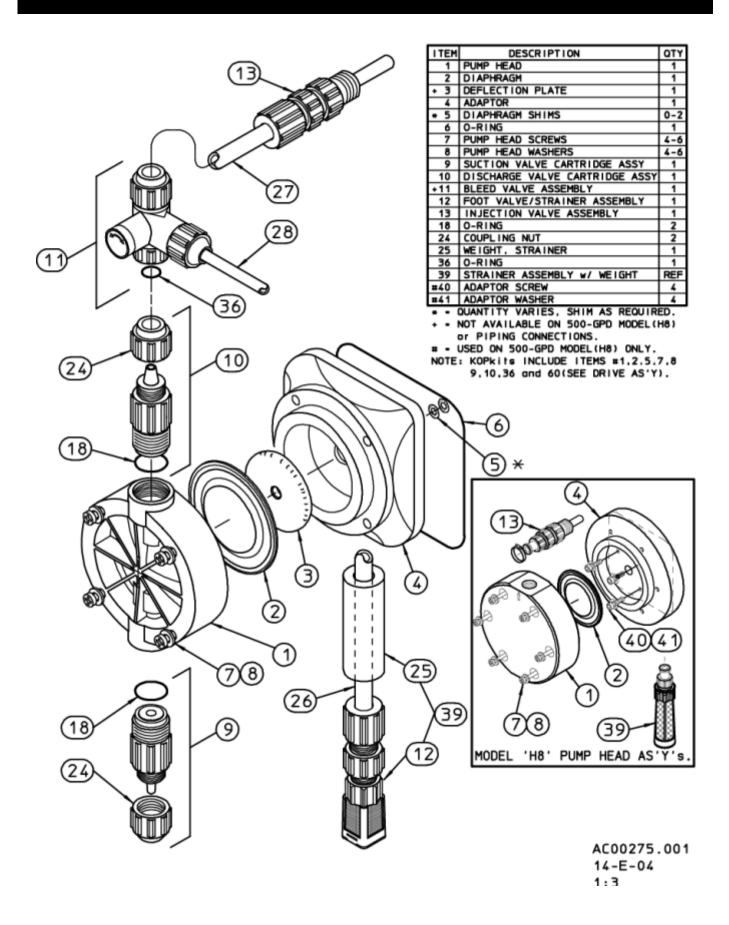




PARTS IDENTIFICATION SCHEDULE TABLE OF CONTENTS

E-Plus, MP, HV and Series E wetted parts Drawing	Page	4
E-Plus, MP, HV and Series E Parts Lists	Page	5-6
Series MP drive assembly Drawing	Page	7
E-Plus, HV and Series E drive assembly Drawing	Page	8
E-Plus, MP, HV and Series E Parts Lists	Page	9-12
Series A-Plus, C-Plus, C, E, And E-DC wetted parts Drawing	. Page	13
Series A-Plus, C-Plus, C, E, And E-DC Parts Lists	. Page	14-15
Series A-Plus, C-Plus, C, E, And E-DC drive assembly Drawing	Page	16
Series A-Plus, C-Plus, C, drive assembly Drawing (external pace)	Page	17
Series A-Plus, C-Plus, C, E, And E-DC Parts Lists	. Page	18-20
Five Function Valve Parts	. Page	21
Five Function De-Gas Valve Parts	. Page	22
Liquid End Parts Directory	Page	23
Wet End Parts Sheets	Page	24-75

SERIES MP, E+, HV AND SERIES E WETTEND COMPONENT ASSEMBLIES



SERIES MP, E+, HV AND SERIES E WETTEND COMPONENT ASSEMBLIES

* Digits 3 & 4 are provided in charts for proper model Identification.

* More Series E models are shown beginning on page 13

* Complete model information is published in the price schedule.

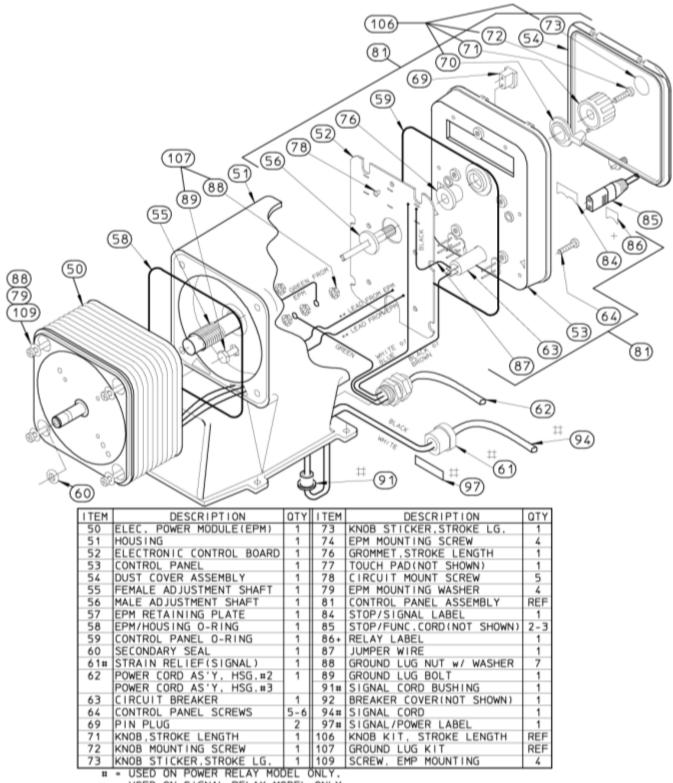
PART NO.	QUANTITY	MODEL LM, LV, LP, LE (DIGITS 3, 4)
ITEM NO. 1: PUMP H	EAD (GFPPL)	
L0200900-FPP	1	A2, B2, K2 (STANDARD)
L0200300-FPP	1	A3, B3, D3, K3 (STANDARD)
L0200400-FPP	1	B4, D4, E4, F4, G4, H4
L0200500-FPP	1	G5, H5, K5
L0200600-FPP	1	H6
L0200700-FPP	1	Н7, К7
L0200800-PPL	1	Н8
L0201000-FPP	1	A3, B3, D3, K3 ("J" HEAD OPTION)
ITEM NO. 1: PUMP H	EAD (PVC)	
L0200900-PVC	1	A2 (STANDARD AND "J" HEAD OPTION)
L0200300-PVC	1	A3, B3, K3 (STANDARD)
L0200400-PVC	1	B4, D4, G4, E4
L0200500-PVC	1	G5, H5, K5
L0200600-PVC	1	Н6
L0200700-HPV	1	Н7, К7
L0200800-HPV	1	H8
L0201000-PVC	1	A3, B3, K3 ("J" HEAD OPTION)
ITEM NO. 1: PUMP HE	EAD (SAN)	
L0200400-SAN	1	B4, E4
ITEM NO. 1: PUMP H	EAD (S.S. 316)	
L0200200-316	1	A2, B2, K2
L0200300-316	1	A3, B3, D3
L0200400-316	1	B4, D4, E4, F4, G4, H4
L0200500-316	1	G5, H5
L0200600-316	1	H6
L0200700-316	1	Н7, К7
ITEM NO. 1: PUMP H	EAD (PVDF)	
L0200900-PVD	1	A2, B2, K2 (STANDARD)
L0200300-PVD	1	A3, B3, D3, K3 (STANDARD)
L0200400-PVD	1	B4, D4, E4
L0200500-PVD	1	G5, H5, K5
L0200600-PVD	1	Н6
L0200700-PVD	1	Н7, К7
L0201000-PVD	1	A3, B3, D3, K3 ("J" HEAD OPTION)
ITEM NO. 2: DIAPHR		
L0300900-THY	1	A2, B2, K2
L0301000-THY	1	A3, B3, D3, K3
L0301100-THY	1	B4, D4, E4, F4, G4, H4
L0301200-THY	1	G5, H5, K5
L0301300-THY	1	H6
L0301400-THY	1	Н7, К7
L0301600-THY	1	H8

SERIES MP, E+, HV AND SERIES E WETTEND COMPONENT ASSEMBLIES (CONT) PARTS IDENTIFICATION

PART NO.	QUANTITY	MODEL LM, LV, LP, LE (DIGITS 3, 4)
ITEM NO. 3: DEFLECTION P	LATE	
L2100200-FPP	1	A2, B2, K2
L2100300-FPP	1	A3, B3, D3, K3
L2100400-FPP	1	B4, D4, E4, F4, G4, H4
L2100500-FPP	1	G5. H5. K5
L2100600-FPP	1	H6
L2100700-FPP	1	H7, K7
	uires P/N: L9	808000-000 EPM Mounting Conversion kit)
L0400200-FPP	1	A2, B2, K2
L0400300-FPP	1	A3, B3, D3, K3
L0400400-FPP	1	B4, D4, E4, F4. G4. H4
L0400500-FPP	1	G5, K5
L0400600-FPP	1	H4
L0400700-FPP	1	H5
L0400800-FPP	1	H6
L0400900-FPP	1	H7, K7
L0401400-PPL	1	H8
ITEM NO. 5: DIAPHRAGM SI	IMS (KIT - C	
L3900100-000	0-2	ALL MODELS
ITEM NO. 6: EPM/ADAPTER		
L1500400-NTR	1	A2, A3, B2, B3, B4, D3, D4, E4, F4, G4, G5, K2, K3, K5
L1500600-NTR	1	H4, H5, H6, H7, H8, K7
	· ·	AND WASHERS KIT (CONTAINS BOLTS AND WASHERS)
L3900200-000	4	A2, A3, B2, B3, B4, D3, D4, E4, F4, G4, H4, K2, K3
L3900200-000	4	G5, H5, H6, H7, K5, K7
L3900300-000	6	H8
L3900500-000 (S.S. Head Only)	4	A3, B3, D3, B4, D4, E4, F4, G4, H4, K2, K3
L3900600-000 (S.S. Head Only)	4	G5, H5, H6,H7, K5, K7
ITEM NO. 9: SUCTION VALV	-	
		age 23 for the wet end code of your pump or the price schedule
ITEM NO. 10: DISCHARGE V		
		bage 23 for the wet end code of your pump or the price schedule
ITEM NO. 11: BLEED VALVE		
		age 23 for the wet end code of your pump or the price schedule
ITEM NO. 12: FOOT VALVE/	STRAINER A	SSEMBLY
		bage 23 for the wet end code of your pump or the price schedule
ITEM NO. 13: INJECTION/BA	CK PRESSU	IRE VALVE ASSEMBLY
Refer to the liquid end parts sheets	that begin on p	bage 23 for the wet end code of your pump or the price schedule
ITEM NO. 18: SUCTION/DISC	CHARGE O-F	RING
L1501300-HYP	1 EACH	ALL MODELS
L1501300-TFE	1 EACH	ALL MODELS
L1501300-VTN	1 EACH	ALL MODELS
ITEM NO. 24: COUPLING NU	1	
		age 23 for the wet end code of your pump or the price schedule
ITEM NO. 25: CERAMIC TUE		
L9906700-000		MODELS WITH SUCTION TUBING < 1/2" OD
ITEM NO. 36: BLEED VALVE		
L1501200-TFE		
ITEM NO. 39: FOOT VALVE/	SI KAINER A	
** *** = *** = *** = ***	··· · · · · · · · · · · ·	The well and used in the well and used in the second s

22 for the wet end us

SERIES MP DRIVE ASSEMBLY AND CONTROL PANEL PARTS IDENTIFICATION

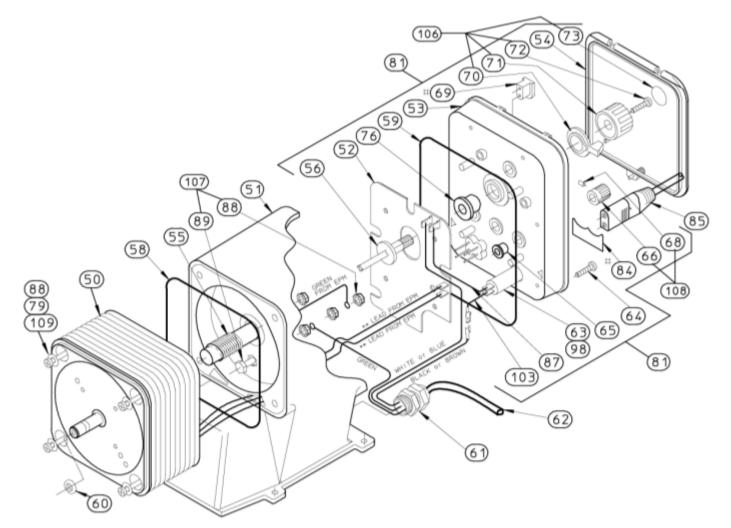


+ - USED ON SIGNAL RELAY MODEL ONLY.

** = 115 VOLT EPM UNITS HAVE GREY LEADS, 230 VOLT EPM UNITS HAVE RED LEADS. NOTE: TERMINAL LOCATIONS ON THE CIRCUIT BOARD VARY DEPENDING ON THE CONTROL OPTION.

AC00273.001 14-E-04

SERIES E+, HV AND SERIES E DRIVE ASSEMBLY AND CONTROL PANEL PARTS IDENTIFICATION



ITEM	DESCRIPTION	QTY	ITEM	DESCRIPTION	OTY
50	ELEC. POWER MODULE(EPM)	1	70	LOCKING TAB	1
51	HOUSING	1	71	KNOB.STROKE LENGTH	1
52	ELECTRONIC CONTROL BOARD	1	72	KNOB MOUNTING SCREW	1
53	CONTROL PANEL	1	73	KNOB STICKER, STROKE LG.	1
54	DUST COVER ASSEMBLY	1	74	EPM MOUNTING SCREW	4
55	FEMALE ADJUSTMENT SHAFT	1	76	GROMMET, STROKE LENGTH	1
56	MALE ADJUSTMENT SHAFT	1	77	PANEL LABEL (NOT SHOWN)	1
57	EPM RETAINING PLATE	1	79	EPM MOUNTING WASHER	4
58	EPM/HOUSING 0-RING	1	81	CONTROL PANEL ASSEMBLY	REF
	CONTROL PANEL 0-RING	1	#84	STOP/FCTN LABEL	1
	SECONDARY SEAL	1	#85	STOP/FUNCT.CORD(NOT SHOWN)	2
	STRAIN RELIEF	1	87	JUMPER WIRE	1
62	POWER CORD AS'Y, HSG.#2	1	88	GROUND LUG NUT w/ WASHER	3
	POWER CORD AS'Y, HSG.#3		89	GROUND LUG BOLT	1
	FUSE HOLDER	1	98	FUSE	1
	CONTROL PANEL SCREW	5-6	103	LEAD ASS'Y. PWR.CONNECTION	1
	GROMMET, STROKE RATE/SWITCH	2	106	KNOB KIT, STROKE LENGTH	REF
	KNOB, STROKE RATE/SWITCH	2	107	GROUND LUG KIT	REF
	KNOB SET SCREW	2	108	STROKE RATE KNOB KIT	REF
#69	PIN PLUG	2	109	SCREW, EPM MOUNTING	4

= THESE ITEMS USED ON EXTERNAL PACING, STOP & 4-20mg/STOP OPTIONS. NOTE: TERMINAL LOCATIONS ON THE CIRCUIT BOARD VARY DEPENDING ON THE CONTROL OPTION.

AC00276.001 14-E-04

SERIES MP, E+, HV AND SERIES E

PART NO.	QUANTITY	VOLTAGE	MODEL LM, LP, LE, LV (DIGITS 3, 4)
TEM NO. 40: ADAPTER S			
.9802600-188		ONLY	
TEM NO. 41: ADAPTER W		0.121	
.9802800-188		ONLY	
TEM NO. 50: EPM			
.0100100-115	1	115V	A2, A3, B2, B3, B4, K2, K3
.0100100-230	1	230V	A2, A3, B2, B3, B4, K2, K3 A2, A3, B2, B3, B4, K2, K3
.0100200-115	1	230V 115V	D3. D4. E4
.0100200-230	1	230V	D3, D4, E4
.0100300-115	1	230V 115V	F4, G4, G5, K5
.0100300-230	1	230V	F4, G4, G5, K5
.0100400-115	1	230V 115V	H4, H5, H6, H7 (EXCEPT LVH7), K7, LMH8
.0100400-230	1	230V	H4, H5, H6, H7(EXCEPT LVH7), K7, LMH8
.0100700-115	1	 115V	LVH7, H8 (EXCEPT LMH8)
_0100700-230	1	230V	LVH7, H8 (EXCEPT LMH8)
		230 V	
TEM NO. 51: HOUSING			
.0500100-080	1	-	H4, H5, H6, H7, H8, K7
.0501100-040	1	-	A2, A3, B2, B3, B4, D3, D4, F4, K2, K3
.0501100-080		-	E4, G4, G5, K5
TEM NO. 52: ELECTRON			
.0700701-125	1	115V	K2, K3
.0700702-125	1	230V	K2, K3
.0707501-150	1	115V	F4, G4, K5, G5
.0707502-150	1	230V	F4, G4, K5, G5
.0707601-200	1	115V	H4, H5, H6, H7,, K7
.0707602-200	1	230V	H4, H5, H6, H7, K7
.0709401-220	1	115V	H8
.0709402-220	1	230V	H8
TEM NO. 52: ELECTRON			· · · · ·
.0700101-125	1	115V	A2, A3, B2, B3, B4, D3, D4, E4, K2, K3
.0700102-125	1	230V	A2, A3, B2, B3, B4, D3, D4, E4, K2, K3
.0700501-150	1	115V	F4, G4, G5, K5
.0700502-150	1	230V	F4, G4, G5, K5
.0700501-200	1	115V	H4, H5, H6, H7, (EXCEPT LVH7) , K7
.0700502-200	1	230V	H4, H5, H6, H7, (EXCEPT LVH7) , K7
.0709101-220	1	115V	LVH7, H8
.0709102-220	1	230V	LVH7, H8
TEM NO. 52: ELECTRON	IC CONTROL BOA	RD - EXT/STOP	P (LP & LV ONLY)
.0700201-125	1	115V	A2, A3, B2, B3, B4, D3, D4, E4, K2, K3
.0700202-125	1	230V	A2, A3, B2, B3, B4, D3, D4, E4, K2, K3
.0700801-150	1	115V	F4, G4, G5, K5
.0700802-150	1	230V	F4, G4, G5, K5
.0700801-200	1	115V	H4, H5, H6, H7, (EXCEPT LVH7) , K7
.0700802-200	1	230V	H4, H5, H6, H7, (EXCEPT LVH7) , K7
.0709301-220	1	115V	LVH7, H8
.0709302-220	1	230V	LVH7, H8
TEM NO. 52: ELECTRON	IC CONTROL BOA	RD - 4-20mA/S	TOP (LP & LV ONLY)
0700401-125	1	115V	A2, A3, B2, B3, B4, D3, D4, E4, K2, K3
0700402-125	1	230V	A2, A3, B2, B3, B4, D3, D4, E4, K2, K3
.0700901-150	1	115V	F4, G4, G5, K5
0700902-150	1	230V	F4, G4, G5, K5
	1	115V	H4, H5, H6, H7, (EXCEPT LVH7) , K7
			, ., ., ., .,
.0700901-200	1	230V	H4, H5, H6, H7.(EXCEPT LVH7). K7
.0700901-200 .0700902-200			H4, H5, H6, H7, (EXCEPT LVH7) , K7 LVH7, H8
.0700901-200	1	230V	H4, H5, H6, H7, (EXCEPT LVH7) , K7 LVH7, H8 LVH7, H8
.0700901-200 .0700902-200 .0709201-220 .0709202-220	1 1 1	230V 115V 230v	LVH7, H8 LVH7, H8
0700901-200 0700902-200 0709201-220	1 1 1	230V 115V 230v	LVH7, H8 LVH7, H8

*** See Item #81

SERIES MP, E+, HV AND SERIES E DRIVE ASSEMBLY AND CONTROL PANEL (CONT) PARTS IDENTIFICATION

More Series E		QUANTITY	VOLTAGE	MODEL (DIGITS 3, 4)
		· ·	ARD (LE ONLY)	
SEE ITEM #81		1		
		-	-	
ITEM NO. 53: 0	CONTROL PAN	IEL - STAND	ARD (LP & HV ONI	LY)
SEE ITEM #81		1	-	
ITEM NO. 53: 0		IEL - EXT/ST	OP AND 4-20mA/S	TOP (LP & HV ONLY)
SEE ITEM #81		1	-	
ITEM NO. 53: 0		IEL - SIGNAL	LEVEL (LM ONLY)
SEE ITEM #81		1	-	
ITEM NO 53.				0
SEE ITEM #81		1	-	
ITEM NO. 54: [OUST COVER	ASSEMBLY (LM, HV, AND LP O	NLY)
L1600500-000		1	-	A2, A3, B2, B3, B4, D3, D4, E4, F4, G4, G5, K2, K3, K5
L1600400-000		1	-	H4, H5, H6, H7, H8, K7
ITEM NO. 55: F	EMALE ADJU	STMENT SH		
L2000100-040		1	-	A2, A3, B2, B3, B4, D3, D4, F4, K2, K3
L2000100-080		1	-	E4, G4, G5, H4, H5, H6, H7, H8, K5, K7
ITEM NO. 56: 1	MALE ADJUST	MENT SHAF	Г	
L2000300-PBT		1	-	ALL MODELS
ITEM NO. 58: 0	D-RING EPM/H	OUSING		
L1500400-NTR		1	-	A2, A3, B2, B3, B4, D3, D4, E4, F4, G4, G5, K2, K3, K5
L1500500-NTR		1	-	H4, H5, H6, H7, H8, K7
ITEM NO. 59: 0	CONTROL PAN	IEL O-RING		
L1500300-NTR		1	-	A2, A3, B2, B3, B4, D3, D4, E4, F4, G4, G5, K2, K3, K5
L1500500-NTR		1	-	H4, H5, H6, H7, H8, K7
ITEM NO. 60: 3	SECONDARY S	EAL		
L1500700-NTR		1	-	ALL MODELS
ITEM NO. 62: F	POWER CORD			
L9701200-000		1	115V	H4, H5, H6, H7, H8, K7
L9701300-000		1	230V	H4, H5, H6, H7, H8, K7
L9700301-000		1	115V	K2, B2, A2, D3, B3, A3, K3, F4, D4, B4, G4, E4, K5,
1 0700 404 000			20201/	
L9700401-000		1	230V	K2, B2, A2, D3, B3, A3, K3, F4, D4, B4, G4, E4, K5,
	OVERLOAD DE		JIT BREAKER) OR	
L9700700-250		1	115V/230V	
L9706901-000			115V/230V	ALL MODELS WITH FUSE HOLDER
	SONTROL PAN		,	
L9800200-188 L9800300-188		7	-	ALL LM, HV, AND LP MODELS ALL LE MODELS
	GROMMET STR	<u> </u>		
TILWINO. 05. 0				ALL MODELS

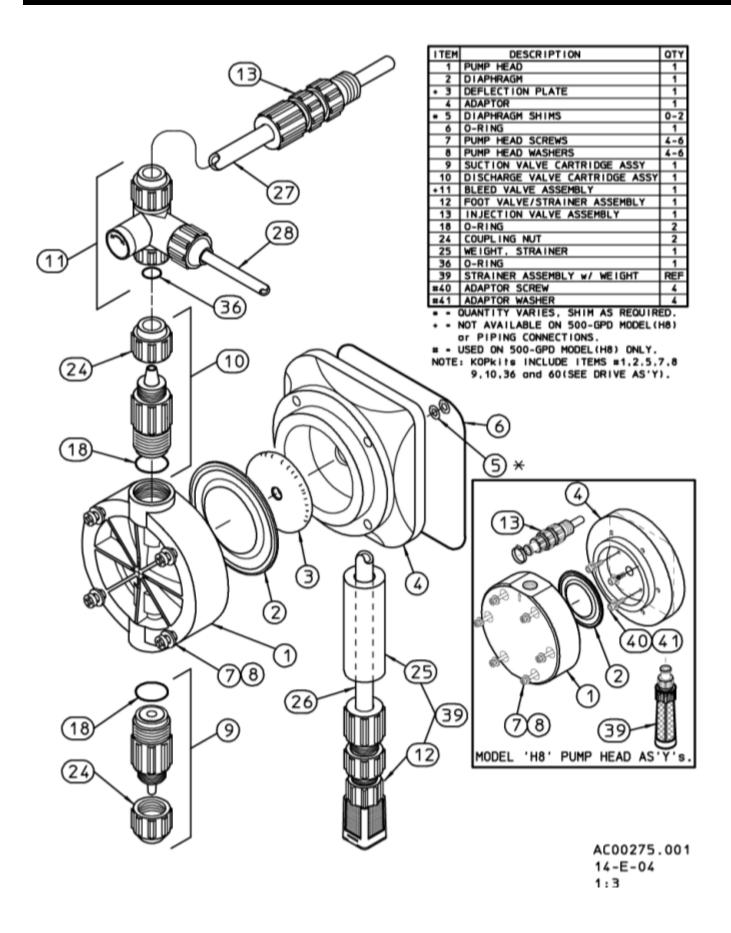
SERIES MP, E+, HV AND SERIES E DRIVE ASSEMBLY AND CONTROL PANEL (CONT) PARTS IDENTIFICATION

ART NO.		QUANTITY	VOLTAGE	MODEL (DIGITS 3, 4)
EM NO. 69:	PIN PLUG - E		0mA/STOP (LP, L	· · · ·
00900-000		2-3	-	ALL MODELS
EM NO. 74:	EPM MOUNT	ING KIT (Kit incl	udes 4 screws, 4	washers, and 4 nuts)
808000-000			-	A2, A3, B2, B3, B4, K2, K3
08000-000		1	-	D3, D4, E4, H4, H5, H6, H7, H8, K7
808000-000		1	-	F4, G4, G5, K5
EM NO. 76:	GROMMET S	TROKE LENGT	Η	
500900-NTR		1	-	ALL MODELS
	SCREW, CIR	CUIT BOARD M	OUNTING (LM OI	
805300-STL	,	5		ALL MODELS
	CONTROL P		Y - STANDARD (DUAL FUNCTION) (LE ONLY)
024700-115	CONTROLIT		115V	K3
6024700-115 6024700-230		1	230V	K3
6024700-230 6024800-115		1	115V	F4, G4, G5
024800-230		1	230V	F4, G4, G5
025000-250		1	115V	H4, H5, H6, H7,
025000-230		1	230V	H4, H5, H6, H7,
5023600-230 5024600-115		1	115V	K2
5024600-230		1	230V	K2
5024900-115		1	115V	K5
5024900-230		1	230V	K5
5025100-115		1	115V	K7
5025100-230		1	230V	K7
6028500-115		1	115V	H8
028500-230		1	230V	H8
EM NO. 81:	CONTROL P	ANEL ASSEMBL	Y - STANDARD (DUAL FUNCTION) (LP & LV ON
000801-115		1	115V	A2, A3, B2, B3, B4, D3, D4, E4, K3
000801-230		1	230V	A2, A3, B2, B3, B4, D3, D4, E4, K3
5000301-115		1	115V	F4, G4, G5
000301-230		1	230V	F4, G4, G5
5001301-115		1	115V	H4, H5, H6, H7, (EXCEPT LVH7)
5001301-230		1	230V	H4, H5, H6, H7,(EXCEPT LVH7)
5028201-115		1	115V	LVH7, H8
5028201-230		1	230V	LVH7, H8
5003011-115		1	115V	К2
5003011-230		1	230V	К2
5003012-115		1	115V	K5
5003012-230		1	230V	К5
5003701-115		1	115V	К7
5003701-230		1	230V	K7
EM NO. 81:	CONTROL PA	ANEL ASSEMBL	Y - EXTERNAL/S	TOP (LP & LV ONLY)
000901-115		1	115V	A2, A3, B2, B3, B4, D3, D4, E4, K3
5000901-230		1	230V	A2, A3, B2, B3, B4, D2, D4, E4, K2
5000401-115		1	115V	F4, G4, G5
5000401-230		1	230V	F4, G4, G5
5001401-115		1	115V	H4, H5, H6, H7,(EXCEPT LVH7)
5001401-230		1	230V	H4, H5, H6, H7, (EXCEPT I //H7)
5028301-115		1	115V	LVH7, H8
028301-230		1	230V	LVH7, H8
003013-115		1	115V	K2
003013-230		1	230V	K2
003014-115		1	115V	K5
003014-230		1	230V	K5
5003801-115		1 1	115V	K7

SERIES MP, E+, HV AND SERIES E DRIVE ASSEMBLY AND CONTROL PANEL (CONT) PARTS IDENTIFICATION

PART NO.	QUANTITY	VOLTAGE	MODEL (DIGITS 3, 4)
TEM NO. 81:	CONTROL PANEL ASSEMB	LY - 4-20mA/STO	
5001001-115	1	115V	A2, A3, B2, B3, B4, D3, D4, E4, K3
5001001-230	1	230V	A2, A3, B2, B3, B4, D3, D4, E4, K3
5000501-115	1	115V	F4, G4, G5
.5000501-230	1	230V	F4, G4, G5
5001501-115	1	115V	H4, H5, H6, H7, (EXCEPT LVH7)
5001501-230	1	230V	H4, H5, H6, H7, (EXCEPT LVH7)
5028401-115	1	115V	LVH7, H8
5028401-230	1	230V	LVH7, H8
5003015-115	1	115V	K2
5003015-230	1	230V	K2
5003016-115	1	115V	K5
5003016-230	1	230V	K5
5003903-115	1	115V	K7
5003903-230	1	230V	К7
EM NO. 81:	CONTROL PANEL ASSEMB		
5007301-115		115V	A2, A3, B2, B3, B4, D3, D4, E4, K3
5007301-230	1	230V	A2, A3, B2, B3, B4, D3, D4, E4, K3
5007501-115	1	115V	K2
5007501-230	1	230V	K2
5007101-115	1	115V	F4, G4, G5
5007101-230	1	230V	F4, G4, G5
5007701-115	1	115V	K5
5007701-230	1	230V	K5
5006901-115	1	115V	H4, H5, H6, H7, H8
5006901-230	1	230V	H4, H5, H6, H7, H8
5007901-115	1	115V	K7
5007901-230	1	230V	K7
	CONTROL PANEL ASSEMB		
5007401-115		115V	A2, A3, B2, B3, B4, D3, D4, E4, K3
5007401-115	1	230V	A2, A3, B2, B3, B4, D3, D4, E4, K3
.5007401-230	1	230V 115V	K2
5007601-230	1	230V	K2
5007201-115	1	115V	F4, G4, G5
5007201-230	1	230V	F4, G4, G5
5007801-115	1	115V	K5
5007801-230	1	230V	K5
5007001-115	1	115V	H4, H5, H6, H7, H8
5007001-230	1	230V	H4, H5, H6, H7, H8
5008001-115	1	115V	K7
5008001-230	1	230V	K7
	STOP/FUNC. CORDS		
9700200-000	2-3	<u>.</u>	ALL MODELS
	BREAKER COVER		
9700800-000	1		
		-	ALL MODELS WITH CIRCUIT BREAKER
	: STROKE LENGTH KNOB		
3900900-000		-	ALL MODELS
	: GROUND LUG KIT (CONT	AINS 1 BOLT AND	,
3901000-000	1	-	ALL MODELS
TEM NO. 108	: KNOB, STROKE RATE/SW	ITCH WITH SET S	CREW
			ALL MODELS

SERIES A+, C, C+, E AND E-DC WETTEND COMPONENT ASSEMBLIES PARTS IDENTIFICATION



SERIES A+, C, C+, E AND E-DC WETTEND COMPONENT ASSEMBLIES PARTS IDENTIFICATION

- * Product Class: Series A-Plus = LB, Series C = LC, Series C-Plus = LD, Series E = LE Series E-DC = LS
- * Digits 3 & 4 are provided in charts for proper model Identification.
- * Complete model information is published in the price schedule.
- * When X appears under product class it signifies part is not used or is not available.

PART NO.	QUANTITY	LC, LD MODELS	LB, LE, LS MODELS
		(DIGIT 3, 4)	(DIGIT 3, 4)
ITEM NO. 1: PUMP HEA	AD (GFPPL)		
L0200900-FPP	1	02 (STANDARD)	02, 12 (STANDARD)
L0200300-FPP	1	03, (STANDARD)	03, C3, 13, 33 (STANDARD)
L0200400-FPP	1	04, 54	04, 14, 34, 44, 64, C4
L0201000-FPP	1	03, ("J" HEAD OPTION)	03, C3, 13, 33 ("J" HEAD OPTION)
ITEM NO. 1: PUMP HEA	AD (PVC)		
L0200900-PVC	1	02 (STD & "J" HEAD OPTION)	02 (STD & "J" HEAD OPTION)
L0200300-PVC	1	03, (STANDARD)	03, C3, 13 (STANDARD)
L0200400-PVC	1	04, 54	04, 14, 34, 44, 64, C4
L0201000-PVC	1	03, ("J" HEAD OPTION)	03, C3, 13 ("J" HEAD OPTION)
ITEM NO. 1: PUMP HEA	AD (SAN)		
L0200400-SAN	1	04, 54	04, 14, 44, 64, C4
ITEM NO. 1: PUMP HEA	AD (PVDF)		
L0200900-PVD	1	02 (STANDARD)	02, 12 (STANDARD)
L0200300-PVD	1	03, (STANDARD)	03, C3, 13, 33 (STANDARD)
L0200400-PVD	1	04, 54	04, 14, 34, 44, 64, C4
L0201000-PVD	1	03, ("J" HEAD OPTION)	03, C3, 13, 33 ("J" HEAD)
ITEM NO. 1: PUMP HEA	AD (S.S. 316)		
L0200200-316	1	02	02, 12
L0200300-316	1	03,	03, C3, 13, 33
L0200400-316	1	04, 54	04, 14, 34, 44, 64, C4
ITEM NO. 2: DIAPHRAG	M		
L0300900-THY	1	02	02, 12
L0301000-THY	1	03,	03, C3, 13, 33
L0301100-THY	1	04, 54	04, 14, 34, 44, 64, C4
ITEM NO. 3: DEFLECTI	ON PLATE		
L2100200-FPP	1	02	02, 12
L2100300-FPP	1	03,	03, C3, 13, 33
L2100400-FPP	1	04, 54	04, 14, 34, 44, 64, C4
ITEM NO. 4: ADAPTOR			
L0401100-FPP	1	02	02, 12
L0401200-FPP	1	03,	03, C3, 13
L0401300-FPP	1	04, 54	04, 14, 64, C4
L0400300-FPP	1	Х	33
L0400400-FPP	1	Х	34, 44
ITEM NO. 5: DIAPHRAG	SM SHIMS (KIT)		
L3900100-000	0-2	ALL MODELS	ALL MODELS
ITEM NO. 6: EPM/ADAP	TER O-RING		
L1502000-EPB	1	ALL MODELS	02, 03, C3, 04, 12, 13, 14, 64, C4
L1500400-NTR	1	х	33, 34, 44

SERIES A+, C, C +, E AND E-DC WETTEND COMPONENT ASSEMBLIES

PART NO.	QUANTITY	LC, LD MODELS (DIGIT 3, 4)	LB, LE, LS MODELS (DIGIT 3, 4)		
ITEM NO. 7 & 8: PUMP HEAD SCREWS AND WASHERS KIT (CONTAINS 4 BOLTS AND 4 WASHERS)					
L3900200-000	4	ALL MODELS	ALL MODELS		
L3900500-000 (316 HEAD)	4	ALL MODELS	ALL MODELS		
ITEM NO. 9: SUCTION VALVE ASSEMBLY					

Refer to the liquid end parts sheets that begin on page 23 for the wet end code of your pump or the price schedule

ITEM NO. 10: DISCHARGE VALVE ASSEMBLY

Refer to the liquid end parts sheets that begin on page 23 for the wet end code of your pump or the price schedule

ITEM NO. 11: BLEED VALVE ASSEMBLY

Refer to the liquid end parts sheets that begin on page 23 for the wet end code of your pump or the price schedule

ITEM NO. 12: FOOT VALVE/STRAINER ASSEMBLY

Refer to the liquid end parts sheets that begin on page 23 for the wet end code of your pump or the price schedule

ITEM NO. 13: INJECTION/BACK PRESSURE VALVE

Refer to the liquid end parts sheets that begin on page 23 for the wet end code of your pump or the price schedule

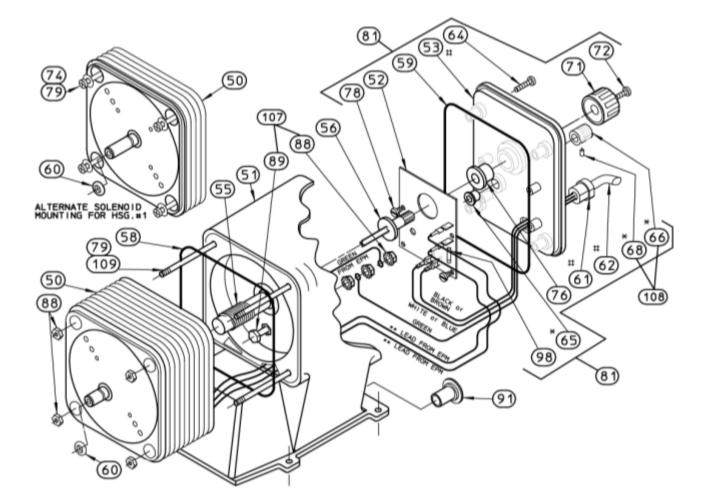
ITEM NO. 18: SUCTION/DISCHARGE O-RING					
L1501300-HYP	1 EACH	ALL MODELS	ALL MODELS		
L1501300-TFE	1 EACH	ALL MODELS	ALL MODELS		
L1501300-VTN	1 EACH	ALL MODELS	ALL MODELS		
ITEM NO. 24: COUPLING NUT					

Refer to the liquid end parts sheets that begin on page 23 for the wet end code of your pump or the price schedule

ITEM NO. 25: CERAMIC TUBE WEIGHT(INCLUDED WITH 39)					
L9906700-000	906700-000 1 SEE WET END PARTS SHEETS BEGINNING ON PAGE 23				
ITEM NO. 36: BLEED VALVE O-RING					
L1501200-TFE 1 ALL MODELS ALL MODELS					
ITEM NO. 39: FOOT VALVE/STRAINER ASSEMBLY WITH WEIGHT					

Refer to the liquid end parts sheets that begin on page 23 for the wet end code of your pump or the price schedule

SERIES A+, C, C+, E AND E-DC DRIVE ASSEMBLY AND CONTROL PANEL PARTS IDENTIFICATION



ITEM	PART NAME	QTY	ITEM	PART NAME	OTY
50	ELECTRONIC POWER MODULE	1	72	SCREW, KNOB MOUNTING	1
51	HOUSING	1	74	SCREW. EPM MOUNTING(HSG.#1)	4
52	ELECTRONIC CONTROL BOARD	1	76	GROMMET, STROKE LENGTH	1
53#	CONTROL PANEL	1	77#	PANEL LABEL(NOT SHOWN)	1
55	FEMALE ADJUSTMENT SHAFT	1	78	SCREW, ELECTRONIC CONTROL BOARD	2
56	MALE ADJUSTMENT SHAFT	1	79	EPM MOUNTING WASHER	4
57	EPM RETAINING PLATE	1	81	CONTROL PANEL ASSEMBLY	REF
58	EPM/HOUSING O-RING	1	88+	GROUND LUG NUT w/ WASHER	3
59	CONTROL PANEL 0-RING	1	89+	GROUND LUG BOLT	1
60	SECONDARY SEAL	1	91	PLUG, WIRE ENTRY(#3 HSG. ONLY)	1
61#	STRAIN RELIEF	1	93	CONTROL PANEL SUB-ASSEMBLY	REF
62#	POWER CORD	1	98	FUSE	1
64	CONTROL PANEL SCREW	4-5	107	GROUND LUG KIT	REF
65*	GROMMET, STROKE RATE/SWITCH	1	108	STROKE RATE KNOB KIT	REF
68*	KNOB.SET SCREW	1	109	SCREW, EPM MOUNTING(HSG.#2/3)	4
71	KNOB, STROKE LENGTH	1			
	- COMPONENTS OF ITEM #93				

COMPONENTS OF ITEM #93. THESE ITEMS NOT USED ON 'LC' MODEL PUMPS.

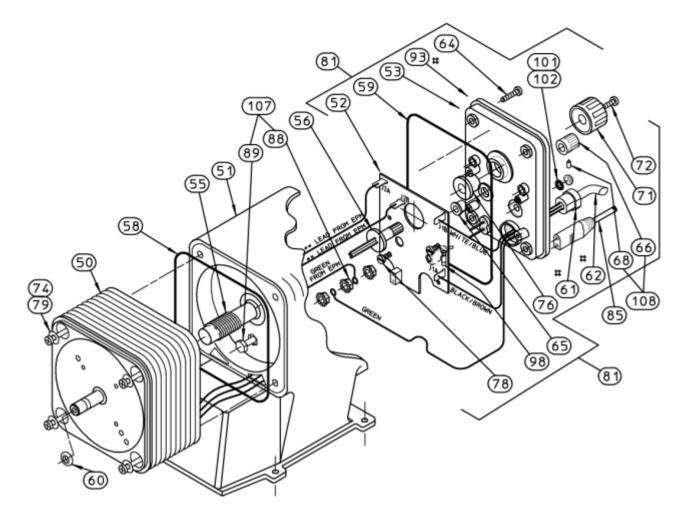
** = 115 VOLT EPM UNITS HAVE GREY LEADS,
 ** = 230 VOLT EPM UNITS HAVE RED LEADS,

- 12 VDC EPM UNITS HAVE WHITE LEADS. **

+ - THESE ITEMS ARE NOT USED ON 12vDC POWERED UNITS.

AC00277.001 14-J-05

SERIES A+, C, C +, (EXTERNAL PACE) DRIVE ASSEMBLY AND CONTROL PANEL PARTS IDENTIFICATION



ITEM	DESCRIPTION	QTY	ITEM	DESCRIPTION	QTY
50	ELEC. POWER MODULE(EPM)	1	72	SCREW, KNOB MOUNTING	1
51	HOUSING	1	74	SCREW, EPM MOUNTING	4
52	ELECTRONIC CONTROL BOARD	1	76	GROMMET, STROKE LENGTH	1
53#	CONTROL PANEL	1	77#	LABEL, PANEL(NOT SHOWN)	1
55	SHAFT, FEMALE ADJUSTMENT	1	78	SCREW, ELEC. CTRL. BOARD	2
56	SHAFT, MALE ADJUSTMENT	1	79	WASHER, EPM MOUNTING	4
58	0-RING, EPM/HOUSING	1	81	CONTROL PANEL ASSEMBLY	1
59	0-RING, CONTROL PANEL	1	88	GROUND LUG NUT w/ WASHER	3
60	SECONDARY SEAL	1	89	GROUND LUG BOLT	1
61#	STRAIN RELIEF	1	93	CONTROL PANEL SUB-ASSEMBLY	1
62#	POWER CORD	1	98	FUSE	1
64	SCREW, CONTROL PANEL	4	101	WASHER, INT. LOCK TOGGLE	1
65	GROMMET, STROKE RATE/SWITCH	1	102	NUT, PANEL TOGGLE	1
66	KNOB, STROKE RATE	1	107	GROUND LUG KIT	REF
68	KNOB MOUNTING SCREW	1	108	STROKE RATE KNOB KIT	REF
71	KNOB, STROKE LENGTH	1			

= COMPONENTS OF ITEM #93.

** = 115 VOLT EPM UNITS HAVE GREY LEADS,

230 VOLT EPM UNITS HAVE RED LEADS.

SERIES A+, C, C+, E AND E-DC DRIVE ASSEMBLY AND CONTROL PANEL PARTS IDENTIFICATION

PART NO.	QUANTITY	LC, LD MODELS (DIGIT 3, 4)	LB, LE, LS MODELS (DIGIT 3, 4)			
ITEM NO. 50: EPM						
L0100200-115	1	115V	Х	LE 33, 34, 44		
L0100200-230	1	230V	Х	LE 33, 34, 44		
L0100500-115	1	115V	54 (LC ONLY)	64, C4,		
L0100500-230	1	230V	54 (LC ONLY)	64, C4,		
L0100600-115	1	115V	Х	LE 02, 03, 12, 13, 14		
L0100600-230	1	230V	Х	LE 02, 03, 12, 13, 14		
L0100500-115	1	115V	02, 03, 04	LB 02, 03,C3, 04		
L0100500-230	1	230V	02, 03, 04	LB 02, 03,C3, 04		
L0100500-115	1	115V	54 (LD ONLY)	X		
L0100500-230	1	230V	54 (LD ONLY)	X		
L0100200-012	1	12 VDC	X	LS 44		
L0100600-012		12 VDC	X	LS 02, 13, 14		
ITEM NO. 51: HOUSIN						
L0500300-040	1	-	02,03,04	02, 03,C3, 04, 12, 13, 14		
L0500300-080	1	-	54	64, C4		
L0501100-040	1	-	X	33, 34		
L0501100-080				44		
ITEM NO. 52: ELECTR	KONIC CONTROL BU	DARD (DUAL FUN				
L9906201-000	1 115V AL		ALL LD MODELS	ALL LB MODELS LE02,03,12,13,14,34,33,44		
L9906202-000	1	230V	ALL LD MODELS	ALL LB MODELS LE 02,03,12,13,14,34,33,44		
L9906500-000	1	115V	ALL LC MODELS	X		
L9906600-000	1	230V	ALL LC MODELS	Х		
L0701900-150	1	12 VDC	Х	ALL LS MODELS		
ITEM NO. 52: ELECTR	RONIC CONTROL BO	DARD (EXTERNA	L PACED MODELS)			
***See Item #81						
ITEM NO. 53: CONTR	OL PANEL					
L0601000-000	1	-	ALL MODELS	02, 03, C3, 04, 12, 13, 14, 64, C4		
L0601100-000	1	-	X	33, 34, 44		
ITEM NO. 55: FEMALE	E ADJUSTMENT SHA	\FT				
L2000200-040	1	-	02,03,04	02, 03,C3, 04, 12, 13, 14		
L2000200-080	1	-	54	64, C4		
L2000100-040	1	-	Х	33, 34		
L2000100-080	1	-	X	44		
ITEM NO. 56: MALE A	DJUSTMENT SHAFT	-				
L2000400-PBT	1	-	ALL MODELS	02, 03,C3,04, 12, 13, 14, 64, C4		
L2000300-PBT	1	-	X	33, 34, 44		
ITEM NO. 58: O-RING	, EMP/HOUSING					
L1502000-EPB	1	-	ALL MODELS	02, 03, C3,04, 12, 13, 14, 64, C4		
L1500400-NTR	1	-	Х	33, 34, 44		
ITEM NO. 59: CONTR	OL PANEL O-RING					
L1500100-EPB	1	-	ALL MODELS	02, 03,C3, 04, 12, 13, 14, 64, C4		
				33, 34, 44		

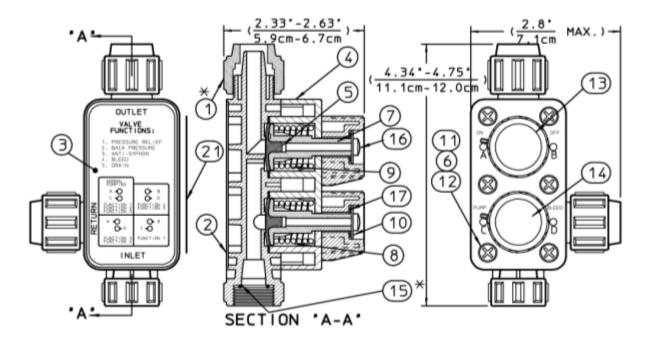
SERIES A+, C, C+, E AND E-DC DRIVE ASSEMBLY AND CONTROL PANEL PARTS IDENTIFICATION

			LC, LD MODELS	LB, LE, LS MODELS
PART NO.	QUANTITY	VOLTAGE	(DIGIT 3, 4)	(DIGIT 3, 4)
ITEM NO. 60: SECONDARY	'SEAL		•	
L1500700-NTR	1	-	ALL MODELS	ALL MODELS
ITEM NO. 61: STRAIN RELI	EF			1
L9900700-000	1	-	ALL MODELS	ALL LB, LS MODELS LE02,03,12,13,14,34,33,44
ITEM NO. 62: POWER COR	RD			
L9700300-000	1	115V	ALL MODELS	ALL LB, MODELS LE02,03,12,13,14,34,33,44
L9700400-000	1	230V	ALL MODELS	ALL LB, MODELS LE02,03,12,13,14,34,33,44
L9703500-000	1	12 VDC	ALL MODELS	ALL LS MODELS
ITEM NO. 63: OVERLOAD I	DEVICE (STAN	DARD MANUAL)		
L9711200-000	1	115V/230V	ALL MODELS	ALL LB, MODELS LE02,03,12,13,14,34,33,44
L9704700-000	1	12 VDC	Х	ALL LS MODELS
ITEM NO. 63: OVERLOAD I	DEVICE (EXTE		/	-
L9707300-000		115V/230V	ALL MODELS	ALL MODELS
ITEM NO. 64: CONTROL PA	ANEL SCREW	(KII)		
L3900700-000	4	-	ALL MODELS	ALL LB LS MODELS LE02,03,12,13,14,34,33,44
ITEM NO. 65: GROMMET, S	TROKE RATE	SWITCH		
L1500800-NTR	1	-	ALL LD MODELS	ALL MODELS
ITEM NO. 71: STROKE LEN	IGTH KNOB		- 1	
L1900300-FPP	1	-	ALL MODELS	ALL MODELS
ITEM NO. 72: MOUNTING S	CREW STROP	ke length knob		1
L9800200-188		-	ALL MODELS	ALL MODELS
ITEM NO. 74: EPM MOUNT	ING SCREWS			
L9800300-STL	4	-	ALL MODELS	02, 03, C3,04, 12, 13, 14, 64, C4
L9808000-000 (screw Kit)	1	-	X	33, 34, 44
ITEM NO. 76: GROMMET S	TROKE LENGT	Γ H		
L1500900-NTR			ALL MODELS	ALL MODELS
ITEM NO. 78: ELECTRONIC	CONTROL BU	JARD SCREW KI		ALL LB LS MODELS
L9907600-000	1	-	ALL MODELS	LE02,03,12,13,14,34,33,44
ITEM NO. 79: EPM MOUNT	ING WASHER			
L9801900-STL	4	-	ALL MODELS	02, 03,C3, 04, 12, 13, 14, 64,C4
L9800700-STL	4	-	X	33, 34, 44
ITEM NO. 81: CONTROL PA	ANEL ASSEMB	LY (DUAL FUNCT	ION)	
L5000100-012	1	12 VDC	Х	LS 02, 13, 14
L5000100-115	1	115V	<u>X</u>	02, 03, 04, 12, 13, 14
L5000100-230	1	230V	X	02, 03,04, 12, 13, 14
L5000101-115 L5005300-230	1	115V 230V	LD 02, 03, 04 LD 02, 03, 04	X
L5000200-012	1	12 VDC	X	44 (LS ONLY)
L5000200-115	1	115V	X	33, 34, 44
L5000200-230	1	230V	Х	33, 34, 44
L5004100-115	1	115V	54 (LD ONLY)	X
L5004100-230	1	230V	54 (LD ONLY)	X
L5004800-115 L5004900-230	1	115V 230V	X X	64 64
L5005200-115	1	230V 115V	X	LB 02, 03, C3,04,C4
L5005300-230	1	230V	X	LB 02, 03,C3, 04,C4

SERIES A+, C, C+, E AND E-DC DRIVE ASSEMBLY AND CONTROL PANEL

PART NO.	QUANTITY	VOLTAGE	LC, LD MODELS (DIGIT 3, 4)	LB, LE, LS MODELS (DIGIT 3, 4)					
ITEM NO. 81: CONTROL PAR	NEL ASSEME	SLY (SINGLE FUNCT	ION) FIXED FREQ.						
L5002900-115	1	115V	02, 03, 04	Х					
L5002900-230	1	230V	02, 03, 04	Х					
L5003000-115	1	115V	54	х					
L5003000-230	1	230V	54	X					
ITEM NO. 81: CONTROL PANEL ASSEMBLY (EXTERNAL PACED MODELS)									
L5013000-115	1	115V	LC 02, 03, 04	Х					
L5013000-230	1	230V	LC 02, 03,04	Х					
L5011000-115	1	115V	54 (LC ONLY)	Х					
L5011000-230	1	230V	54 (LC ONLY)	Х					
L5009300-115	1	115V	Х	LB 02, 03,C3, 04,C4					
L5009300-230	1	230V	Х	LB 02, 03,C3,04,C4					
L5010900-115	1	115V	Х	64 (LB ONLY)					
L5010900-230	1	230V	Х	64 (LB ONLY)					
ITEM NO. 85: SIGNAL CORD	(EXTERNAL	PACED MODELS)							
L9700200-000	1	-	ALL MODELS	ALL MODELS					
ITEM NO. 101: LOCKWASHE	R (EXTERN	AL PACED MODELS)						
L9708700-000	1	-	ALL MODELS	ALL MODELS					
ITEM NO. 102: PANEL NUT (EXTERNAL F	PACED MODELS)							
L9708600-000	1	-	ALL MODELS	ALL MODELS					
ITEM NO. 107: GROUND LUC	G KIT (CONT	AINS 1 BOLT AND 3	NUTS)						
L3901000-000	1	-	ALL MODELS	ALL MODELS					
ITEM NO. 108: KNOB, STRO	KE RATE/SW	ITCH WITH SET SC	REW						
L1900800-000	2	-	ALL LD MODELS	ALL MODELS					

FIVE FUNCTION VALVE PARTS IDENTIFICATION



PART NO.	QTY	SIZE	FIVE FUNCTION VALVES					
ITEM NO. 1: CO	UPLII	NG NUT						
L1100300-FPP	2	.38" O.D.	FPP w/ .38"OD CONNECT.					
L1100300-PVD	2	.38" O.D.	PVD w/ .38"OD CONNECT.					
L1100400-FPP	2	.50" O.D.	FPP w/ .5"OD CONNECT.					
L1100400-PVD	2	.50" O.D.	PVD w/ .5"OD CONNECT.					
ITEM NO. 2: BO	DY, V	ALVE						
L1103900-FPP	1	.25" -NPT	FPP w/ .25"NPT CONNECT.					
L1103900-PVD	1	.25" -NPT	PVD w/ .25"NPT CONNECT.					
L1104000-FPP	1	.38" O.D. TUBE	FPP w/ .38"OD CONNECT.					
L1104000-PVD	1	.38" O.D. TUBE	PVD w/ .38"OD CONNECT.					
L1104100-FPP	1	.50" O.D. TUBE	FPP w/ .5"OD CONNECT.					
L1104100-PVD	1	.50 O.D. TUBE	PVD w/ .5"OD CONNECT.					
ITEM NO. 3: LAE	BEL, F	FIVE FUNCTIO	Ν					
L1704500-000	1	-	ALL					
ITEM NO. 4: BO	DY B	LOCK						
L1104200-FPP	1	-	ALL					
ITEM NO. 5: DIA	PHR/	AGM & SHAFT	ASSEMBLY					
L0301900-000	2	-	ALL					
ITEM NO. 6: FLA	AT WA	SHER						
L9805000-000	6	-	ALL					
ITEM NO. 7: KNOB, ADJUSTMENT								
L1900600-FPP	2	-	ALL					
ITEM NO. 8: SPE	RING	P.R.V.						
L1104500-000	1	100 PSI	ALL 100 PSI MODEL					
L1104600-000	1	150 PSI	ALL 150 PSI MODEL					
L1104700-000	1	250 PSI	ALL 250 PSI MODEL					

PART NO.	QTY	SIZE	FIVE FUNCTION VALVES					
ITEM NO. 9: SPF	RING							
L1104400-000	1	-	ALL					
ITEM NO. 10: FL	AT W	ASHER						
L9804600-188	2	-	ALL					
ITEM NO. 11: SCREW, FILLISTER								
L9804700-188	6	#10 - 32 x 1.5" lg.	ALL					
ITEM NO. 12: HE	EX NU	JT						
U0812299	6	#10 - 32 x .125" thk.	ALL					
L9805100-000	6	washer (not shown)	ALL					
ITEM NO. 13: LA	BEL,	KNOB						
L1704600-000	1	-	ALL					
ITEM NO. 14: LA	BEL,	KNOB						
L1701601-000	1	100 PSI (BLUE)	ALL 100 PSI MODEL					
L1701602-000	1	150 PSI (GREEN)	ALL 150 PSI MODEL					
L1701603-000	1	250 PSI (RED)	ALL 250 PSI MODEL					
ITEM NO. 15: GA	SKE	T, O-RING, TFE						
L1501200-TFE	1	-	ALL w/ TUBING CONNECT.					
ITEM NO. 16: SC	REW	/, SELF-TAP						
L9800200-188	2	.75" lg.	ALL					
ITEM NO. 17: SP	RING	G, CURVED WASHER	R					
L9904400-188	2	-	ALL					
ITEM NO. 18: FL	AT W	ASHER						
J42020	12	-	ALL					

FIVE FUNCTION DEGAS VALVE PARTS IDENTIFICATION

	9 ************************************			9 15 14 0 A B 3 9 15 14 9
		8 10 30 21 5ECTION "A-A" 10 4 24 5ECTION "A-A"		2.33"-2.63"
ITEM	PART #	DESCRIPTION	QTY	-
1	L1110200-PVD	SHAFT AS'Y, VALVE SCREW, 5-FUNCT/DEGAS	1	
2	L1110000-PVD	ADAPTER(PVDF), CONVERSION VLV 5-FUNCT/DEGAS	1	
3	L1701305-000	LABEL, DECAL BLEED SCREW	1	
4	L1501100-HYP	O-RING(HYP), #2-010	1	
	L1501100-VTN	O-RING(VTN), #2-010	-	
5	W078200-HYP	O-RING(HYP), #2-018	2	B 13 B 6
5	W078200-VTN	O-RING(VTN), #2-018	2	+ + 7
6	L1109900-PVD	BLOCK(PVDF), MODIFIED VLV 5-FUNCT/DEGAS	1	a <i>Keesee</i> a 18
7	L1503300-HYP	GASKET(HYP), FLAT	1	
'	L1503300-VTN	GASKET(VTN), FLAT	1	
8	L1713700-000	LABEL, BLEED/PUMP DECAL 5-FUNCT/DEGAS	1	
9	L1100300-PVD	NUT(PVDF), COUPLING .38inTUBE	2	
9	L1100400-PVD	NUT(PVDF), COUPLING .50inTUBE	2	
	L1104000-PVD	BODY(PVDF), VALVE .38inTUBE 5-FUNCTION		
10	L1104100-PVD	BODY(PVDF), VALVE .50inTUBE 5-FUNCTION	1	nto nto
	L1103900-PVD	BODY(PVDF), VALVE .25 NPT 5-FUNCTION		(12) (22)
11	L9804700-188	SCREW(SST), #10-32 x1.5inlg. PHP	6	
12	L9809700-188	NUT(SST), #10-32 x .25 thk. HEX	6	1
13	L9805001-000	WASHER(SST), #10-FLAT	6	1
14	L1701600-000	LABEL(BLK), STROKE LENGTH KNOB DECAL	1	1
15	L1900600-FPP	KNOB(FPP-BLK), ADJUSTMENT 5-FUNCT/DEGAS	1	1
16	L0301900-000	DIAPHRAGM AS'Y, 5-FUNCT/DEGAS VALVE	1	1
17	L1104600-000	SPRING, VALVE 150-PSI 5-FUCNTION	1	1
18	L9904400-188	SPRING(SST), CURVED WASHER	1	1
19	L9804600-188	WASHER(SST), FLAT .19 x .56 5-FUNCTION	1	1
20	06-008-26	SCREW(SST), #8 x 1.0inlg. TYPE-1	1	1
21	L1501200-VTN	GASKET(VTN), 2-013	1	1
22	L1713500-000	LABEL, INSTRUCTION DECAL 5-FUNCT/DEGAS	1	1
23	L9902100-188	PIN(SST), ROLL \U+2205.06x.63inlg.	2	1
24	L1110000-PVD	ADAPTER, CONVERSION VALVE 5-FUNCT/DEGAS	1	1
25	J00003	LUBE, SILICONE	A/R	1
26	L9407500-000	MANUAL, 5-FUNCTION/DEGAS	1	1
27	L1715xxx-00D	LABEL, DECAL 5-FUNCTION/DEGAS	1	1
28	L1504100-000	O-RING, .989 X 1.121 X .066 VITON	2	1
30	J27903	GSK(TFE)05X.455X.69	1	1
50	22,505	son in chrodia addiad		-1

NOTES:

1. WHEN INSTALLING O-RINGS(IT.#20 & #21), LUBE WITH LUBE, SILICONE (IT.#26) TO PREVENT O-RING DAMAGE.

2. INSTALL CONVERSION VALVE ADAPTER(IT.#25) WITH SMALL BYPASS HOLE IN A VERTICAL POSITION TOWARDS TOP ADJ. KNOB(IT.#7).

LIQUID END PARTS DIRECTORY

The following pages can be used to identify the most commonly requested replacement parts for most PULSAtron pump models. If your pumps liquid end code is not listed refer to the price schedule. Use the model number from your pump to identify the parts sheet that applies to your pump:

EXAMPLE PUMP MODEL:



The liquid end code for this pump would be:

uid F	nd Code
54	
54 54	
	VHC9
C1	v1105
22	
3	
4	
Ĵ	
3	
, 1	
2 3	
3 4	
B	
1	
2	
3	
4	
5	
3 J	
5	
;	
2	
}	
Ļ	
-	
ļ	
•	
1	
2	
3	
,3 ;4	
,4 ;A	
ж В	
J	

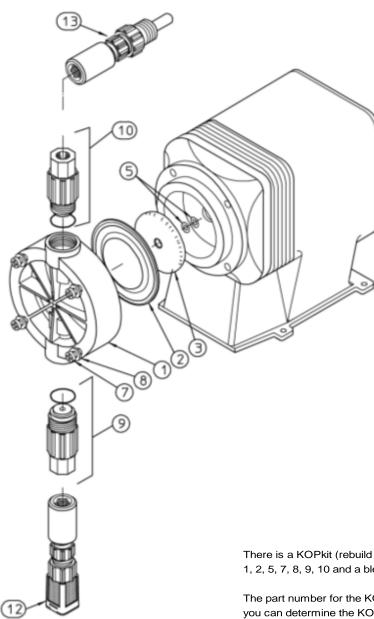
ATS2 WET END PARTS The following part numbers are the pump models with liquid end code ATS2 in the model EXAMPLE: LB64SA-ATS2-XXX

Use the fourth digit in the model number from your pump to identify the part numbers below

EXAMPLE MODEL:

Position	1	2	3	4	5	6	-	7	8	9	10	-	11	12	13
Model:	L	В	6	4	S	А	-	А	Т	S	2	-	Х	Х	Х

For example the pump head (ITEM #1) for this pump would be: Part Number: L0200400-316



PART NUMBER	QTY	DIGIT IN POSITION NUMBER FOUR OF THE MODEL NUMBER							
ITEM NO. 1: PU	MP H	EAD (PVD)							
L0200200-316	1	2							
L0200300-316	1	3							
L0200400-316	1	4							
ITEM NO. 2: DIA	PHR	AGM							
L0300900-THY	1	2							
L0301000-THY	1	3							
L0301100-THY	1	4							
ITEM NO. 3: DEFLECTION PLATE									
L2100200-FPP	1	2							
L2100300-FPP	1	3							
L2100400-FPP	1	4							
ITEM NO. 5: SH	M (0-	2 REQUIRED)							
L9901200-BRS 0-2 ANY DIGIT									
ITEM NO. 7 & 8: PUMP HEAD SCREWS AND WASHERS KIT (CONTAINS BOLTS AND WASHERS) L3900201-000 1 2									
L3900500-000	1	3 OR 4							
ITEM NO. 9: SU									
L3101TS2-316	1	ANY DIGIT							
ITEM NO. 10: DI	SCHA	-							
L3201TS2-316	1	ANY DIGIT							
ITEM NO. 11: BL	EED	_							
NO BLEED VALVE	-								
ITEM NO. 12: FC	ο τ ν	/ALVE/STRAINER							
J40095	1	ANY DIGIT							
ITEM NO. 13: IN	JECT								
J61025	1	ANY DIGIT							
REPLACEMENT	FUSE	ES							
L9707300-000	1	E+ SERIES AND E SERIES PUMPS WITH FUSE HOLDER							
L9711200-000	1	A+, C, C+ AND E SERIES PUMPS WITH PC BOARD MOUNTED FUSE							
L9704700-000	1	SERIES E-DC PUMPS							
L9700700-250	1	SERIES MP PUMP-CIRCUIT							

There is a KOPkit (rebuild kit) available for your pump that includes items 1, 2, 5, 7, 8, 9, 10 and a bleed valve o-ring

	del	L B 6 4	4 S A -	ATS 2	- X X X
KOPkit Number 4 A T S 2	Pkit Number	۷	4	ATS 2	

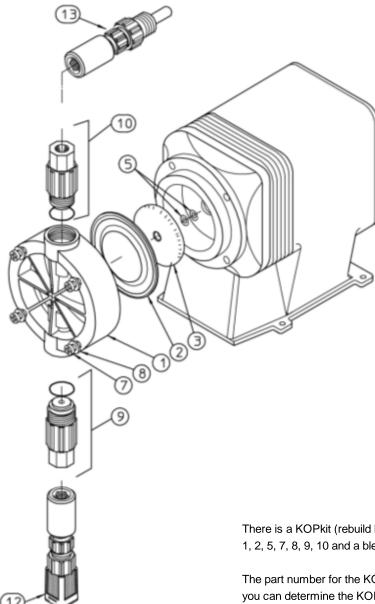
ATSC WET END PARTS The following part numbers are the pump models with liquid end code ATSC in the model EXAMPLE: LPH8SA-ATSC-XXX

Use the fourth digit in the model number from your pump to identify the part numbers below

EXAMPLE MODEL:

Position	1	2	3	4	5	6	-	7	8	9	10	-	11	12	13
Model:	L	Ρ	Η	8	S	А	-	А	Т	S	С	-	Х	Х	Х

For example the pump head (ITEM #1) for this pump would be: Part Number: L0200800-316



PART NUMBER	QT	Y DIGIT IN POSITION NUMBER						
		FOUR OF THE MODEL NUMBER						
ITEM NO. 1: PU	MPH	IEAD (PVD)						
L0200800-316	1	8						
ITEM NO. 2: DIA	PHR	AGM						
L0301600-THY	1	8						
ITEM NO. 3: DEF	FLEC	CTION PLATE						
NONE		8						
ITEM NO. 5: SHI	M (0	-2 REQUIRED)						
L9901200-BRS	0-2	ANY DIGIT						
ITEM NO. 7 & 8:	PUN	IP HEAD SCREWS AND						
WASHERS KIT (0	CON	TAINS BOLTS AND WASHERS)						
L3900600-000	1	8						
ITEM NO. 9: SUG	СТІС	ON VALVE						
L3101TSC-316	1	ANY DIGIT						
ITEM NO. 10: DISCHARGE VALVE								
L3201TSC-316	1	ANY DIGIT						
ITEM NO. 11: BL	.EEC	VALVE						
NO BLEED VALVE								
ITEM NO. 12: FC	от	VALVE/STRAINER						
J60503	1	ANY DIGIT						
ITEM NO. 13: IN	JEC	TION VALVE						
J61218	1	ANY DIGIT						
REPLACEMENT	FUS	ES						
L9707300-000	1	E+ SERIES AND E SERIES PUMPS WITH FUSE HOLDER						
L9711200-000	1	A+, C, C+ AND E SERIES PUMPS WITH PC BOARD MOUNTED FUSE						
L9704700-000	1	SERIES E-DC PUMPS						
L9700700-250	1	SERIES MP PUMP-CIRCUIT BREAKER						

There is a KOPkit (rebuild kit) available for your pump that includes items 1, 2, 5, 7, 8, 9, 10 and a bleed valve o-ring

																_
Model	L	Ρ	Η	8	S	А	-	А	Т	S	С	-	Х	Х	Х	
KOPkit Number				8				А	Т	S	С					= K8ATSC

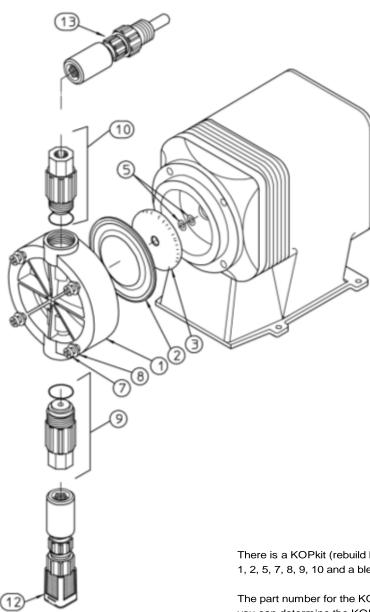
ATS4 WET END PARTS The following part numbers are the pump models with liquid end code ATS4 in the model EXAMPLE: LPH7SA-ATS4-XXX

Use the fourth digit in the model number from your pump to identify the part numbers below

EXAMPL	E MODEL:
--------	----------

Position	123	4	56	-	7	8	9	10	-	11	12	13
Model:	LPH	7	S A	-	А	Т	S	4	-	Х	Х	Х
												-

For example the pump head (ITEM #1) for this pump would be: Part Number: L0200700-316



PART NUMBER	QTY	DIGIT IN POSITION NUMBER FOUR OF THE MODEL NUMBER
ITEM NO. 1: PU	NP HE	EAD (PVD)
L0200500-316	1	5
L0200600-316	1	6
L0200700-316	1	7
ITEM NO. 2: DIA	PHRA	GM
L0301200-THY	1	5
L0301300-THY	1	6
L0301400-THY	1	7
ITEM NO. 3: DEF	FLEC	TION PLATE
L2100500-FPP	1	5
L2100600-FPP	1	6
L2100700-FPP	1	7
ITEM NO. 5: SHI	M (0-2	2 REQUIRED)
L9901200-BRS	0-2	ANY DIGIT
KIT (CONTAINS	BOLT	P HEAD SCREWS AND WASHERS S AND WASHERS)
L3900500-000	1	5 OR 6
L3900301-000	1	7
ITEM NO. 9: SUG		
L3101TS4-316	1	ANY DIGIT
ITEM NO. 10: DI	SCHA	
L3201TS4-316	1	ANY DIGIT
ITEM NO. 11: BL	.EED	VALVE
NO BLEED VALVE		
ITEM NO. 12: FC	οτ ν	ALVE/STRAINER
J40095	1	ANY DIGIT
ITEM NO. 13: IN	JECT	ION VALVE
J61025	1	ANY DIGIT
REPLACEMENT	FUSE	S
L9707300-000	1	E+ SERIES AND E SERIES PUMPS WITH FUSE HOLDER
L9711200-000	1	A+, C, C+ AND E SERIES PUMPS WITH PC BOARD MOUNTED FUSE
L9704700-000	1	SERIES E-DC PUMPS
L9700700-250	1	SERIES MP PUMP-CIRCUIT

There is a KOPkit (rebuild kit) available for your pump that includes items 1, 2, 5, 7, 8, 9, 10 and a bleed valve o-ring

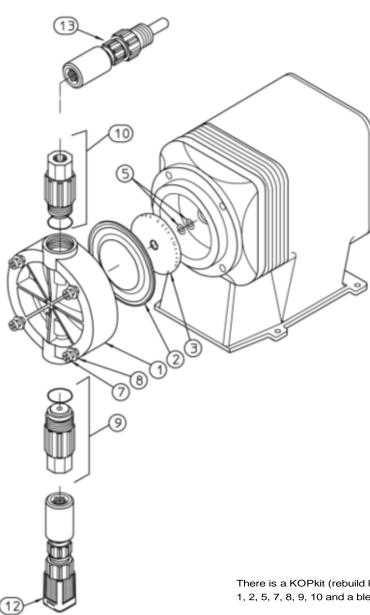
Model LPH7	SA-ATS4	- X X X
KOPkit Number 7	ATS4	= K4ATS

ATT4 WET END PARTS The following part numbers are the pump models with liquid end code ATT4 in the model EXAMPLE: LPH5MA-ATT4-XXX

Use the fourth digit in the model number from your pump to identify the part numbers below

Position		2	3	4	5	6	-	7	8	9	10	-	11	12	13
Model:	L	Ρ	Н	5	Μ	А	-	А	Т	Т	4	-	Х	Х	Х

For example the pump head (ITEM #1) for this pump would be: Part Number: L0200500-316



PART NUMBER	QTY	DIGIT IN POSITION NUMBER FOUR OF THE MODEL NUMBER						
ITEM NO. 1: PUI	MP HE	EAD (PVD)						
L0200400-316	1	4						
L0200500-316	1	5						
L0200600-316	1	6						
L0200700-316	1	7						
ITEM NO. 2: DIA	PHRA	GM						
L0301100-THY	1	4						
L0301200-THY	1	5						
L0301300-THY	1	6						
L0301400-THY	1	7						
ITEM NO. 3: DEI	FLEC	TION PLATE						
L2100400-FPP	1	4						
L2100500-FPP	1	5						
L2100600-FPP	1	6						
L2100700-FPP	1	7						
ITEM NO. 5: SHI	M (0-2	2 REQUIRED)						
L9901200-BRS	0-2	ANY DIGIT						
		P HEAD SCREWS AND WASHERS 'S AND WASHERS)						
L3900500-000	1	4						
L3900400-000	1	5 OR 6						
L3900301-000	1	7						
ITEM NO. 9: SUG		N VALVE						
L3101TT4-316	1	ANY DIGIT						
ITEM NO. 10: DI	SCHA	RGE VALVE						
L3201TT4-316	1	ANY DIGIT						
ITEM NO. 11: BL	.EED	VALVE						
NO BLEED VALVE								
ITEM NO. 12: FC	от v	ALVE/STRAINER						
J40095	1	ANY DIGIT						
ITEM NO. 13: IN	JECT	ION VALVE						
J61095	1	ANY DIGIT						
REPLACEMENT	FUSE	S						
L9707300-000	1	E+ SERIES AND E SERIES PUMPS WITH FUSE HOLDER						
L9711200-000	1	A+, C, C+ AND E SERIES PUMPS WITH PC BOARD MOUNTED FUSE						
L9704700-000	1	SERIES E-DC PUMPS						
L9700700-250	1	SERIES MP PUMP-CIRCUIT						

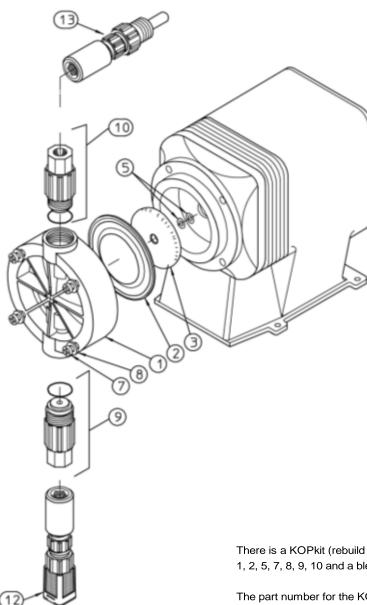
There is a KOPkit (rebuild kit) available for your pump that includes items 1, 2, 5, 7, 8, 9, 10 and a bleed valve o-ring

Use the fourth digit in the model number from your pump to identify the part numbers below

EXAMPLE MODEL:

Position	1	2	3	4	5	6	-	7	8	9	10	-	11	12	13
Model:	L	Ρ	Н	4	Μ	А	-	А	V	Т	4	-	Х	Х	Х
East accounted to the		1.		1 /1-			4	c	11.1	-				L . I . I.	

For example the pump head (ITEM #1) for this pump would be: Part Number: L0200400-316



PART NUMBER	QTY	DIGIT IN POSITION NUMBER FOUR OF THE MODEL NUMBER
ITEM NO. 1: PUI	NP HI	EAD (PVD)
L0200400-316	1	4
L0200700-316	1	7
ITEM NO. 2: DIA	PHRA	GM
L0301100-THY	1	4
L0301400-THY	1	7
ITEM NO. 3: DEI	FLEC	TION PLATE
L2100400-FPP	1	4
L2100700-FPP	1	7
ITEM NO. 5: SHI	M (0-2	2 REQUIRED)
L9901200-BRS	0-2	ANY DIGIT
		P HEAD SCREWS AND WASHERS
	-	S AND WASHERS)
L3900500-000	1	4
L3900301-000	1	7
ITEM NO. 9: SU	IOITC	
L3101VT4-316	1	ANY DIGIT
ITEM NO. 10: DI	SCHA	RGE VALVE
L3201VT4-316	1	ANY DIGIT
ITEM NO. 11: BL	.EED	VALVE
NO BLEED VALVE		
ITEM NO. 12: FC	οτ ν	ALVE/STRAINER
J40095	1	ANY DIGIT
ITEM NO. 13: IN	JECT	
J61099	1	ANY DIGIT
REPLACEMENT	FUSE	is a second s
L9707300-000	1	E+ SERIES AND E SERIES PUMPS WITH FUSE HOLDER
L9711200-000	1	A+, C, C+ AND E SERIES PUMPS WITH PC BOARD MOUNTED FUSE
L9704700-000	1	SERIES E-DC PUMPS
L9700700-250	1	SERIES MP PUMP-CIRCUIT

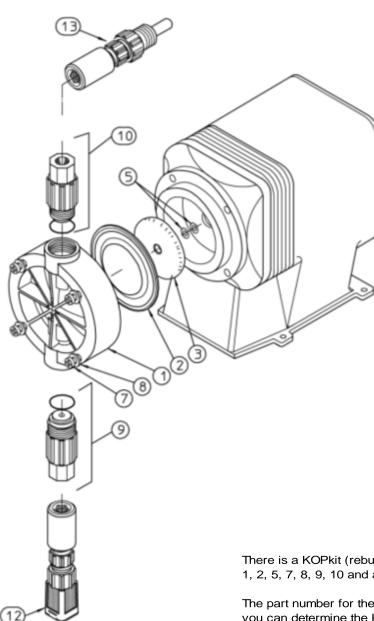
There is a KOPkit (rebuild kit) available for your pump that includes items 1, 2, 5, 7, 8, 9, 10 and a bleed valve o-ring

				-
Model	LPH4MB·	AVT4	- X X X	
KOPkit Number	4	A V T 4		= K4AVT4

Use the fourth digit in the model number from your pump to identify the part numbers below **FXAMPLF MODEL**.

Position	1	2	3	4	5	6	-	7	8	9	10	-	11	12	13
Model:	L	В	6	4	S	А	-	А	Т	С	G	-	Х	Х	Х

For example the pump head (ITEM #1) for this pump would be: Part Number: L0200400-316



PART NUMBER	QTY	DIGIT IN POSITION NUMBER FOUR OF THE MODEL NUMBER
ITEM NO. 1: PUI	MP H	EAD (PVD)
L0200200-316	1	2
L0200300-316	1	3
L0200400-316	1	4
ITEM NO. 2: DIA	PHR/	AGM
L0300900-THY	1	2
L0301000-THY	1	3
L0301100-THY	1	4
ITEM NO. 3: DEI	FLEC	TION PLATE
L2100200-FPP	1	2
L2100300-FPP	1	3
L2100400-FPP	1	4
ITEM NO. 5: SHI	M (0-	2 REQUIRED)
L9901200-BRS	0-2	ANY DIGIT
		P HEAD SCREWS AND AINS BOLTS AND WASHERS)
L3900201-000	1	2
L3900500-000	1	3 OR 4
ITEM NO. 9: SU	CTIO	N VALVE
L3101TCG-316	1	ANY DIGIT
ITEM NO. 10: DI	SCHA	
L3201TCG-316	1	ANY DIGIT
ITEM NO. 11: BL	.EED	VALVE
NO BLEED VALVE		
ITEM NO. 12: FC	οτ ν	/ALVE/STRAINER
J40095	1	ANY DIGIT
ITEM NO. 13: IN	JECT	
J61176	1	ANY DIGIT
REPLACEMENT	FUSE	
L9707300-000	1	E+ SERIES AND E SERIES PUMPS WITH FUSE HOLDER
L9711200-000	1	A+, C, C+ AND E SERIES PUMPS WITH PC BOARD MOUNTED FUSE
L9704700-000	1	SERIES E-DC PUMPS
L9/04/00-000		

There is a KOPkit (rebuild kit) available for your pump that includes items 1, 2, 5, 7, 8, 9, 10 and a bleed valve o-ring

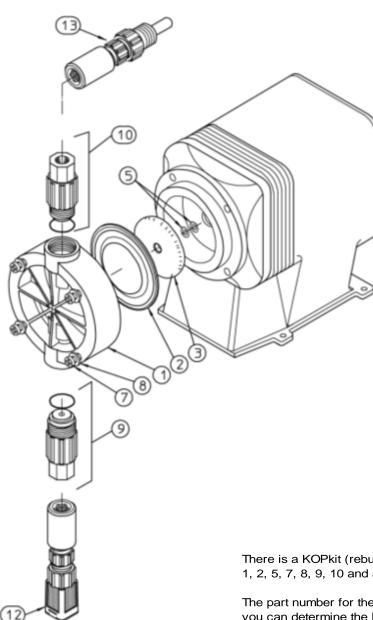
Model	L	В	6	4	S	А	-	А	Т	С	G	-	Х	Х	Х	
KOPkit Number				4				А	Т	С	G					= K4ATCG

ATC2 WET END PARTS The following part numbers are the pump models with liquid end code ATC2 in the model EXAMPLE: LPA2SA-ATC2-XXX

Use the fourth digit in the model number from your pump to identify the part numbers below **FXAMPLE MODEL**.

Position	1	2	3	4	5	6	-	7	8	9	10	-	11	12	13
Model:	L	Ρ	Α	2	S	А	-	Α	Т	С	2	-	Х	Х	Х

For example the pump head (ITEM #1) for this pump would be: Part Number: L0200200-316



PART NUMBER	QTY	DIGIT IN POSITION NUMBER FOUR OF THE MODEL NUMBER
ITEM NO. 1: PU	MP H	EAD (PVD)
L0200200-316	1	2
L0200300-316	1	3
L0200400-316	1	4
ITEM NO. 2: DIA	PHR	AGM
L0300900-THY	1	2
L0301000-THY	1	3
L0301100-THY	1	4
ITEM NO. 3: DE	FLEC	TION PLATE
L2100200-FPP	1	2
L2100300-FPP	1	3
L2100400-FPP	1	4
ITEM NO. 5: SH	IM (0-	2 REQUIRED)
L9901200-BRS	0-2	ANY DIGIT
		P HEAD SCREWS AND ANS BOLTS AND WASHERS)
L3900201-000	1	2
L3900500-000	1	3 OR 4
ITEM NO. 9: SU	стю	N VALVE
L3101TC2-316	1	ANY DIGIT
ITEM NO. 10: DI	SCHA	RGE VALVE
L3201TC2-316	1	ANY DIGIT
ITEM NO. 11: BI	EED	VALVE
NO BLEED VALVE		
ITEM NO. 12: FC		ALVE/STRAINER
J40095	1	ANY DIGIT
ITEM NO. 13: IN	JECT	ION VALVE
J61176	1	ANY DIGIT
REPLACEMENT	FUSE	ES
L9707300-000	1	E+ SERIES AND E SERIES PUMPS WITH FUSE HOLDER
L9711200-000	1	A+, C, C+ AND E SERIES PUMPS WITH PC BOARD MOUNTED FUSE
L9704700-000	1	SERIES E-DC PUMPS
L9700700-250	1	SERIES MP PUMP-CIRCUIT

There is a KOPkit (rebuild kit) available for your pump that includes items 1, 2, 5, 7, 8, 9, 10 and a bleed valve o-ring

Model	L	Ρ	А	2	S	А	-	А	Т	С	2	-	Х	Х	Х	
KOPkit Number				2				А	Т	С	2					= K2AT

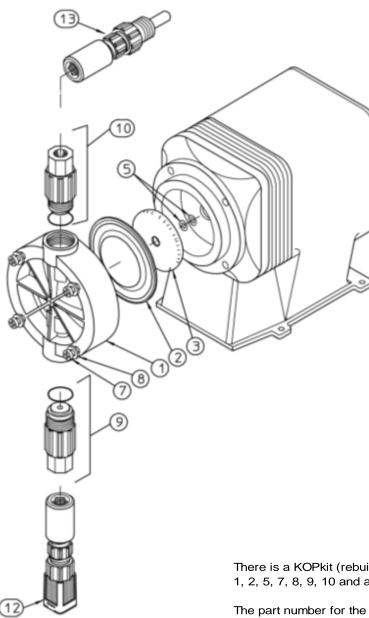
ATSG WET END PARTS

The following part numbers are the pump models with liquid end code ATSG in the model EXAMPLE: LPH7SA-ATSG-XXX

Use the fourth digit in the model number from your pump to identify the part numbers below **EXAMPLE MODEL:**

Position	1	2	3	4	5	6	-	7	8	9	10	-	11	12	13
Model:	L	В	6	4	S	А	-	Α	Т	S	G	-	Х	Х	Х

For example the pump head (ITEM #1) for this pump would be: Part Number: L0200400-316



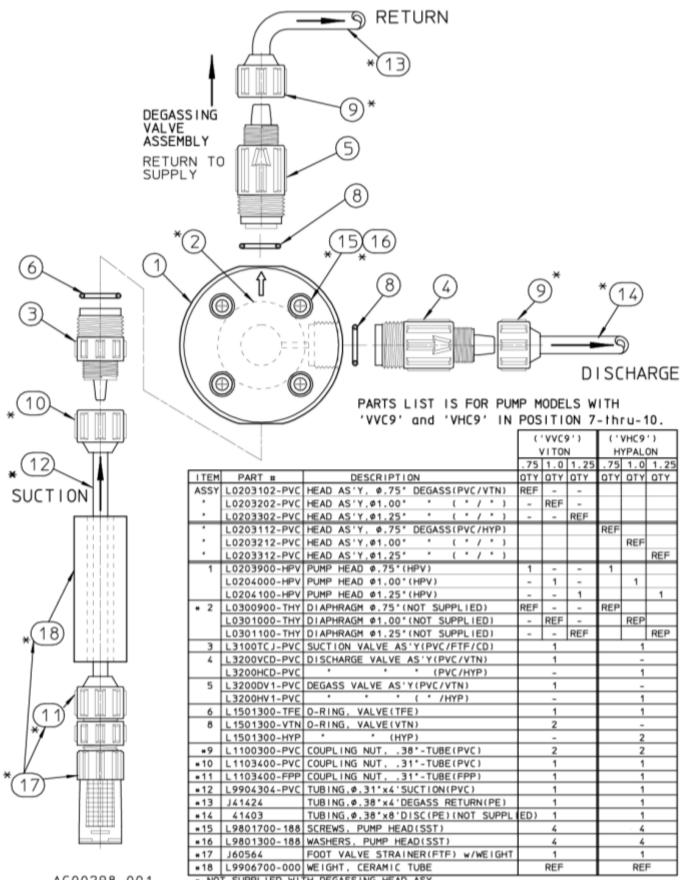
PART NUMBER	QTY	DIGIT IN POSITION NUMBER FOUR OF THE MODEL NUMBER
ITEM NO. 1: PUI	ИР Н	EAD (PVD)
L0200200-316	1	2
L0200300-316	1	3
L0200400-316	1	4
ITEM NO. 2: DIA	PHR/	AGM
L0300900-THY	1	2
L0301000-THY	1	3
L0301100-THY	1	4
ITEM NO. 3: DEI	FLEC	TION PLATE
L2100200-FPP	1	2
L2100300-FPP	1	3
L2100400-FPP	1	4
ITEM NO. 5: SHI	M (0-	2 REQUIRED)
L9901200-BRS	0-2	ANY DIGIT
WASHERS KIT (0	СОИТ	P HEAD SCREWS AND ANS BOLTS AND WASHERS)
L3900201-000	1	2
L3900500-000	1	3 OR 4
ITEM NO. 9: SU		N VALVE
L3101TSG-316	1	ANY DIGIT
ITEM NO. 10: DI	SCH/	
L3201TSG-316	1	ANY DIGIT
ITEM NO. 11: BL	.EED	VALVE
NO BLEED VALVE		
ITEM NO. 12: FC	ν τος	/ALVE/STRAINER
J40095	1	ANY DIGIT
ITEM NO. 13: IN	JECT	ION VALVE
J61025	1	ANY DIGIT
REPLACEMENT	FUS	ES
L9707300-000	1	E+ SERIES AND E SERIES PUMPS WITH FUSE HOLDER
L9711200-000	1	A+, C, C+ AND E SERIES PUMPS WITH PC BOARD MOUNTED FUSE
L9704700-000	1	SERIES E-DC PUMPS
L9700700-250	1	SERIES MP PUMP-CIRCUIT

There is a KOPkit (rebuild kit) available for your pump that includes items 1, 2, 5, 7, 8, 9, 10 and a bleed valve o-ring

																_
Model	L	В	6	4	S	А	-	Α	Т	S	G	-	Х	Х	Х	
KOPkit Number				4				А	Т	S	G					= K4ATSG

VVC9 & VHC9 WET END PARTS

The following part numbers are the pump models with liquid end code VVC9 & VHC9 in the model EXAMPLE: LPH7SA-VVC9-XXX OR LPH7SA-VHC9-XXX



AC00298.001 E04

* NOT SUPPLIED WITH DEGASSING HEAD ASY.

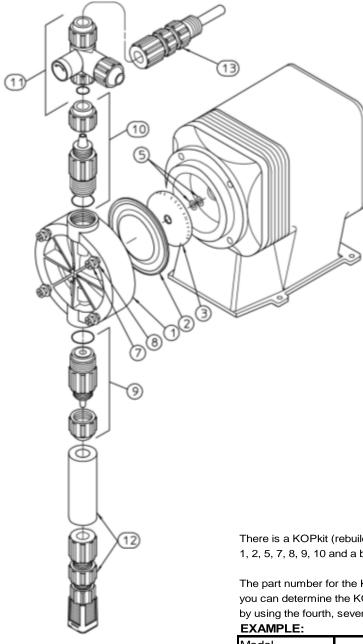
KTC1 WET END PARTS The following part numbers are the pump models with liquid end code KTC1 in the model EXAMPLE: LB64SA-KTC1-XXX

Use the fourth digit in the model number from your pump to identify the part numbers below

EXAMPLE MODEL:

Model:	1	В	6	4	S	А	-	K	т	С	1	-	Х	Х	Х
Position	1	2	3	4	5	6	-	7	8	9	10	-	11	12	13

For example the pump head (ITEM #1) for this pump would be: Part Number: L0200400-PVD



PART NUMBER	QTY	DIGIT IN POSITION NUMBER FOUR OF THE MODEL NUMBER
ITEM NO. 1: PU	MP HE	
L0200900-PVD	1	2
L0200300-PVD	1	3
L0200400-PVD	1	4
ITEM NO. 2: DIA	PHRA	GM
L0300900-THY	1	2
L0301000-THY	1	3
L0301100-THY	1	4
ITEM NO. 3: DE	FLEC	TION PLATE
L2100200-FPP	1	2
L2100300-FPP	1	3
L2100400-FPP	1	4
ITEM NO. 5: SH	IM (0-2	2 REQUIRED)
L9901200-BRS	0-2	ANY DIGIT
		P HEAD SCREWS AND WASHERS S AND WASHERS)
L3900200-000	1	2, 3 OR 4
		,
ITEM NO. 9: SU	CTION	N VALVE
L3101TC1-PVD	1	ANY DIGIT
L3101TC1-PVD ITEM NO. 10: DI	1 SCHA	ANY DIGIT
L3101TC1-PVD ITEM NO. 10: DI L3201TC1-PVD	1 SCHA 1	ANY DIGIT RGE VALVE ANY DIGIT
L3101TC1-PVD ITEM NO. 10: DI L3201TC1-PVD ITEM NO. 11: BI	1 SCHA 1	ANY DIGIT RGE VALVE ANY DIGIT
L3101TC1-PVD ITEM NO. 10: DI L3201TC1-PVD ITEM NO. 11: BI L3300T01-PVD	1 SCHA 1 -EED 1	N VALVE ANY DIGIT RGE VALVE ANY DIGIT VALVE ANY DIGIT
L3101TC1-PVD ITEM NO. 10: DI L3201TC1-PVD ITEM NO. 11: BI L3300T01-PVD ITEM NO. 12: FC	1 SCHA 1 -EED 1	ANY DIGIT RGE VALVE ANY DIGIT VALVE ANY DIGIT VALVE/STRAINER
L3101TC1-PVD ITEM NO. 10: DI L3201TC1-PVD ITEM NO. 11: BI L3300T01-PVD ITEM NO. 12: FO J60716	1 SCHA 1 EED 1 DOT V 1	N VALVE ANY DIGIT RGE VALVE ANY DIGIT VALVE ANY DIGIT ALVE/STRAINER ANY DIGIT
L3101TC1-PVD ITEM NO. 10: DI L3201TC1-PVD ITEM NO. 11: BI L3300T01-PVD ITEM NO. 12: FC J60716 ITEM NO. 13: IN	1 SCHA 1 EED 1 DOT V 1	ANY DIGIT RGE VALVE ANY DIGIT VALVE ANY DIGIT ALVE/STRAINER ANY DIGIT ION VALVE
L3101TC1-PVD ITEM NO. 10: DI L3201TC1-PVD ITEM NO. 11: BI L3300T01-PVD ITEM NO. 12: FC J60716 ITEM NO. 13: IN J61020	1 SCHA 1 EED 1 DOT V 1 JECT 1	N VALVE ANY DIGIT RGE VALVE ANY DIGIT VALVE ANY DIGIT ALVE/STRAINER ANY DIGIT ION VALVE ANY DIGIT
L3101TC1-PVD ITEM NO. 10: DI L3201TC1-PVD ITEM NO. 11: BI L3300T01-PVD ITEM NO. 12: FC J60716 ITEM NO. 13: IN	1 SCHA 1 EED 1 DOT V 1 JECT 1	ANY DIGIT RGE VALVE ANY DIGIT VALVE ANY DIGIT ANY DIGIT ANY DIGIT ION VALVE ANY DIGIT S
L3101TC1-PVD ITEM NO. 10: DI L3201TC1-PVD ITEM NO. 11: BI L3300T01-PVD ITEM NO. 12: FC J60716 ITEM NO. 13: IN J61020	1 SCHA 1 EED 1 DOT V 1 JECT 1	N VALVE ANY DIGIT RGE VALVE ANY DIGIT VALVE ANY DIGIT ALVE/STRAINER ANY DIGIT ION VALVE ANY DIGIT S E+ SERIES AND E SERIES PUMPS WITH FUSE HOLDER
L3101TC1-PVD ITEM NO. 10: DI L3201TC1-PVD ITEM NO. 11: BI L3300T01-PVD ITEM NO. 12: F0 J60716 ITEM NO. 13: IN J61020 REPLACEMENT	1 SCHA 1 -EED 1 DOT V 1 JECT 1 FUSE	ANY DIGIT RGE VALVE ANY DIGIT VALVE ANY DIGIT ANY DIGIT ANY DIGIT ION VALVE ANY DIGIT ION VALVE ANY DIGIT ES E+ SERIES AND E SERIES PUMPS
L3101TC1-PVD ITEM NO. 10: DI L3201TC1-PVD ITEM NO. 11: BI L3300T01-PVD ITEM NO. 12: FC J60716 ITEM NO. 13: IN J61020 REPLACEMENT L9707300-000	1 SCHA 1 -EED 1 DOT V 1 JECT 1 FUSE 1	ANY DIGIT RGE VALVE ANY DIGIT VALVE ANY DIGIT VALVE ANY DIGIT ON VALVE ANY DIGIT ION VALVE ANY DIGIT S E+ SERIES AND E SERIES PUMPS WITH FUSE HOLDER A+, C, C+ AND E SERIES PUMPS

There is a KOPkit (rebuild kit) available for your pump that includes items 1, 2, 5, 7, 8, 9, 10 and a bleed valve o-ring

Model	L	В	6	4	S	А	-	Κ	Т	С	1	-	Х	Х	Х	
KOPkit Number				4				Κ	Т	С	1					= K4KTC1

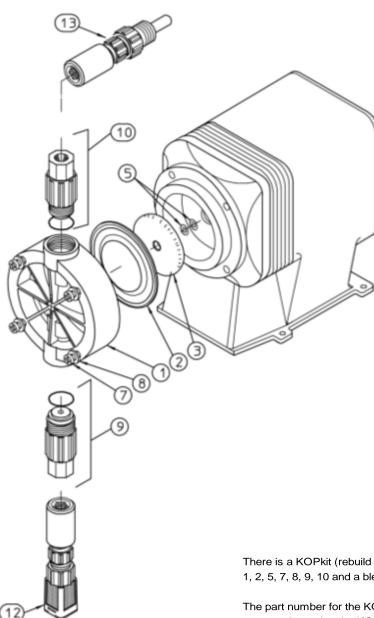
KTC2 WET END PARTS The following part numbers are the pump models with liquid end code KTC2 in the model EXAMPLE: LB64SA-KTC2-XXX

Use the fourth digit in the model number from your pump to identify the part numbers below

EXAMPLE	MODEL:
---------	--------

Position	1	2	3	4	5	6	-	7	8	9	10	-	11	12	13
Model:	L	В	6	4	S	А	-	Κ	Т	С	2	-	Х	Х	Х

For example the pump head (ITEM #1) for this pump would be: Part Number: L0200400-PVD



PART NUMBER	QTY	DIGIT IN POSITION NUMBER FOUR OF THE MODEL NUMBER
ITEM NO. 1: PUI	MP HE	
L0200900-PVD	1	2
L0200300-PVD	1	3
L0200400-PVD	1	4
ITEM NO. 2: DIA	PHRA	GM
L0300900-THY	1	2
L0301000-THY	1	3
L0301100-THY	1	4
ITEM NO. 3: DEI	FLEC	FION PLATE
L2100200-FPP	1	2
L2100300-FPP	1	3
L2100400-FPP	1	4
ITEM NO. 5: SHI	M (0-2	2 REQUIRED)
L9901200-BRS	0-2	ANY DIGIT
		P HEAD SCREWS AND WASHERS 'S AND WASHERS)
L3900200-000	1	2, 3 OR 4
ITEM NO. 9: SUG		VALVE
L3101TC2-PVD	1	ANY DIGIT
ITEM NO. 10: DI	SCHA	RGE VALVE
L3201TC2-PVD	1	ANY DIGIT
ITEM NO. 11: BL	EED	VALVE
NO BLEED VALVE		
ITEM NO. 12: FC	οτ ν	ALVE/STRAINER
J60700	1	ANY DIGIT
ITEM NO. 13: IN	JECT	ION VALVE
J61015	1	ANY DIGIT
REPLACEMENT	FUSE	-
L9707300-000	1	E+ SERIES AND E SERIES PUMPS WITH FUSE HOLDER
L9711200-000	1	A+, C, C+ AND E SERIES PUMPS WITH PC BOARD MOUNTED FUSE
L9704700-000	1	SERIES E-DC PUMPS
L9700700-250	1	SERIES MP PUMP-CIRCUIT

There is a KOPkit (rebuild kit) available for your pump that includes items 1, 2, 5, 7, 8, 9, 10 and a bleed valve o-ring

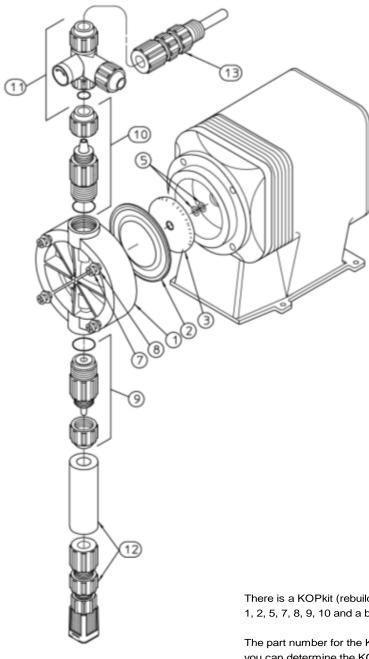
Model	L	В	6	4	S	А	-	Κ	Т	С	2	-	Х	Х	Х	
KOPkit Number				4				Κ	Т	С	2					= K4KTC2

KTC3 WET END PARTS The following part numbers are the pump models with liquid end code KTC3 in the model EXAMPLE: LPH7SA-KTC3-XXX

Use the fourth digit in the model number from your pump to identify the part numbers below

Position	1	2	3	4	5	6	-	7	8	9	10	-	11	12	13
Model:	L	Ρ	Н	7	S	А	-	Κ	Т	С	3	-	Х	Х	Х

For example the pump head (ITEM #1) for this pump would be: Part Number: L0200700-PVD



PART NUMBER	QTY	DIGIT IN POSITION NUMBER FOUR OF THE MODEL NUMBER
ITEM NO. 1: PUI	MP HE	EAD (PVD)
L0200400-PVD	1	4
L0200500-PVD	1	5
L0200600-PVD	1	6
L0200700-PVD	1	7
ITEM NO. 2: DIA	PHRA	GM
L0301100-THY	1	4
L0301200-THY	1	5
L0301300-THY	1	6
L0301400-THY	1	7
ITEM NO. 3: DEI	-LEC	TION PLATE
L2100400-FPP	1	4
L2100500-FPP	1	5
L2100600-FPP	1	6
L2100700-FPP	1	7
ITEM NO. 5: SHI	M (0-2	2 REQUIRED)
L9901200-BRS	0-2	ANY DIGIT
KIT (CONTAINS	BOLT	P HEAD SCREWS AND WASHERS S AND WASHERS)
L3900200-000	1	4
L3900300-000	1	5, 6 OR 7
ITEM NO. 9: SU		
L3101TC3-PVD	1	ANY DIGIT
ITEM NO. 10: DI		
L3201TC3-PVD	1	ANY DIGIT
ITEM NO. 11: BL		
L3300T03-PVD	1	ANY DIGIT
	-	ALVE/STRAINER
J60728	1	ANY DIGIT
ITEM NO. 13: IN	JECT	-
J61021	1	ANY DIGIT
REPLACEMENT	FUSE	-
L9707300-000	1	E+ SERIES AND E SERIES PUMPS WITH FUSE HOLDER
20101000 000		
L9711200-000	1	A+, C, C+ AND E SERIES PUMPS WITH PC BOARD MOUNTED FUSE
	1 1	, -,

There is a KOPkit (rebuild kit) available for your pump that includes items 1, 2, 5, 7, 8, 9, 10 and a bleed valve o-ring

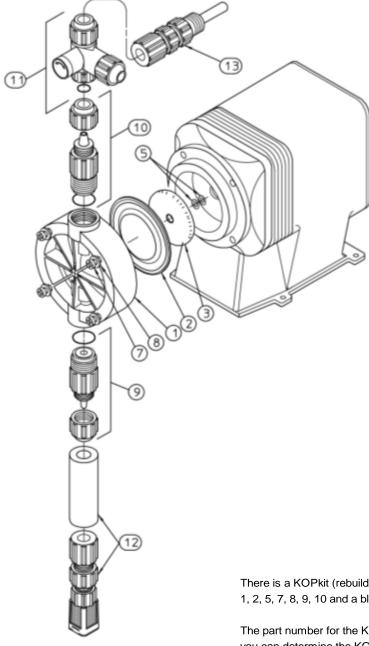
Model	LΡ	Η 7	S A	-	Κ	Т	С	3	-	Х	Х	Х	
KOPkit Number		7			Κ	Т	С	3					= K7K1

KTCA WET END PARTS The following part numbers are the pump models with liquid end code KTCA in the model EXAMPLE: LPA3SA-KTCA-XXX

Use the fourth digit in the model number from your pump to identify the part numbers below

														1 12 13		
Position	1	2	3	4	5	6	-	7	8	9	10	-	11	12	13	
Model:	L	Ρ	А	3	S	А	-	Κ	Т	С	Α	-	Х	Х	Х	

For example the pump head (ITEM #1) for this pump would be: Part Number: L0200300-PVD



PART NUMBER		DIGIT IN POSITION NUMBER FOUR OF THE MODEL NUMBER						
ITEM NO. 1: PUI	MP HE	EAD (PVD)						
L0200900-PVD	1	2						
L0200300-PVD	1	3						
L0200400-PVD	1	4						
ITEM NO. 2: DIAPHRAGM								
L0300900-THY	1	2						
L0301000-THY	1	3						
L0301100-THY	1	4						
ITEM NO. 3: DEFLECTION PLATE								
L2100200-FPP	1	2						
L2100300-FPP	1	3						
L2100400-FPP	1	4						
ITEM NO. 5: SHIM (0-2 REQUIRED)								
L9901200-BRS	0-2	ANY DIGIT						
		P HEAD SCREWS AND WASHERS 'S AND WASHERS)						
L3900200-000	1	2, 3,OR 4						
ITEM NO. 9: SUG	OITC	N VALVE						
L3101TCA-PVD	1	ANY DIGIT						
ITEM NO. 10: DI	SCHA	RGE VALVE						
L3201TCA-PVD	1	ANY DIGIT						
ITEM NO. 11: BL	.EED	VALVE						
L3300T03-PVD	1	ANY DIGIT						
ITEM NO. 12: FOOT VALVE/STRAINER								
J60728	1	ANY DIGIT						
ITEM NO. 13: IN	JECT	ION VALVE						
J61021	1	ANY DIGIT						
REPLACEMENT	FUSE	S						
L9707300-000	1	E+ SERIES AND E SERIES PUMPS WITH FUSE HOLDER						
L9711200-000	1	A+, C, C+ AND E SERIES PUMPS WITH PC BOARD MOUNTED FUSE						
L9704700-000	1	SERIES E-DC PUMPS						
L9700700-250	1	SERIES MP PUMP-CIRCUIT						

There is a KOPkit (rebuild kit) available for your pump that includes items 1, 2, 5, 7, 8, 9, 10 and a bleed valve o-ring


Model	L P A 🕄	3 S A -	КТСА	- X X X
KOPkit Number	3	3	КТСА	

KHT3 WET END PARTS The following part numbers are the pump models with liquid end code KHT3 in the model EXAMPLE: LPG5MA-KHT3-XXX

Use the fourth digit in the model number from your pump to identify the part numbers below

Position	1	2	3	4	5	6	-	7	8	9	10	-	11	12	13
Model:	L	Ρ	G	5	М	А	-	Κ	Н	Т	3	-	Х	Х	Х

For example the pump head (ITEM #1) for this pump would be: Part Number: L0200500-PVD



PART NUMBER	QTY	DIGIT IN POSITION NUMBER FOUR OF THE MODEL NUMBER
ITEM NO. 1: PUI	MP HE	EAD (PVD)
L0200400-PVD	1	4
L0200500-PVD	1	5
L0200600-PVD	1	6
L0200700-PVD	1	7
ITEM NO. 2: DIA	PHRA	AGM
L0301100-THY	1	4
L0301200-THY	1	5
L0301300-THY	1	6
L0301400-THY	1	7
ITEM NO. 3: DEI	-LEC	TION PLATE
L2100400-FPP	1	4
L2100500-FPP	1	5
L2100600-FPP	1	6
L2100700-FPP	1	7
ITEM NO. 5: SHI	M (0-2	2 REQUIRED)
L9901200-BRS	0-2	ANY DIGIT
		P HEAD SCREWS AND WASHERS S AND WASHERS)
L3900300-000	1	5, 6 OR 7
ITEM NO. 9: SU	-	,
L3101HT3-PVD	1	ANY DIGIT
ITEM NO. 10: DI		
L3201HT3-PVD	1	ANY DIGIT
ITEM NO. 11: BL		_
L3300H03-PVD	1	ANY DIGIT
	DOT V	ALVE/STRAINER
J60732	1	ANY DIGIT
ITEM NO. 13: IN	JECT	
J61082	1	ANY DIGIT
REPLACEMENT	FUSE	S
1 0707000 000	1	E+ SERIES AND E SERIES PUMPS WITH FUSE HOLDER
L9707300-000		
L9707300-000	1	A+, C, C+ AND E SERIES PUMPS WITH PC BOARD MOUNTED FUSE
	1	

There is a KOPkit (rebuild kit) available for your pump that includes items 1, 2, 5, 7, 8, 9, 10 and a bleed valve o-ring

Model	L	Ρ	G	5	М	А	-	Κ	Н	Т	3	-	Х	Х	Х
KOPkit Number				G				Κ	Н	Т	3				

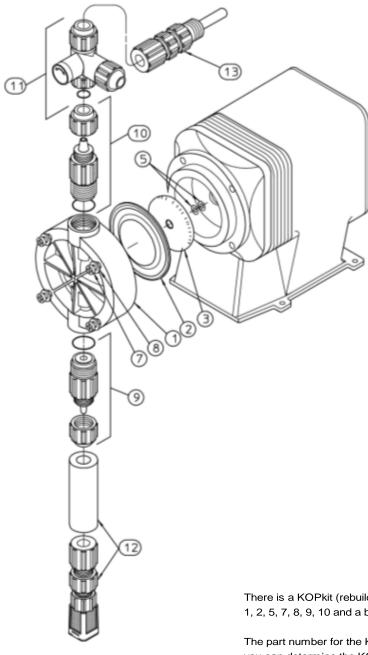
KTCH WET END PARTS The following part numbers are the pump models with liquid end code KTCH in the model EXAMPLE: LPH7SA-KTCH-XXX

Use the fourth digit in the model number from your pump to identify the part numbers below

EXAMPLE MODEL	:
---------------	---

Position	1	2	3	4	5	6	-	7	8	9	10	-	11	12	13
Model:	L	Ρ	Н	7	S	А	-	Κ	Т	С	Н	-	Х	Х	Х

For example the pump head (ITEM #1) for this pump would be: Part Number: L0200700-PVD



PART NUMBER	QTY	DIGIT IN POSITION NUMBER FOUR OF THE MODEL NUMBER
ITEM NO. 1: PUI	MP HE	EAD (PVD)
L0200400-PVD	1	4
L0200500-PVD	1	5
L0200600-PVD	1	6
L0200700-PVD	1	7
ITEM NO. 2: DIA	PHRA	GM
L0301100-THY	1	4
L0301200-THY	1	5
L0301300-THY	1	6
L0301400-THY	1	7
ITEM NO. 3: DEI	LEC	TION PLATE
L2100400-FPP	1	4
L2100500-FPP	1	5
L2100600-FPP	1	6
L2100700-FPP	1	7
ITEM NO. 5: SHI	M (0-2	2 REQUIRED)
L9901200-BRS	0-2	ANY DIGIT
		P HEAD SCREWS AND WASHERS 'S AND WASHERS)
L3900200-000	1	4
L3900300-000	1	5, 6 OR 7
ITEM NO. 9: SUG	CTION	N VALVE
L3101TCH-PVD	1	ANY DIGIT
ITEM NO. 10: DI	SCHA	RGE VALVE
L3201TCH-PVD	1	ANY DIGIT
ITEM NO. 11: BL	EED	VALVE
L3300T01-PVD	1	ANY DIGIT
ITEM NO. 12: FC	οτ ν	ALVE/STRAINER
J60716	1	ANY DIGIT
ITEM NO. 13: IN	JECT	ION VALVE
J61020	1	ANY DIGIT
REPLACEMENT	FUSE	S
L9707300-000	1	E+ SERIES AND E SERIES PUMPS WITH FUSE HOLDER
L9711200-000	1	A+, C, C+ AND E SERIES PUMPS WITH PC BOARD MOUNTED FUSE
L9704700-000	1	SERIES E-DC PUMPS
	1	SERIES MP PUMP-CIRCUIT

There is a KOPkit (rebuild kit) available for your pump that includes items 1, 2, 5, 7, 8, 9, 10 and a bleed valve o-ring

Model	L	Ρ	Н	7	S	А	-	Κ	Т	С	Н	-	Х	Х	Х	
KOPkit Number				7				Κ	Т	С	Н					= K7KTCH

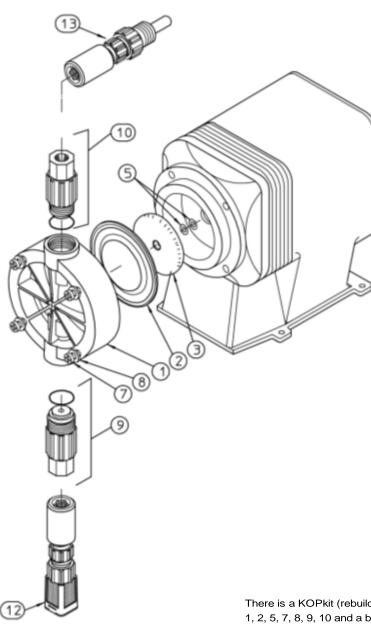
KTC4 WET END PARTS The following part numbers are the pump models with liquid end code KTC4 in the model EXAMPLE: LPH7SA-KTC4-XXX

Use the fourth digit in the model number from your pump to identify the part numbers below

	EXA	MPL	EM	ODEL
--	-----	-----	----	------

		~	0		_	~		-	~	~	4.0			4.0	4.0
Position	1	2	3	4	5	6	-	1	8	9	10	-	11	12	13
Model:	L	Ρ	Н	7	S	А	-	Κ	Т	С	4	-	Х	Х	Х

For example the pump head (ITEM #1) for this pump would be: Part Number: L0200700-PVD



PART NUMBER	QTY	DIGIT IN POSITION NUMBER FOUR OF THE MODEL NUMBER
ITEM NO. 1: PUI	NP HE	EAD (PVD)
L0200400-PVD	1	4
L0200500-PVD	1	5
L0200600-PVD	1	6
L0200700-PVD	1	7
ITEM NO. 2: DIA	PHRA	GM
L0301100-THY	1	4
L0301200-THY	1	5
L0301300-THY	1	6
L0301400-THY	1	7
ITEM NO. 3: DEI	-LEC	FION PLATE
L2100400-FPP	1	4
L2100500-FPP	1	5
L2100600-FPP	1	6
L2100700-FPP	1	7
ITEM NO. 5: SHI	M (0-2	2 REQUIRED)
L9901200-BRS	0-2	ANY DIGIT
		P HEAD SCREWS AND WASHERS 'S AND WASHERS)
L3900200-000	1	2, 3 OR 4
L3900300-000	1	5, 6 OR 7
ITEM NO. 9: SU	OITC	N VALVE
L3101TC4-PVD	1	ANY DIGIT
ITEM NO. 10: DI	SCHA	RGE VALVE
L3201TC4-PVD	1	ANY DIGIT
ITEM NO. 11: BL	EED	VALVE
NO BLEED VALVE		
ITEM NO. 12: FC	οτ ν	ALVE/STRAINER
J60700	1	ANY DIGIT
ITEM NO. 13: IN	JECT	ION VALVE
J61015	1	ANY DIGIT
REPLACEMENT	FUSE	S
L9707300-000	1	E+ SERIES AND E SERIES PUMPS WITH FUSE HOLDER
L9711200-000	1	A+, C, C+ AND E SERIES PUMPS WITH PC BOARD MOUNTED FUSE
L9704700-000	1	SERIES E-DC PUMPS

There is a KOPkit (rebuild kit) available for your pump that includes items 1, 2, 5, 7, 8, 9, 10 and a bleed valve o-ring

																_
Model	L	Ρ	Н	7	S	Α	-	Κ	Т	С	4	-	Х	Х	Х	
KOPkit Number				7				Κ	Т	С	4					= K7KTC4

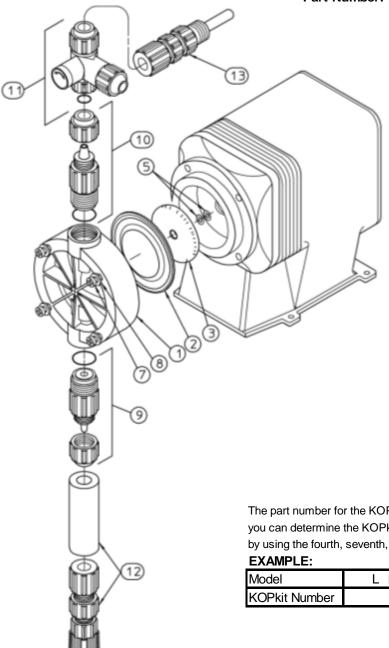
KTCJ WET END PARTS

The following part numbers are the pump models with liquid end code KTCJ in the model ${\sf EXAMPLE}: {\sf LB02SA-KTCJ-XXX}$

Use the fourth digit in the model number from your pump to identify the part **EXAMPLE MODEL:**

Position		1	2	3	4	5	6	-	7	8	9	10	-	11	12	13
Model:	l		В	0	2	S	А	-	Κ	Т	С	J	-	Х	Х	Х

For example the pump head (ITEM #1) for this pump would be: Part Number: L0200900-PVD



PART NUMBER	QTY	DIGIT IN POSITION NUMBER FOUR OF THE MODEL NUMBER				
ITEM NO. 1: PUI	NP HE	EAD (PVD)				
L0200900-PVD	1	2				
L0201000-PVD	1	3				
ITEM NO. 2: DIA	PHRA	GM				
L0300900-THY	1	2				
L0301000-THY	1	3				
ITEM NO. 3: DEF	FLEC	TION PLATE				
L2100200-FPP	1	2				
L2100300-FPP	1	3				
ITEM NO. 5: SHI	M (0-2	2 REQUIRED)				
L9901200-BRS	0-2	ANY DIGIT				
		P HEAD SCREWS AND WASHERS S AND WASHERS)				
L3900200-000	1	2 OR 3				
ITEM NO. 9: SUG	OITC	N VALVE				
L3101TCJ-PVD	1	ANY DIGIT				
ITEM NO. 10: DI	SCHA	RGE VALVE				
L3201TCJ-PVD	1	ANY DIGIT				
ITEM NO. 11: BL	EED	VALVE				
L3300T0J-PVD	1	ANY DIGIT				
ITEM NO. 12: FC	οτ ν	ALVE/STRAINER				
J60716	1	ANY DIGIT				
ITEM NO. 13: IN	JECT	ION VALVE				
J61020	1	ANY DIGIT				
REPLACEMENT	FUSE	S				
L9707300-000	1	E* SERIES AND E SERIES PUMPS WITH FUSE HOLDER				
L9711200-000	1	A*, C, C* AND E SERIES PUMPS WITH PC BOARD MOUNTED FUSE				
L9704700-000	1	SERIES E-DC PUMPS				
L9700700-250	1	SERIES MP PUMP-CIRCUIT				

Model	L B 0 2 S A -	КТСЈ	- X X X
KOPkit Number	2	КТСЈ	= K2K

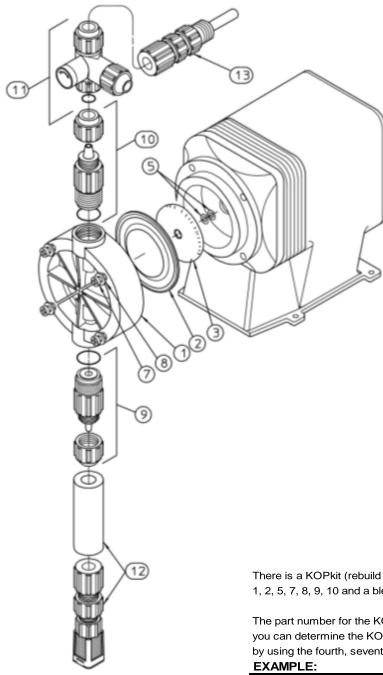
KVT1 WET END PARTS The following part numbers are the pump models with liquid end code KVT1 in the model EXAMPLE: LMA2TA-KVT1-XXX

Use the fourth digit in the model number from your pump to identify the part numbers below

EXAMPLE MODEL:

Position	1	2	3	4	5	6	-	7	8	9	10	-	11	12	13
Model:	L	Μ	А	2	Т	Α	-	Κ	V	Т	1	-	Х	Х	Х

For example the pump head (ITEM #1) for this pump would be: Part Number: L0200900-PVD



PART NUMBER	QTY	DIGIT IN POSITION NUMBER FOUR OF THE MODEL NUMBER
ITEM NO. 1: PU	MP HE	EAD (PVD)
L0200900-PVD	1	2
L0200300-PVD	1	3
L0200400-PVD	1	4
ITEM NO. 2: DIA	PHRA	AGM
L0300900-THY	1	2
L0301000-THY	1	3
L0301100-THY	1	4
ITEM NO. 3: DE	FLEC ⁻	TION PLATE
L2100200-FPP	1	2
L2100300-FPP	1	3
L2100400-FPP	1	4
ITEM NO. 5: SH	IM (0-2	2 REQUIRED)
L9901200-BRS	0-2	ANY DIGIT
ITEM NO 7 & 8.	PUM	P HEAD SCREWS AND WASHERS
		S AND WASHERS)
KIT (CONTAINS	BOLT 1	S AND WASHERS) 2, 3 OR 4
KIT (CONTAINS L3900200-000 ITEM NO. 9: SU L3101VT1-PVD	BOLT 1 CTION 1	S AND WASHERS) 2, 3 OR 4 N VALVE ANY DIGIT
KIT (CONTAINS L3900200-000 ITEM NO. 9: SU	BOLT 1 CTION 1	S AND WASHERS) 2, 3 OR 4 N VALVE ANY DIGIT
KIT (CONTAINS L3900200-000 ITEM NO. 9: SU L3101VT1-PVD ITEM NO. 10: D L3201VT1-PVD	BOLT 1 CTION 1 ISCHA 1	S AND WASHERS) 2, 3 OR 4 VALVE ANY DIGIT RGE VALVE ANY DIGIT
KIT (CONTAINS L3900200-000 ITEM NO. 9: SU L3101VT1-PVD ITEM NO. 10: D	BOLT 1 CTION 1 ISCHA 1	S AND WASHERS) 2, 3 OR 4 VALVE ANY DIGIT RGE VALVE ANY DIGIT
KIT (CONTAINS L3900200-000 ITEM NO. 9: SU L3101VT1-PVD ITEM NO. 10: D L3201VT1-PVD	BOLT 1 CTION 1 ISCHA 1	S AND WASHERS) 2, 3 OR 4 VALVE ANY DIGIT RGE VALVE ANY DIGIT
KIT (CONTAINS L3900200-000 ITEM NO. 9: SU L3101VT1-PVD ITEM NO. 10: DI L3201VT1-PVD ITEM NO. 11: BI L3300V01-PVD	BOLT 1 CTION ISCHA 1 LEED 1	S AND WASHERS) 2, 3 OR 4 N VALVE ANY DIGIT RGE VALVE ANY DIGIT VALVE
KIT (CONTAINS L3900200-000 ITEM NO. 9: SU L3101VT1-PVD ITEM NO. 10: DI L3201VT1-PVD ITEM NO. 11: BI L3300V01-PVD ITEM NO. 12: F(J60721	BOLT 1 CTION ISCHA ISCHA LEED 1 DOT V	S AND WASHERS) 2, 3 OR 4 VALVE ANY DIGIT RGE VALVE ANY DIGIT VALVE ANY DIGIT VALVE ANY DIGIT ANY DIGIT ANY DIGIT
KIT (CONTAINS L3900200-000 ITEM NO. 9: SU L3101VT1-PVD ITEM NO. 10: DI L3201VT1-PVD ITEM NO. 11: BI L3300V01-PVD ITEM NO. 12: F(BOLT 1 CTION ISCHA ISCHA LEED 1 DOT V	S AND WASHERS) 2, 3 OR 4 VALVE ANY DIGIT RGE VALVE ANY DIGIT VALVE ANY DIGIT ANY DIGIT ANY DIGIT ANY DIGIT
KIT (CONTAINS L3900200-000 ITEM NO. 9: SU L3101VT1-PVD ITEM NO. 10: DI L3201VT1-PVD ITEM NO. 11: BI L3300V01-PVD ITEM NO. 12: F(J60721	BOLT 1 CTION ISCHA ISCHA LEED 1 DOT V	S AND WASHERS) 2, 3 OR 4 VALVE ANY DIGIT RGE VALVE ANY DIGIT VALVE ANY DIGIT VALVE ANY DIGIT ANY DIGIT ANY DIGIT
KIT (CONTAINS L3900200-000 ITEM NO. 9: SU L3101VT1-PVD ITEM NO. 10: D L3201VT1-PVD ITEM NO. 11: B L3300V01-PVD ITEM NO. 12: FC J60721 ITEM NO. 13: IN	BOLT 1 CTION 1 SCHA I SCHA 1 SCHA 1 SCHA 1 SCHA 1 SCHA 1 SCHA 1 JECT 1 JECT 1	S AND WASHERS) 2, 3 OR 4 VALVE ANY DIGIT RGE VALVE ANY DIGIT VALVE ANY DIGIT VALVE ANY DIGIT ION VALVE ANY DIGIT
KIT (CONTAINS L3900200-000 ITEM NO. 9: SU L3101VT1-PVD ITEM NO. 10: D L3201VT1-PVD ITEM NO. 11: B L3300V01-PVD ITEM NO. 12: FC J60721 ITEM NO. 13: IN J61085	BOLT 1 CTION 1 SCHA I SCHA 1 SCHA 1 SCHA 1 SCHA 1 SCHA 1 SCHA 1 JECT 1 JECT 1	S AND WASHERS) 2, 3 OR 4 VALVE ANY DIGIT RGE VALVE ANY DIGIT VALVE ANY DIGIT VALVE ANY DIGIT ION VALVE ANY DIGIT
KIT (CONTAINS L3900200-000 ITEM NO. 9: SU L3101VT1-PVD ITEM NO. 10: D L3201VT1-PVD ITEM NO. 11: B L3300V01-PVD ITEM NO. 12: FC J60721 ITEM NO. 13: IN J61085 REPLACEMENT	BOLT CTION ISCHA ISCHA ISCHA I LEED I LEED I I JECT I JECT I I FUSE	S AND WASHERS)
KIT (CONTAINS L3900200-000 ITEM NO. 9: SU L3101VT1-PVD ITEM NO. 10: D L3201VT1-PVD ITEM NO. 11: B L3300V01-PVD ITEM NO. 12: FC J60721 ITEM NO. 13: IN J61085 REPLACEMENT L9707300-000	BOLT CTION 1 ISCHA ISCHA 1 LEED 1 DOT V 1 JECT 1 FUSE	S AND WASHERS)

There is a KOPkit (rebuild kit) available for your pump that includes items 1, 2, 5, 7, 8, 9, 10 and a bleed valve o-ring

Model LMA2TA-KVT1-XXX
K V T 1 1 1

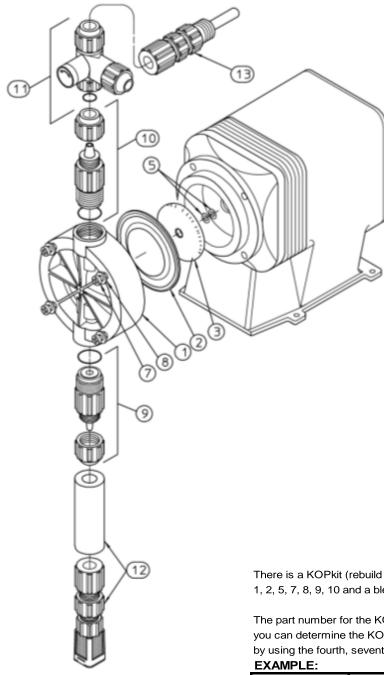
KVC1 WET END PARTS The following part numbers are the pump models with liquid end code KVC1 in the model EXAMPLE: LB02SA-KVC1-XXX

Use the fourth digit in the model number from your pump to identify the part numbers below

EXAMPLE MODEL:

Position	1	2	3	4	5	6	-	7	8	9	10	-	11	12	13
Model:	L	В	0	2	S	А	-	Κ	V	С	1	-	Х	Х	Х

For example the pump head (ITEM #1) for this pump would be: Part Number: L0200900-PVD



PART NUMBER	QTY	DIGIT IN POSITION NUMBER FOUR OF THE MODEL NUMBER
ITEM NO. 1: PU	MP HE	EAD (PVD)
L0200900-PVD	1	2
L0200300-PVD	1	3
L0200400-PVD	1	4
ITEM NO. 2: DIA	PHRA	AGM
L0300900-THY	1	2
L0301000-THY	1	3
L0301100-THY	1	4
ITEM NO. 3: DEF	FLEC	TION PLATE
L2100200-FPP	1	2
L2100300-FPP	1	3
L2100400-FPP	1	4
ITEM NO. 5: SHI	M (0-2	2 REQUIRED)
L9901200-BRS	0-2	ANY DIGIT
		P HEAD SCREWS AND WASHERS S AND WASHERS)
KIT (CONTAINS L3900200-000	BOLT	S AND WASHERS) 2, 3 OR 4
KIT (CONTAINS L3900200-000 ITEM NO. 9: SUO	BOLT 1 CTION	S AND WASHERS) 2, 3 OR 4 N VALVE
KIT (CONTAINS L3900200-000 ITEM NO. 9: SUO L3101VC1-PVD	BOLT 1 CTION	S AND WASHERS) 2, 3 OR 4 N VALVE ANY DIGIT
KIT (CONTAINS L3900200-000 ITEM NO. 9: SU(L3101VC1-PVD ITEM NO. 10: DI	BOLT 1 CTION 1 SCHA	S AND WASHERS) 2, 3 OR 4 N VALVE ANY DIGIT RGE VALVE
KIT (CONTAINS L3900200-000 ITEM NO. 9: SU(L3101VC1-PVD ITEM NO. 10: DI L3201VC1-PVD	BOLT 1 CTION 1 SCHA 1	S AND WASHERS) 2, 3 OR 4 N VALVE ANY DIGIT RGE VALVE ANY DIGIT
KIT (CONTAINS L3900200-000 ITEM NO. 9: SUG L3101VC1-PVD ITEM NO. 10: DIS L3201VC1-PVD ITEM NO. 11: BL	BOLT 1 CTION 1 SCHA 1 EED	S AND WASHERS) 2, 3 OR 4 VALVE ANY DIGIT RGE VALVE ANY DIGIT VALVE
KIT (CONTAINS L3900200-000 ITEM NO. 9: SU(L3101VC1-PVD ITEM NO. 10: DI L3201VC1-PVD ITEM NO. 11: BL L3300V01-PVD	BOLT 1 2 5 5 6 6 7 7 7 7 7 7 7 7 7 7 7 7 7 7 7 7	S AND WASHERS) 2, 3 OR 4 VALVE ANY DIGIT RGE VALVE ANY DIGIT VALVE ANY DIGIT VALVE ANY DIGIT
KIT (CONTAINS L3900200-000 ITEM NO. 9: SU(L3101VC1-PVD ITEM NO. 10: DI L3201VC1-PVD ITEM NO. 11: BL L3300V01-PVD	BOLT 1 2 5 5 6 6 7 7 7 7 7 7 7 7 7 7 7 7 7 7 7 7	S AND WASHERS) 2, 3 OR 4 N VALVE ANY DIGIT RGE VALVE ANY DIGIT VALVE
KIT (CONTAINS L3900200-000 ITEM NO. 9: SU(L3101VC1-PVD ITEM NO. 10: DIS L3201VC1-PVD ITEM NO. 11: BL L3300V01-PVD ITEM NO. 12: FC J60718	BOLT 1 CTION 1 SCHA 1 EED 1 OOT V 1	S AND WASHERS) 2, 3 OR 4 VALVE ANY DIGIT RGE VALVE ANY DIGIT VALVE ANY DIGIT VALVE ANY DIGIT ANY DIGIT
KIT (CONTAINS L3900200-000 ITEM NO. 9: SU(L3101VC1-PVD ITEM NO. 10: DIS L3201VC1-PVD ITEM NO. 11: BL L3300V01-PVD ITEM NO. 12: FC	BOLT 1 CTION 1 SCHA 1 EED 1 OOT V 1	S AND WASHERS) 2, 3 OR 4 VALVE ANY DIGIT ANY DIGIT VALVE ANY DIGIT VALVE ANY DIGIT ON VALVE
KIT (CONTAINS L3900200-000 ITEM NO. 9: SU(L3101VC1-PVD ITEM NO. 10: DIS L3201VC1-PVD ITEM NO. 11: BL L3300V01-PVD ITEM NO. 12: FC J60718 ITEM NO. 13: IN J61088	BOLT 1 CTION 1 SCHA 1 EED 1 DOT V 1 JECT 1	S AND WASHERS) 2, 3 OR 4 VALVE ANY DIGIT ANY DIGIT VALVE ANY DIGIT VALVE ANY DIGIT ION VALVE ANY DIGIT
KIT (CONTAINS L3900200-000 ITEM NO. 9: SU(L3101VC1-PVD ITEM NO. 10: DIS L3201VC1-PVD ITEM NO. 11: BL L3300V01-PVD ITEM NO. 12: FC J60718 ITEM NO. 13: IN	BOLT 1 CTION 1 SCHA 1 EED 1 DOT V 1 JECT 1	S AND WASHERS) 2, 3 OR 4 VALVE ANY DIGIT ANY DIGIT VALVE ANY DIGIT VALVE ANY DIGIT ION VALVE ANY DIGIT
KIT (CONTAINS L3900200-000 ITEM NO. 9: SU(L3101VC1-PVD ITEM NO. 10: DIS L3201VC1-PVD ITEM NO. 11: BL L3300V01-PVD ITEM NO. 12: FC J60718 ITEM NO. 13: IN J61088	BOLT 1 CTION 1 SCHA 1 EED 1 DOT V 1 JECT 1	S AND WASHERS) 2, 3 OR 4 VALVE ANY DIGIT ANY DIGIT VALVE ANY DIGIT VALVE ANY DIGIT ION VALVE ANY DIGIT
KIT (CONTAINS L3900200-000 ITEM NO. 9: SU(L3101VC1-PVD ITEM NO. 10: DIS L3201VC1-PVD ITEM NO. 11: BL L3300V01-PVD ITEM NO. 12: FC J60718 ITEM NO. 13: IN J61088 REPLACEMENT	BOLT 1 CTION 1 SCHA 1 EED 1 DOT V 1 JECT 1 FUSE	S AND WASHERS)
KIT (CONTAINS L3900200-000 ITEM NO. 9: SU(L3101VC1-PVD ITEM NO. 10: DIS L3201VC1-PVD ITEM NO. 11: BL L3300V01-PVD ITEM NO. 12: FC J60718 ITEM NO. 13: IN J61088 REPLACEMENT L9707300-000	BOLT 1 SCHA 1 SCHA 1 EED 1 DOT V 1 JECT 1 FUSE 1	S AND WASHERS)

There is a KOPkit (rebuild kit) available for your pump that includes items 1, 2, 5, 7, 8, 9, 10 and a bleed valve o-ring

				-
Model	L B 0 2 S A -	K V C 1	- X X X	
KOPkit Number	2	K V C 1		= K2KVC1

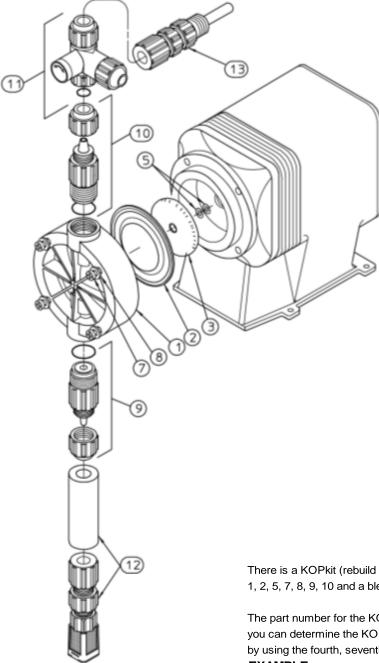
KVCA WET END PARTS The following part numbers are the pump models with liquid end code KVCA in the model EXAMPLE: LPB4SA-KVCA-XXX

Use the fourth digit in the model number from your pump to identify the part numbers below

EXAMPLE MODEL:

Position	12	3	4	5	6	-	7	8	9	10	-	11	12	13
Model:	LP	В	4	S	А	-	Κ	V	С	А	-	Х	Х	Х

For example the pump head (ITEM #1) for this pump would be: Part Number: L0200400-PVD



PART NUMBER	QTY	DIGIT IN POSITION NUMBER FOUR OF THE MODEL NUMBER
ITEM NO. 1: PUI	MP HE	EAD (PVD)
L0200900-PVD	1	2
L0200400-PVD	1	4
ITEM NO. 2: DIA	PHRA	GM
L0300900-THY	1	2
L0301100-THY	1	4
ITEM NO. 3: DEI	FLEC	TION PLATE
L2100200-FPP	1	2
L2100400-FPP	1	4
ITEM NO. 5: SHI	M (0-2	2 REQUIRED)
L9901200-BRS	0-2	ANY DIGIT
		P HEAD SCREWS AND WASHERS 'S AND WASHERS)
L3900200-000	1	2 OR 4
ITEM NO. 9: SU	OTION	N VALVE
L3101VCA-PVD	1	ANY DIGIT
ITEM NO. 10: DI	SCHA	RGE VALVE
L3201VCA-PVD	1	ANY DIGIT
ITEM NO. 11: BL	EED	VALVE
L3300V03-PVD	1	ANY DIGIT
ITEM NO. 12: FC	οτ ν	ALVE/STRAINER
J60730	1	ANY DIGIT
ITEM NO. 13: IN	JECT	ION VALVE
J61086	1	ANY DIGIT
REPLACEMENT	FUSE	S
L9707300-000	1	E+ SERIES AND E SERIES PUMPS WITH FUSE HOLDER
L9711200-000	1	A+, C, C+ AND E SERIES PUMPS WITH PC BOARD MOUNTED FUSE
L9704700-000	1	SERIES E-DC PUMPS
L9700700-250	1	SERIES MP PUMP-CIRCUIT

There is a KOPkit (rebuild kit) available for your pump that includes items 1, 2, 5, 7, 8, 9, 10 and a bleed valve o-ring

EARIVIF LE.					_
Model	LPB	4 S A	- KVCA	- X X X	
KOPkit Number		4	K V C A		= K4KVCA

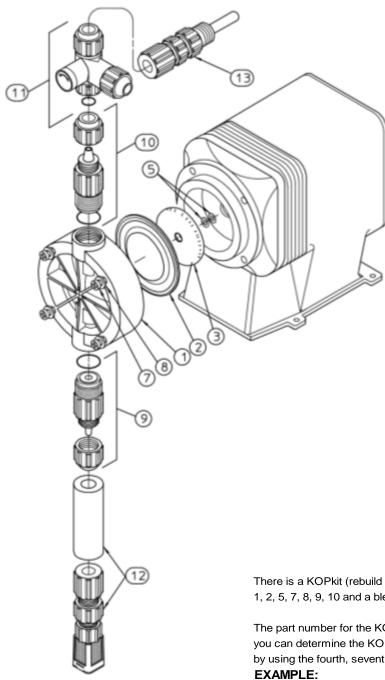
KTH1 WET END PARTS The following part numbers are the pump models with liquid end code KTH1 in the model EXAMPLE: LMB2TA-KTH1-XXX

Use the fourth digit in the model number from your pump to identify the part numbers below

EXAMPLE MODEL:

Position	1	2	3	4	5	6	-	7	8	9	10	-	11	12	13
Model:	L	Μ	В	2	Т	А	-	Κ	Т	Η	1	-	Х	Х	Х

For example the pump head (ITEM #1) for this pump would be: Part Number: L0200900-PVD



ITEM NO. 1: PUMP HEAD (PVD) L0200900-PVD 1 2 L0200300-PVD 1 3 L0200400-PVD 1 4 ITEM NO. 2: DIAPHRAGM 1 4 L0300900-THY 1 2 L0301000-THY 1 2 L0301000-THY 1 4 ITEM NO. 3: DEFLECTION PLATE 1 L2100200-FPP 1 2 L2100300-FPP 1 3 L2100400-FPP 1 4 ITEM NO. 5: SHIM (0-2 REQUIRED) 1 4 L9901200-BRS 0-2 ANY DIGIT ITEM NO. 7 & 8: PUMP HEAD SCREWS AND WASHERS KIT (CONTAINS BOLTS AND WASHERS) L3900200-000 1 2, 3 OR 4 ITEM NO. 9: SUCTION VALVE 1 ANY DIGIT LTEM NO. 10: DISCHARGE VALVE 1 ANY DIGIT LTEM NO. 11: BLEED VALVE 1 ANY DIGIT ITEM NO. 12: FOOT VALVE/STRAINER J60725 1 ANY DIGIT ITEM NO. 13: INJECTION VALVE JANY DIGIT JANY DIGIT	PART NUMBER	QTY	DIGIT IN POSITION NUMBER FOUR OF THE MODEL NUMBER
Locologic 1 3 Lo200300-PVD 1 4 ITEM NO. 2: DIAPHRAGM 1 2 L0300900-THY 1 2 L0301000-THY 1 2 L0301000-THY 1 3 L0301100-THY 1 3 L030100-THY 1 4 ITEM NO. 3: DEFLECTION PLATE 2 L2100200-FPP 1 2 L2100300-FPP 1 4 ITEM NO. 5: SHIM (0-2 REQUIRED) 1 4 L9901200-BRS 0-2 ANY DIGIT ITEM NO. 7 & 8: PUMP HEAD SCREWS AND WASHERS KIT (CONTAINS BOLTS AND WASHERS) L3900200-000 1 2, 3 OR 4 ITEM NO. 9: SUCTION VALVE 1 ANY DIGIT L3201THI-PVD 1 ANY DIGIT ITEM NO. 10: DISCHARGE VALVE 1 ANY DIGIT L3300T01-PVD 1 ANY DIGIT ITEM NO. 12: FOOT VALVE/STRAINER J60725 1 J60725 1 ANY DIGIT ITEM NO. 13: INJECTION VA	ITEM NO. 1: PUI	MP HE	EAD (PVD)
Line Line Line L0200400-PVD 1 4 ITEM NO. 2: DIAPHRAGM L0300900-THY 1 2 L0301000-THY 1 2 L0301000-THY 1 3 L0301100-THY 1 4 1 4 1 ITEM NO. 3: DEFLECTION PLATE L2100200-FPP 1 2 1 2 L2100300-FPP 1 3 1 4 1 1 4 ITEM NO. 5: SHIM (0-2 REQUIRED) 1 4 1 <t< td=""><td>L0200900-PVD</td><td>1</td><td>2</td></t<>	L0200900-PVD	1	2
ITEM NO. 2: DIAPHRAGM L0300900-THY 1 2 L0301000-THY 1 3 L0301100-THY 1 3 L0301100-THY 1 4 ITEM NO. 3: DEFLECTION PLATE 2 L2100200-FPP 1 2 L2100300-FPP 1 3 L2100400-FPP 1 4 ITEM NO. 5: SHIM (0-2 REQUIRED) 1 4 L9901200-BRS 0-2 ANY DIGIT ITEM NO. 7 & 8: PUMP HEAD SCREWS AND WASHERS KIT (CONTAINS BOLT'S AND WASHERS) L3900200-000 1 2, 3 OR 4 ITEM NO. 9: SUCTION VALVE 1 ANY DIGIT L3001TH-PVD 1 ANY DIGIT ITEM NO. 10: DISCHARGE VALVE 1 2300TOI - PVD L3201TH1-PVD 1 ANY DIGIT ITEM NO. 11: BLEED VALVE 1 ANY DIGIT L3300T01-PVD 1 ANY DIGIT ITEM NO. 12: FOOT VALVE/STRAINER J60725 1 J60725 1 ANY DIGIT ITEM NO. 13: INJECTION VALV	L0200300-PVD	1	3
L0300900-THY 1 2 L0301000-THY 1 3 L0301100-THY 1 4 ITEM NO. 3: DEFLECTION PLATE L2100200-FPP 1 2 L2100300-FPP 1 3 L2100300-FPP 1 3 L2100400-FPP 1 4 ITEM NO. 5: SHIM (0-2 REQUIRED) L9901200-BRS 0-2 L9901200-BRS 0-2 ANY DIGIT ITEM NO. 7 & 8: PUMP HEAD SCREWS AND WASHERS KIT (CONTAINS BOLTS AND WASHERS) L3900200-000 1 2, 3 OR 4 ITEM NO. 9: SUCTION VALVE L3101T1H-PVD 1 L3101T1H-PVD 1 ANY DIGIT ITEM NO. 10: DISCHARGE VALVE L3201TH1-PVD 1 L3300T01-PVD 1 ANY DIGIT ITEM NO. 12: FOOT VALVE/STRAINER J60725 1 J60725 1 ANY DIGIT ITEM NO. 13: INJECTION VALVE J61238 1 J61238 1 ANY DIGIT REPLACEMENT FUSES L9707300-000 1	L0200400-PVD	1	4
Logotoon-THY 1 3 Logotoon-THY 1 3 Logotoon-THY 1 4 ITEM NO. 3: DEFLECTION PLATE L2100200-FPP 1 2 L2100300-FPP 1 3 L2100400-FPP 1 4 ITEM NO. 5: SHIM (0-2 REQUIRED) L9901200-BRS 0-2 L9901200-BRS 0-2 ANY DIGIT ITEM NO. 7 & 8: PUMP HEAD SCREWS AND WASHERS KIT (CONTAINS BOLTS AND WASHERS) L3900200-000 1 2, 3 OR 4 ITEM NO. 9: SUCTION VALVE L3101T1H-PVD 1 L3101T1H-PVD 1 ANY DIGIT ITEM NO. 10: DISCHARGE VALVE L3201TH1-PVD 1 L3300T01-PVD 1 ANY DIGIT ITEM NO. 12: FOOT VALVE/STRAINER J60725 1 J60725 1 ANY DIGIT ITEM NO. 13: INJECTION VALVE J61238 1 J61238 1 ANY DIGIT REPLACEMENT FUSES L9707300-000 1	ITEM NO. 2: DIA	PHRA	GM
L0301100-THY 1 4 ITEM NO. 3: DEFLECTION PLATE L2100200-FPP 1 2 L2100300-FPP 1 3 L2100400-FPP 1 4 ITEM NO. 5: SHIM (0-2 REQUIRED) L300100 L9901200-BRS 0-2 ANY DIGIT ITEM NO. 7 & 8: PUMP HEAD SCREWS AND WASHERS KIT (CONTAINS BOLTS AND WASHERS) L3900200-000 1 2, 3 OR 4 ITEM NO. 9: SUCTION VALVE L3001TH-PVD 1 ANY DIGIT ITEM NO. 10: DISCHARGE VALVE L3201TH1-PVD 1 ANY DIGIT ITEM NO. 10: DISCHARGE VALVE L3300T01-PVD 1 ANY DIGIT ITEM NO. 12: FOOT VALVE/STRAINER J60725 1 ANY DIGIT ITEM NO. 13: INJECTION VALVE J61238 1 ANY DIGIT ITEM NO. 13: INJECTION VALVE J61238 1 ANY DIGIT ITEM NO. 13: INJECTION VALVE J61238 1 ANY DIGIT J61238 1 ANY DIGIT E J61238 1 ANY DIGIT IFUSE HOLDER WITH	L0300900-THY	1	2
ITEM NO. 3: DEFLECTION PLATE L2100200-FPP 1 2 L2100300-FPP 1 3 L2100400-FPP 1 4 ITEM NO. 5: SHIM (0-2 REQUIRED) L9901200-BRS 0-2 L9901200-BRS 0-2 ANY DIGIT ITEM NO. 7 & 8: PUMP HEAD SCREWS AND WASHERS KIT (CONTAINS BOLTS AND WASHERS) L3900200-000 1 2, 3 OR 4 ITEM NO. 9: SUCTION VALVE L3101T1H-PVD 1 L3201TH1-PVD 1 ANY DIGIT ITEM NO. 10: DISCHARGE VALVE L3201TH1-PVD 1 L3300T01-PVD 1 ANY DIGIT ITEM NO. 12: FOOT VALVE/STRAINER J60725 1 J60725 1 ANY DIGIT ITEM NO. 13: INJECTION VALVE J61238 1 J61238 1 ANY DIGIT ITEM NO. 13: INJECTION VALVE J61238 1 J9707300-000 1 E+ SERIES AND E SERIES PUMPS WITH FUSE HOLDER	L0301000-THY	1	3
L2100200-FPP 1 2 L2100300-FPP 1 3 L2100400-FPP 1 4 ITEM NO. 5: SHIM (0-2 REQUIRED) 4 L9901200-BRS 0-2 ANY DIGIT ITEM NO. 7 & 8: PUMP HEAD SCREWS AND WASHERS KIT (CONTAINS BOLTS AND WASHERS) L3900200-000 1 2, 3 OR 4 ITEM NO. 9: SUCTION VALVE L3901210 1 ANY DIGIT L3900200-000 1 2, 3 OR 4 1 ITEM NO. 9: SUCTION VALVE L3101T1H-PVD 1 ANY DIGIT ITEM NO. 10: DISCHARGE VALVE L3201TH1-PVD 1 ANY DIGIT ITEM NO. 10: DISCHARGE VALVE L3300T01-PVD 1 ANY DIGIT ITEM NO. 12: FOOT VALVE/STRAINER J60725 1 ANY DIGIT J60725 1 ANY DIGIT I J61238 1 ANY DIGIT REPLACEMENT FUSES L9707300-000 1 E+ SERIES AND E SERIES PUMPS WITH FUSE HOLDER	L0301100-THY	1	4
L2100300-FPP 1 3 L2100400-FPP 1 4 ITEM NO. 5: SHIM (0-2 REQUIRED) 1 4 L9901200-BRS 0-2 ANY DIGIT ITEM NO. 7 & 8: PUMP HEAD SCREWS AND WASHERS KIT (CONTAINS BOLTS AND WASHERS) L3900200-000 1 2, 3 OR 4 ITEM NO. 9: SUCTION VALVE L3101T1H-PVD 1 ANY DIGIT L3201TH1-PVD 1 ANY DIGIT ITEM NO. 10: DISCHARGE VALVE L3201TH1-PVD 1 ANY DIGIT ITEM NO. 11: BLEED VALVE L3300T01-PVD 1 ANY DIGIT ITEM NO. 12: FOOT VALVE/STRAINER J60725 1 ANY DIGIT ITEM NO. 13: INJECTION VALVE J61238 1 ANY DIGIT REPLACEMENT FUSES L9707300-000 1 E+ SERIES AND E SERIES PUMPS WITH FUSE HOLDER	ITEM NO. 3: DEI	FLEC	TION PLATE
L2100400-FPP 1 4 ITEM NO. 5: SHIM (0-2 REQUIRED) L9901200-BRS 0-2 ANY DIGIT ITEM NO. 7 & 8: PUMP HEAD SCREWS AND WASHERS KIT (CONTAINS BOLT'S AND WASHERS) L3900200-000 1 2, 3 OR 4 ITEM NO. 9: SUCTION VALVE L3101T1H-PVD 1 ANY DIGIT ITEM NO. 10: DISCHARGE VALVE L3201TH1-PVD 1 ANY DIGIT ITEM NO. 10: DISCHARGE VALVE L3300T01-PVD 1 ANY DIGIT ITEM NO. 11: BLEED VALVE L3300T01-PVD 1 ANY DIGIT ITEM NO. 12: FOOT VALVE/STRAINER J60725 1 ANY DIGIT J61238 1 ANY DIGIT REPLACEMENT FUSES L9707300-000 1 E+ SERIES AND E SERIES PUMPS WITH FUSE HOLDER	L2100200-FPP	1	2
ITEM NO. 5: SHIM (0-2 REQUIRED) L9901200-BRS 0-2 ANY DIGIT ITEM NO. 7 & 8: PUMP HEAD SCREWS AND WASHERS KIT (CONTAINS BOLTS AND WASHERS) L3900200-000 1 2, 3 OR 4 ITEM NO. 9: SUCTION VALVE L3101T1H-PVD 1 ANY DIGIT ITEM NO. 10: DISCHARGE VALVE L3201TH1-PVD 1 ANY DIGIT ITEM NO. 10: DISCHARGE VALVE L3300T01-PVD 1 ANY DIGIT ITEM NO. 12: FOOT VALVE/STRAINER J60725 1 ANY DIGIT J60725 1 ANY DIGIT ITEM NO. 13: INJECTION VALVE J61238 1 ANY DIGIT Escries AND E SERIES PUMPS WITH FUSE HOLDER	L2100300-FPP	1	3
L9901200-BRS 0-2 ANY DIGIT ITEM NO. 7 & 8: PUMP HEAD SCREWS AND WASHERS KIT (CONTAINS BOLTS AND WASHERS) L3900200-000 1 2, 3 OR 4 ITEM NO. 9: SUCTION VALVE L3101T1H-PVD 1 ANY DIGIT ITEM NO. 10: DISCHARGE VALVE L3201TH1-PVD 1 ANY DIGIT ITEM NO. 10: DISCHARGE VALVE L3201TH1-PVD 1 ANY DIGIT ITEM NO. 11: BLEED VALVE L3300T01-PVD 1 ANY DIGIT ITEM NO. 12: FOOT VALVE/STRAINER J60725 1 ANY DIGIT ITEM NO. 13: INJECTION VALVE J61238 1 ANY DIGIT REPLACEMENT FUSES L9707300-000 1 L9707300-000 1 E+ SERIES AND E SERIES PUMPS WITH FUSE HOLDER	L2100400-FPP	1	4
ITEM NO. 7 & 8: PUMP HEAD SCREWS AND WASHERS KIT (CONTAINS BOLTS AND WASHERS) L3900200-000 1 2, 3 OR 4 ITEM NO. 9: SUCTION VALVE L3101T1H-PVD 1 ANY DIGIT ITEM NO. 10: DISCHARGE VALVE L3201TH1-PVD 1 ANY DIGIT ITEM NO. 10: DISCHARGE VALVE L3201TH1-PVD 1 ANY DIGIT ITEM NO. 11: BLEED VALVE L3300T0-PVD 1 ANY DIGIT ITEM NO. 12: FOOT VALVE/STRAINER J60725 1 ANY DIGIT J60725 1 ANY DIGIT ITEM NO. 13: INJECTION VALVE J61238 1 ANY DIGIT REPLACEMENT FUSES L9707300-000 1 E+ SERIES AND E SERIES PUMPS WITH FUSE HOLDER	ITEM NO. 5: SHI	M (0-2	2 REQUIRED)
KIT (CONTAINS BOLTS AND WASHERS) L3900200-000 1 2, 3 OR 4 ITEM NO. 9: SUCTION VALVE I ANY DIGIT L3101T1H-PVD 1 ANY DIGIT ITEM NO. 10: DISCHARGE VALVE L3201TH1-PVD 1 L3300T01-PVD 1 ANY DIGIT ITEM NO. 12: FOOT VALVE/STRAINER J60725 1 J60725 1 ANY DIGIT ITEM NO. 13: INJECTION VALVE J61238 1 J61238 1 ANY DIGIT REPLACEMENT FUSES L9707300-000 1	L9901200-BRS	0-2	ANY DIGIT
ITEM NO. 9: SUCTION VALVE L3101T1H-PVD 1 ANY DIGIT ITEM NO. 10: DISCHARGE VALVE L3201TH1-PVD 1 ANY DIGIT ITEM NO. 10: DISCHARGE VALVE L3201TH1-PVD 1 ANY DIGIT ITEM NO. 11: BLEED VALVE L3300T01-PVD 1 ANY DIGIT ITEM NO. 12: FOOT VALVE/STRAINER J60725 1 ANY DIGIT ITEM NO. 13: INJECTION VALVE J61238 1 ANY DIGIT REPLACEMENT FUSES E L9707300-000 1 E+ SERIES AND E SERIES PUMPS WITH FUSE HOLDER			
L3101T1H-PVD 1 ANY DIGIT ITEM NO. 10: DISCHARGE VALVE L3201TH1-PVD 1 ANY DIGIT ITEM NO. 11: BLEED VALVE L3300T01-PVD 1 ANY DIGIT ITEM NO. 12: FOOT VALVE/STRAINER J60725 1 ANY DIGIT ITEM NO. 13: INJECTION VALVE J61238 1 ANY DIGIT REPLACEMENT FUSES L9707300-000 1 E+ SERIES AND E SERIES PUMPS WITH FUSE HOLDER			
ITEM NO. 10: DISCHARGE VALVE L3201TH1-PVD 1 ANY DIGIT ITEM NO. 11: BLEED VALVE L3300T01-PVD 1 ANY DIGIT ITEM NO. 12: FOOT VALVE/STRAINER J60725 1 ANY DIGIT ITEM NO. 13: INJECTION VALVE J61238 1 ANY DIGIT REPLACEMENT FUSES L9707300-000 1 E+ SERIES AND E SERIES PUMPS WITH FUSE HOLDER	ITEM NO. 9: SU	CTION	N VALVE
L3201TH1-PVD 1 ANY DIGIT ITEM NO. 11: BLEED VALVE L3300T01-PVD 1 ANY DIGIT ITEM NO. 12: FOOT VALVE/STRAINER J60725 1 ANY DIGIT ITEM NO. 13: INJECTION VALVE J61238 1 ANY DIGIT REPLACEMENT FUSES E L9707300-000 1 E+ SERIES AND E SERIES PUMPS WITH FUSE HOLDER			
ITEM NO. 11: BLEED VALVE L3300T01-PVD 1 ANY DIGIT ITEM NO. 12: FOOT VALVE/STRAINER J60725 1 ANY DIGIT ITEM NO. 13: INJECTION VALVE J61238 1 ANY DIGIT REPLACEMENT FUSES E L9707300-000 1 E+ SERIES AND E SERIES PUMPS WITH FUSE HOLDER	ITEM NO. 10: DI	SCHA	RGE VALVE
L3300T01-PVD 1 ANY DIGIT ITEM NO. 12: FOOT VALVE/STRAINER J60725 1 ANY DIGIT ITEM NO. 13: INJECTION VALVE J61238 1 ANY DIGIT REPLACEMENT FUSES E+ SERIES AND E SERIES PUMPS WITH FUSE HOLDER	L3201TH1-PVD	1	ANY DIGIT
ITEM NO. 12: FOOT VALVE/STRAINER J60725 1 ANY DIGIT ITEM NO. 13: INJECTION VALVE J61238 1 ANY DIGIT REPLACEMENT FUSES E+ SERIES AND E SERIES PUMPS WITH FUSE HOLDER	ITEM NO. 11: BL	EED	VALVE
J60725 1 ANY DIGIT ITEM NO. 13: INJECTION VALVE J61238 1 ANY DIGIT REPLACEMENT FUSES L9707300-000 1 E+ SERIES AND E SERIES PUMPS WITH FUSE HOLDER	L3300T01-PVD	1	ANY DIGIT
ITEM NO. 13: INJECTION VALVE J61238 1 ANY DIGIT REPLACEMENT FUSES E+ SERIES AND E SERIES PUMPS L9707300-000 1 E+ SERIES AND E SERIES PUMPS	ITEM NO. 12: FC	ο το	ALVE/STRAINER
J61238 1 ANY DIGIT REPLACEMENT FUSES E+ SERIES AND E SERIES PUMPS L9707300-000 1 E+ SERIES AND E SERIES PUMPS			
REPLACEMENT FUSES L9707300-000 1 E+ SERIES AND E SERIES PUMPS WITH FUSE HOLDER	ITEM NO. 13: IN	JECT	ION VALVE
L9707300-000 1 E+ SERIES AND E SERIES PUMPS WITH FUSE HOLDER	J61238	1	ANY DIGIT
L9707300-000 1 WITH FUSE HOLDER	REPLACEMENT	FUSE	S
	L9707300-000	1	
L9711200-000 1 A+, C, C+ AND E SERIES PUMPS WITH PC BOARD MOUNTED FUSE	L9711200-000	1	A+, C, C+ AND E SERIES PUMPS WITH PC BOARD MOUNTED FUSE
L9704700-000 1 SERIES E-DC PUMPS	L9704700-000	1	SERIES E-DC PUMPS
L9700700-250 1 SERIES MP PUMP-CIRCUIT	L9700700-250	1	SERIES MP PUMP-CIRCUIT

There is a KOPkit (rebuild kit) available for your pump that includes items 1, 2, 5, 7, 8, 9, 10 and a bleed valve o-ring

EARIVIFLE.					_
Model	LMB	2 T A ·	K T H 1	- X X X	
KOPkit Number		2	K T H 1		= K4KTH1

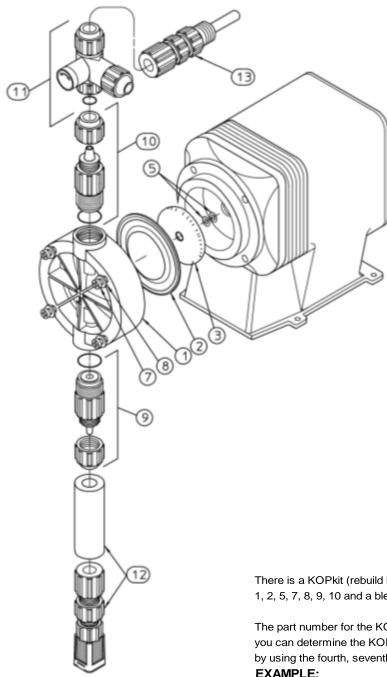
KTHA WET END PARTS The following part numbers are the pump models with liquid end code KTHA in the model EXAMPLE: LPA3MA-KTHA-XXX

Use the fourth digit in the model number from your pump to identify the part numbers below

EXAMPLE MODEL:

Position	1	2	3	4	5	6	-	7	8	9	10	-	11	12	13
Model:	L	Ρ	А	3	М	А	-	Κ	Т	Н	А	-	Х	Х	Х

For example the pump head (ITEM #1) for this pump would be: Part Number: L0200300-PVD



PART NUMBER	QTY	DIGIT IN POSITION NUMBER FOUR OF THE MODEL NUMBER
ITEM NO. 1: PUI	MP HE	EAD (PVD)
L0200900-PVD	1	2
L0200300-PVD	1	3
L0200400-PVD	1	4
ITEM NO. 2: DIA	PHRA	GM
L0300900-THY	1	2
L0301000-THY	1	3
L0301100-THY	1	4
ITEM NO. 3: DEF	FLEC	FION PLATE
L2100200-FPP	1	2
L2100300-FPP	1	3
L2100400-FPP	1	4
ITEM NO. 5: SHI	M (0-2	2 REQUIRED)
L9901200-BRS	0-2	ANY DIGIT
		P HEAD SCREWS AND WASHERS S AND WASHERS)
		-
L3900200-000	1	2, 3 OR 4
L3900200-000		,
		,
ITEM NO. 9: SUG		ANY DIGIT
ITEM NO. 9: SUO L3101THA-PVD		ANY DIGIT
ITEM NO. 9: SUO L3101THA-PVD ITEM NO. 10: DI	CTION 1 SCHA	ANY DIGIT RGE VALVE ANY DIGIT
ITEM NO. 9: SUO L3101THA-PVD ITEM NO. 10: DI L3201THA-PVD	CTION 1 SCHA	ANY DIGIT RGE VALVE ANY DIGIT
ITEM NO. 9: SU(L3101THA-PVD ITEM NO. 10: DI L3201THA-PVD ITEM NO. 11: BL	CTION 1 SCHA 1 EED 1 1	ANY DIGIT RGE VALVE ANY DIGIT VALVE ANY DIGIT
ITEM NO. 9: SU(L3101THA-PVD ITEM NO. 10: DI L3201THA-PVD ITEM NO. 11: BL L3300T03-PVD	CTION 1 SCHA 1 EED 1 1	ANY DIGIT RGE VALVE ANY DIGIT VALVE ANY DIGIT
ITEM NO. 9: SU(L3101THA-PVD ITEM NO. 10: DI L3201THA-PVD ITEM NO. 11: BL L3300T03-PVD ITEM NO. 12: FC	CTION 1 SCHA 1 EED 1 OOT V 1	ANY DIGIT RGE VALVE ANY DIGIT VALVE ANY DIGIT ALVE/STRAINER ANY DIGIT
ITEM NO. 9: SUG L3101THA-PVD ITEM NO. 10: DI L3201THA-PVD ITEM NO. 11: BL L3300T03-PVD ITEM NO. 12: FC J60737	CTION 1 SCHA 1 EED 1 OOT V 1	ANY DIGIT RGE VALVE ANY DIGIT VALVE ANY DIGIT ALVE/STRAINER ANY DIGIT
ITEM NO. 9: SUG L3101THA-PVD ITEM NO. 10: DI L3201THA-PVD ITEM NO. 11: BL L3300T03-PVD ITEM NO. 12: FC J60737 ITEM NO. 13: IN	CTION 1 SCHA EED 1 DOT V 1 JECT	ANY DIGIT RGE VALVE ANY DIGIT VALVE ANY DIGIT ALVE/STRAINER ANY DIGIT ION VALVE ANY DIGIT
ITEM NO. 9: SU(L3101THA-PVD ITEM NO. 10: DI L3201THA-PVD ITEM NO. 11: BL L3300T03-PVD ITEM NO. 12: FC J60737 ITEM NO. 13: IN J61205	CTION 1 SCHA EED 1 DOT V 1 JECT	ANY DIGIT RGE VALVE ANY DIGIT VALVE ANY DIGIT ALVE/STRAINER ANY DIGIT ION VALVE ANY DIGIT
ITEM NO. 9: SUG L3101THA-PVD ITEM NO. 10: DI L3201THA-PVD ITEM NO. 11: BL L3300T03-PVD ITEM NO. 12: FC J60737 ITEM NO. 13: IN J61205 REPLACEMENT	CTION 1 SCHA 1 EED 1 DOT V 1 JECT 1 FUSE	ANY DIGIT RGE VALVE ANY DIGIT VALVE ANY DIGIT ALVE/STRAINER ANY DIGIT ION VALVE ANY DIGIT IS E+ SERIES AND E SERIES PUMPS
ITEM NO. 9: SUG L3101THA-PVD ITEM NO. 10: DI L3201THA-PVD ITEM NO. 11: BL L3300T03-PVD ITEM NO. 12: FC J60737 ITEM NO. 13: IN J61205 REPLACEMENT L9707300-000	CTION SCHA SCHA 1 EED 1 DOT V 1 JECTI 1 FUSE	ANY DIGIT RGE VALVE ANY DIGIT VALVE ANY DIGIT ALVE/STRAINER ANY DIGIT ON VALVE ANY DIGIT S E+ SERIES AND E SERIES PUMPS WITH FUSE HOLDER A+, C, C+ AND E SERIES PUMPS

There is a KOPkit (rebuild kit) available for your pump that includes items 1, 2, 5, 7, 8, 9, 10 and a bleed valve o-ring

EARIVIFLE.								_
Model	LPA	3 M A	- <u>K T H</u>	Α	- X	Х	Х	
KOPkit Number		3	КТН	Α				= K3KTHA

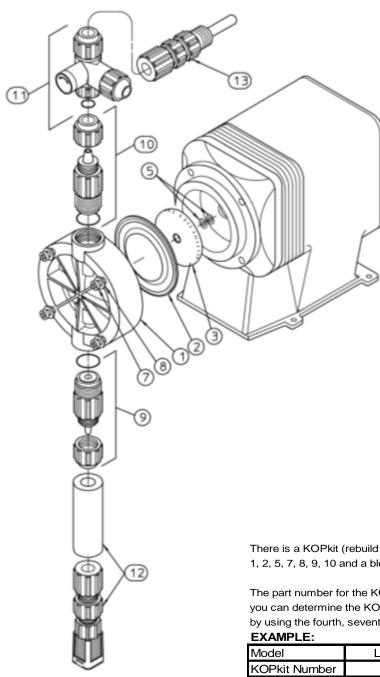
KTT1 WET END PARTS The following part numbers are the pump models with liquid end code KTT1 in the model EXAMPLE: LPA2MA-KTT1-XXX

Use the fourth digit in the model number from your pump to identify the part numbers below

EXAMPLE	MODEL:
---------	--------

Position	1	2	3	4	5	6	-	7	8	9	10	-	11	12	13
Model:	L	Ρ	А	2	М	А	-	Κ	Т	Т	1	-	Х	Х	Х

For example the pump head (ITEM #1) for this pump would be: Part Number: L0200900-PVD



PART NUMBER	QTY	DIGIT IN POSITION NUMBER FOUR OF THE MODEL NUMBER
ITEM NO. 1: PUI	MP HE	EAD (PVD)
L0200900-PVD	1	2
L0200300-PVD	1	3
L0200400-PVD	1	4
ITEM NO. 2: DIA	PHRA	GM
L0300900-THY	1	2
L0301000-THY	1	3
L0301100-THY	1	4
ITEM NO. 3: DEI	FLEC ⁻	TION PLATE
L2100200-FPP	1	2
L2100300-FPP	1	3
L2100400-FPP	1	4
ITEM NO. 5: SHI	M (0-2	2 REQUIRED)
L9901200-BRS	0-2	ANY DIGIT
ITEM NO. 7 & 8:	PUM	P HEAD SCREWS AND WASHERS
KIT (CONTAINS	BOLT	S AND WASHERS)
KIT (CONTAINS L3900200-000	BOLT	2, 3 OR 4
•	1	2, 3 OR 4
L3900200-000	1	2, 3 OR 4
L3900200-000	1 CTION 1	2, 3 OR 4 N VALVE
L3900200-000 ITEM NO. 9: SU L3101TC1-PVD	1 CTION 1	2, 3 OR 4 N VALVE
L3900200-000 ITEM NO. 9: SU L3101TC1-PVD ITEM NO. 10: DI	1 CTION 1 SCHA 1	2, 3 OR 4 N VALVE ANY DIGIT RGE VALVE ANY DIGIT
L3900200-000 ITEM NO. 9: SU(L3101TC1-PVD ITEM NO. 10: DI L3201TC1-PVD	1 CTION 1 SCHA 1	2, 3 OR 4 N VALVE ANY DIGIT RGE VALVE ANY DIGIT
L3900200-000 ITEM NO. 9: SUG L3101TC1-PVD ITEM NO. 10: DI L3201TC1-PVD ITEM NO. 11: BL L3300T01-PVD	1 CTION 1 SCHA 1 EED 1	2, 3 OR 4 N VALVE ANY DIGIT RGE VALVE ANY DIGIT VALVE
L3900200-000 ITEM NO. 9: SUG L3101TC1-PVD ITEM NO. 10: DI L3201TC1-PVD ITEM NO. 11: BL L3300T01-PVD	1 CTION 1 SCHA 1 EED 1	2, 3 OR 4 N VALVE ANY DIGIT RGE VALVE ANY DIGIT VALVE ANY DIGIT
L3900200-000 ITEM NO. 9: SU L3101TC1-PVD ITEM NO. 10: DI L3201TC1-PVD ITEM NO. 11: BL L3300T01-PVD ITEM NO. 12: FC	1 CTION 1 SCHA 1 EED 1 DOT V 1	2, 3 OR 4 N VALVE ANY DIGIT RGE VALVE ANY DIGIT VALVE ANY DIGIT ANY DIGIT
L3900200-000 ITEM NO. 9: SUI L3101TC1-PVD ITEM NO. 10: DI L3201TC1-PVD ITEM NO. 11: BL L3300T01-PVD ITEM NO. 12: FC J60719	1 CTION 1 SCHA 1 EED 1 DOT V 1	2, 3 OR 4 N VALVE ANY DIGIT RGE VALVE ANY DIGIT VALVE ANY DIGIT ANY DIGIT
L3900200-000 ITEM NO. 9: SU L3101TC1-PVD ITEM NO. 10: DI L3201TC1-PVD ITEM NO. 11: BL L3300T01-PVD ITEM NO. 12: FC J60719 ITEM NO. 13: IN	1 CTION 1 SCHA 1 -EED 1 -OOT V 1 JECT 1	2, 3 OR 4 N VALVE ANY DIGIT RGE VALVE ANY DIGIT VALVE ANY DIGIT ALVE/STRAINER ANY DIGIT ION VALVE ANY DIGIT
L3900200-000 ITEM NO. 9: SU(L3101TC1-PVD ITEM NO. 10: DI L3201TC1-PVD ITEM NO. 11: BL L3300T01-PVD ITEM NO. 12: FC J60719 ITEM NO. 13: IN J61026	1 CTION 1 SCHA 1 -EED 1 -OOT V 1 JECT 1	2, 3 OR 4 N VALVE ANY DIGIT RGE VALVE ANY DIGIT VALVE ANY DIGIT ALVE/STRAINER ANY DIGIT ION VALVE ANY DIGIT
L3900200-000 ITEM NO. 9: SU L3101TC1-PVD ITEM NO. 10: DI L3201TC1-PVD ITEM NO. 11: BL L3300T01-PVD ITEM NO. 12: FC J60719 ITEM NO. 13: IN J61026 REPLACEMENT	1 SCHA 1 SCHA 1 EED 1 DOT V 1 JECT 1 FUSE	2, 3 OR 4 N VALVE ANY DIGIT RGE VALVE ANY DIGIT VALVE ANY DIGIT ALVE/STRAINER ANY DIGIT ION VALVE ANY DIGIT S E+ SERIES AND E SERIES PUMPS
L3900200-000 ITEM NO. 9: SU L3101TC1-PVD ITEM NO. 10: DI L3201TC1-PVD ITEM NO. 11: BL L3300T01-PVD ITEM NO. 12: FC J60719 ITEM NO. 13: IN J61026 REPLACEMENT L9707300-000	1 CTION 1 SCHA 1 -EED 1 DOT V 1 JECT 1 FUSE 1	2, 3 OR 4 N VALVE ANY DIGIT RGE VALVE ANY DIGIT VALVE ANY DIGIT ALVE/STRAINER ANY DIGIT ION VALVE ANY DIGIT ION VALVE ANY DIGIT S E+ SERIES AND E SERIES PUMPS WITH FUSE HOLDER A+, C, C+ AND E SERIES PUMPS

There is a KOPkit (rebuild kit) available for your pump that includes items 1, 2, 5, 7, 8, 9, 10 and a bleed valve o-ring

Model	LPA2M	ИА - КТТ 1	- X X X	
KOPkit Number	2	KTT1		= K4KTT1

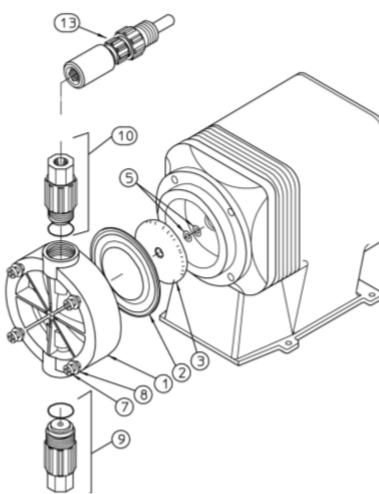
PTC8 WET END PARTS The following part numbers are the pump models with liquid end code PTC8 in the model EXAMPLE: LPH8SA-PTC8-XXX

Use the fourth digit in the model number from your pump to identify the part numbers below

EXAMPLE N	MODEL:
-----------	--------

Position	1	2	3	4	5	6	-	7	8	9	10	-	11	12	13
Model:	L	Ρ	Н	8	S	А	-	Ρ	Т	С	8	-	Х	Х	Х

For example the pump head (ITEM #1) for this pump would be: Part Number: L0200800-PPL



PART NUMBER	QTY	DIGIT IN POSITION NUMBER FOUR OF THE MODEL NUMBER
ITEM NO. 1: PU	ИР НЕ	EAD (FPP)
L0200300-FPP	1	3
L0200400-FPP	1	4
L0200500-FPP	1	5
L0200600-FPP	1	6
L0200700-FPP	1	7
L0200800-PPL	1	8
ITEM NO. 2: DIA	PHRA	GM
L0301000-THY	1	3
L0301100-THY	1	4
L0301200-THY	1	5
L0301300-THY	1	6
L0301400-THY	1	7
L0301600-THY	1	8
ITEM NO. 3: DEF	FLEC	FION PLATE
L2100300-FPP	1	3
L2100400-FPP	1	4
L2100500-FPP	1	5
L2100600-FPP	1	6
L2100700-FPP	1	7
NOT USED	1	8
ITEM NO. 5: SHI	M (0-2	2 REQUIRED)
L9901200-BRS	0-2	ANY DIGIT
		P HEAD SCREWS AND WASHERS
•		S AND WASHERS)
L3900200-000	1	3 OR 4
L3900300-000	1	5, 6 OR 7
L3900600-000	1	8
ITEM NO. 9: SUC		
L3101TC87-FPP	1	
	l	
L3201TC8-FPP		
ITEM NO. 11: BL	EED	VALVE
NO BLEED VALVE		
NO FOOT VALVE		ALVE/STRAINER
ITEM NO. 13: IN	IFCT	
J41906 REPLACEMENT		
L9707300-000	1	E+ SERIES AND E SERIES PUMPS WITH FUSE HOLDER
L9711200-000	1	A+, C, C+ AND E SERIES PUMPS WITH PC BOARD MOUNTED FUSE
L9704700-000	1	SERIES E-DC PUMPS
L9700700-250	1	SERIES MP PUMP-CIRCUIT
20.00100 200		

There is a KOPkit (rebuild kit) available for your pump that includes items 1, 2, 5, 7, 8, 9, 10 and a bleed valve o-ring

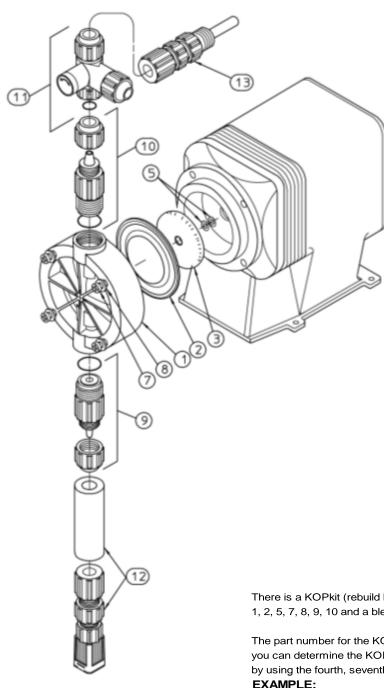
Model	L	Ρ	Н	8	S	А	-	Ρ	Т	С	8	-	Х	Х	Х
KOPkit Number				8				Ρ	Т	С	8				

KTT3 WET END PARTS The following part numbers are the pump models with liquid end code KTT3 in the model EXAMPLE: LPH7EA-KTT3-XXX

Use the fourth digit in the model number from your pump to identify the part numbers below

Position	123	4	56	-	7	8	9	10	-	11	12	13
Model:	LPH	7	ΕA	-	Κ	Т	Т	3	-	Х	Х	Х

For example the pump head (ITEM #1) for this pump would be: Part Number: L0200700-PVD



PART NUMBER	QTY	DIGIT IN POSITION NUMBER
ITEM NO. 1: PUI		FOUR OF THE MODEL NUMBER
L0200400-PVD		4
	1	
L0200500-PVD		5
L0200600-PVD	1	6
L0200700-PVD	1	7
ITEM NO. 2: DIA		
L0301100-THY	1	4
L0301200-THY	1	5
L0301300-THY	1	6
L0301400-THY	1	7
ITEM NO. 3: DEI		
L2100400-FPP	1	4
L2100500-FPP	1	5
L2100600-FPP	1	6
L2100700-FPP	1	7
ITEM NO. 5: SHI	M (0-2	2 REQUIRED)
L9901200-BRS	0-2	ANY DIGIT
		P HEAD SCREWS AND WASHERS 'S AND WASHERS)
L3900200-000	1	2, 3 OR 4
L3900300-000	1	5, 6 OR 7
ITEM NO. 9: SU		,
L3101TT3-PVD	1	ANY DIGIT
ITEM NO. 10: DI	SCHA	RGE VALVE
L3201TT3-PVD	1	ANY DIGIT
ITEM NO. 11: BL	EED	
L3300T03-PVD	1	ANY DIGIT
ITEM NO. 12: FC	от и	ALVE/STRAINER
J60731	1	ANY DIGIT
ITEM NO. 13: IN	JECT	ION VALVE
J61073	1	ANY DIGIT
REPLACEMENT	FUSE	S
L9707300-000	1	E+ SERIES AND E SERIES PUMPS WITH FUSE HOLDER
L9711200-000	1	A+, C, C+ AND E SERIES PUMPS WITH PC BOARD MOUNTED FUSE
L9704700-000	1	SERIES E-DC PUMPS
L9700700-250	1	SERIES MP PUMP-CIRCUIT

There is a KOPkit (rebuild kit) available for your pump that includes items 1, 2, 5, 7, 8, 9, 10 and a bleed valve o-ring

Model	LPH	7 E A -	КТТЗ	- X X X
KOPkit Number		7	КТТЗ	

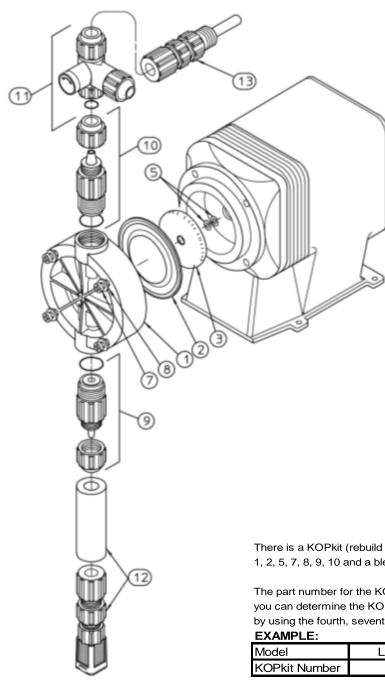
PHC1 WET END PARTS The following part numbers are the pump models with liquid end code PHC1 in the model EXAMPLE: LB64SA-PHC1-XXX

Use the fourth digit in the model number from your pump to identify the part numbers below

EXAMPLE MODEL:

Position	1	2	3	4	5	6	-	7	8	9	10	-	11	12	13
Model:	L	В	6	4	S	А	-	Ρ	Н	С	1	-	Х	Х	Х

For example the pump head (ITEM #1) for this pump would be: Part Number: L0200400-FPP



PART NUMBER	QTY	DIGIT IN POSITION NUMBER FOUR OF THE MODEL NUMBER
ITEM NO. 1: PUI	MP HE	EAD (FPP)
L0200900-FPP	1	2
L0200300-FPP	1	3
L0200400-FPP	1	4
ITEM NO. 2: DIA	PHRA	GM
L0300900-THY	1	2
L0301000-THY	1	3
L0301100-THY	1	4
ITEM NO. 3: DEI	FLEC	TION PLATE
L2100200-FPP	1	2
L2100300-FPP	1	3
L2100400-FPP	1	4
ITEM NO. 5: SHI	M (0-2	2 REQUIRED)
L9901200-BRS	0-2	ANY DIGIT
ITEM NO. 7 & 8:		P HEAD SCREWS AND WASHERS
_		S AND WASHERS)
L3900200-000	1	2, 3 OR 4
L3900200-000 ITEM NO. 9: SU		2, 3 OR 4
L3900200-000 ITEM NO. 9: SUO L3101HC1-FPP	1 C TION 1	2, 3 OR 4 N VALVE ANY DIGIT
L3900200-000 ITEM NO. 9: SUO L3101HC1-FPP ITEM NO. 10: DI	1 CTION 1 SCHA	2, 3 OR 4 N VALVE ANY DIGIT RGE VALVE
L3900200-000 ITEM NO. 9: SU(L3101HC1-FPP ITEM NO. 10: DI L3201HC1-FPP	1 CTION 1 SCHA 1	2, 3 OR 4 N VALVE ANY DIGIT RGE VALVE ANY DIGIT
L3900200-000 ITEM NO. 9: SU(L3101HC1-FPP ITEM NO. 10: DI L3201HC1-FPP ITEM NO. 11: BL	1 CTION 1 SCHA 1 EED	2, 3 OR 4 N VALVE ANY DIGIT RGE VALVE ANY DIGIT VALVE
L3900200-000 ITEM NO. 9: SU(L3101HC1-FPP ITEM NO. 10: DI L3201HC1-FPP ITEM NO. 11: BL L3300H01-FPP	1 CTION 1 SCHA 1 EED 1	2, 3 OR 4 N VALVE ANY DIGIT RGE VALVE ANY DIGIT VALVE ANY DIGIT
L3900200-000 ITEM NO. 9: SU(L3101HC1-FPP ITEM NO. 10: DI L3201HC1-FPP ITEM NO. 11: BL L3300H01-FPP ITEM NO. 12: FC	1 CTION 1 SCHA 1 EED 1	2, 3 OR 4 N VALVE ANY DIGIT RGE VALVE ANY DIGIT VALVE ANY DIGIT ALVE/STRAINER
L3900200-000 ITEM NO. 9: SU(L3101HC1-FPP ITEM NO. 10: DI L3201HC1-FPP ITEM NO. 11: BL L3300H01-FPP ITEM NO. 12: FC J40116	1 CTION 1 SCHA 1 EED 1 DOT V 1	2, 3 OR 4 N VALVE ANY DIGIT RGE VALVE ANY DIGIT VALVE ANY DIGIT ALVE/STRAINER ANY DIGIT
L3900200-000 ITEM NO. 9: SU(L3101HC1-FPP ITEM NO. 10: DI L3201HC1-FPP ITEM NO. 11: BL L3300H01-FPP ITEM NO. 12: FC J40116 ITEM NO. 13: IN	1 CTION 1 SCHA 1 EED 1 DOT V 1	2, 3 OR 4 N VALVE ANY DIGIT RGE VALVE ANY DIGIT VALVE ANY DIGIT ALVE/STRAINER ANY DIGIT ION VALVE
L3900200-000 ITEM NO. 9: SU(L3101HC1-FPP ITEM NO. 10: DI L3201HC1-FPP ITEM NO. 11: BL L3300H01-FPP ITEM NO. 12: FC J40116 ITEM NO. 13: IN J41766	1 CTION 1 SCHA 1 EED 1 DOT V 1 JECT 1	2, 3 OR 4 N VALVE ANY DIGIT RGE VALVE ANY DIGIT VALVE ANY DIGIT ALVE/STRAINER ANY DIGIT ION VALVE ANY DIGIT
L3900200-000 ITEM NO. 9: SU(L3101HC1-FPP ITEM NO. 10: DI L3201HC1-FPP ITEM NO. 11: BL L3300H01-FPP ITEM NO. 12: FC J40116 ITEM NO. 13: IN	1 CTION 1 SCHA 1 EED 1 DOT V 1 JECT 1	2, 3 OR 4 N VALVE ANY DIGIT RGE VALVE ANY DIGIT VALVE ANY DIGIT ANY DIGIT ION VALVE ANY DIGIT S
L3900200-000 ITEM NO. 9: SU(L3101HC1-FPP ITEM NO. 10: DI L3201HC1-FPP ITEM NO. 11: BL L3300H01-FPP ITEM NO. 12: FC J40116 ITEM NO. 13: IN J41766	1 CTION 1 SCHA 1 EED 1 DOT V 1 JECT 1	2, 3 OR 4 N VALVE ANY DIGIT RGE VALVE ANY DIGIT VALVE ANY DIGIT ALVE/STRAINER ANY DIGIT ION VALVE ANY DIGIT
L3900200-000 ITEM NO. 9: SUG L3101HC1-FPP ITEM NO. 10: DI L3201HC1-FPP ITEM NO. 11: BL L3300H01-FPP ITEM NO. 12: FG J40116 ITEM NO. 13: IN J41766 REPLACEMENT	1 CTION 1 SCHA 1 EED 1 DOT V 1 JECT 1 FUSE	2, 3 OR 4 N VALVE ANY DIGIT RGE VALVE ANY DIGIT VALVE ANY DIGIT ALVE/STRAINER ANY DIGIT ION VALVE ANY DIGIT IS E+ SERIES AND E SERIES PUMPS
L3900200-000 ITEM NO. 9: SU(L3101HC1-FPP ITEM NO. 10: DI L3201HC1-FPP ITEM NO. 11: BL L3300H01-FPP ITEM NO. 12: FC J40116 ITEM NO. 13: IN J41766 REPLACEMENT L9707300-000	1 CTION 1 SCHA 1 EED 1 DOT V 1 JECT 1 FUSE 1	2, 3 OR 4 N VALVE ANY DIGIT RGE VALVE ANY DIGIT VALVE ANY DIGIT ALVE/STRAINER ANY DIGIT ION VALVE ANY DIGIT ION VALVE ANY DIGIT S E+ SERIES AND E SERIES PUMPS WITH FUSE HOLDER A+, C, C+ AND E SERIES PUMPS

There is a KOPkit (rebuild kit) available for your pump that includes items 1, 2, 5, 7, 8, 9, 10 and a bleed valve o-ring

Model L B 6 4 S A - P H C 1 - X X X KOPkit Number 4 P H C 1 - X X X																	
KOPkit Number 4 PHC 1	Model		L	В	6	4	S	А	-	Ρ	Н	С	1	-	Х	Х	Х
	KOPkit Num	nber				4				Ρ	Н	С	1				

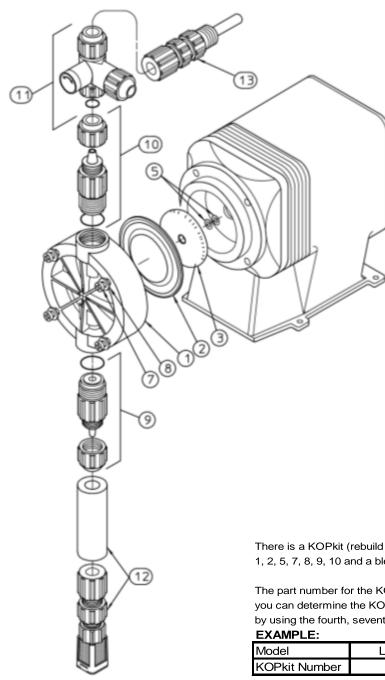
PHCA WET END PARTS The following part numbers are the pump models with liquid end code PHCA in the model EXAMPLE: LPA2SA-PHCA-XXX

Use the fourth digit in the model number from your pump to identify the part numbers below

EXAMPLE MODEL:

Position	1	2 3	3 4	5	6	-	7	8	9	10	-	11	12	13
Model:	L	ΡA	A 2	S	А	-	Ρ	Н	С	А	-	Х	Х	Х

For example the pump head (ITEM #1) for this pump would be: Part Number: L0200400-FPP



PART NUMBER	QTY	DIGIT IN POSITION NUMBER FOUR OF THE MODEL NUMBER
ITEM NO. 1: PU	MP HE	EAD (FPP)
L0200900-FPP	1	2
L0200300-FPP	1	3
L0200400-FPP	1	4
ITEM NO. 2: DIA	PHRA	GM
L0300900-THY	1	2
L0301000-THY	1	3
L0301100-THY	1	4
ITEM NO. 3: DEF	FLEC	TION PLATE
L2100200-FPP	1	2
L2100300-FPP	1	3
L2100400-FPP	1	4
ITEM NO. 5: SHI	M (0-2	2 REQUIRED)
L9901200-BRS	0-2	ANY DIGIT
KIT (CONTAINS	BOLT	S AND WASHERS)
KIT (CONTAINS L3900200-000	BOLT 1	2, 3 OR 4
KIT (CONTAINS L3900200-000 ITEM NO. 9: SUO	BOLT 1 CTION	S AND WASHERS) 2, 3 OR 4 N VALVE
KIT (CONTAINS L3900200-000 ITEM NO. 9: SUO L3101HCA-FPP	BOLT 1 CTION	S AND WASHERS) 2, 3 OR 4 N VALVE ANY DIGIT
KIT (CONTAINS L3900200-000 ITEM NO. 9: SUC L3101HCA-FPP ITEM NO. 10: DI	BOLT 1 CTION	S AND WASHERS) 2, 3 OR 4 VALVE ANY DIGIT RGE VALVE
KIT (CONTAINS L3900200-000 ITEM NO. 9: SUO L3101HCA-FPP	BOLT 1 CTION 1 SCHA 1	S AND WASHERS) 2, 3 OR 4 VALVE ANY DIGIT RGE VALVE ANY DIGIT
KIT (CONTAINS L3900200-000 ITEM NO. 9: SU(L3101HCA-FPP ITEM NO. 10: DI L3201HCA-FPP	BOLT 1 CTION 1 SCHA 1	S AND WASHERS) 2, 3 OR 4 VALVE ANY DIGIT RGE VALVE ANY DIGIT
KIT (CONTAINS L3900200-000 ITEM NO. 9: SUC L3101HCA-FPP ITEM NO. 10: DI L3201HCA-FPP ITEM NO. 11: BL L3300H03-FPP	BOLT 1 2 3 3 3 3 3 3 4 4 3 3 3 4 3 3 3 3 4 3 3 3 3 3 4 3 3 3 3 3 4 3	S AND WASHERS) 2, 3 OR 4 N VALVE ANY DIGIT RGE VALVE ANY DIGIT VALVE
KIT (CONTAINS L3900200-000 ITEM NO. 9: SUC L3101HCA-FPP ITEM NO. 10: DI L3201HCA-FPP ITEM NO. 11: BL L3300H03-FPP	BOLT 1 2 3 3 3 3 3 3 4 4 3 3 3 4 3 3 3 3 4 3 3 3 3 3 4 3 3 3 3 3 4 3	S AND WASHERS) 2, 3 OR 4 N VALVE ANY DIGIT RGE VALVE ANY DIGIT VALVE ANY DIGIT
KIT (CONTAINS L3900200-000 ITEM NO. 9: SUC L3101HCA-FPP ITEM NO. 10: DIS L3201HCA-FPP ITEM NO. 11: BL L3300H03-FPP ITEM NO. 12: FC J40117	BOLT 1 CTION 1 SCHA 1 .EED 1 00T V 1	S AND WASHERS) 2, 3 OR 4 VALVE ANY DIGIT RGE VALVE ANY DIGIT VALVE ANY DIGIT ANY DIGIT ANY DIGIT
KIT (CONTAINS L3900200-000 ITEM NO. 9: SU(L3101HCA-FPP ITEM NO. 10: DIS L3201HCA-FPP ITEM NO. 11: BL L3300H03-FPP ITEM NO. 12: FC	BOLT 1 CTION 1 SCHA 1 .EED 1 00T V 1	S AND WASHERS) 2, 3 OR 4 VALVE ANY DIGIT RGE VALVE ANY DIGIT VALVE ANY DIGIT ANY DIGIT ANY DIGIT
KIT (CONTAINS L3900200-000 ITEM NO. 9: SUO L3101HCA-FPP ITEM NO. 10: DIS L3201HCA-FPP ITEM NO. 11: BL L3300H03-FPP ITEM NO. 12: FO J40117 ITEM NO. 13: IN	BOLT 1 CTION 1 SCHA 1 EED 1 DOT V 1 JECT 1	S AND WASHERS) 2, 3 OR 4 VALVE ANY DIGIT RGE VALVE ANY DIGIT VALVE ANY DIGIT ANY DIGIT ION VALVE ANY DIGIT ION VALVE ANY DIGIT
KIT (CONTAINS L3900200-000 ITEM NO. 9: SU(L3101HCA-FPP ITEM NO. 10: DIS L3201HCA-FPP ITEM NO. 11: BL L3300H03-FPP ITEM NO. 12: FC J40117 ITEM NO. 13: IN J41767	BOLT 1 CTION 1 SCHA 1 EED 1 DOT V 1 JECT 1	S AND WASHERS) 2, 3 OR 4 VALVE ANY DIGIT RGE VALVE ANY DIGIT VALVE ANY DIGIT ANY DIGIT ION VALVE ANY DIGIT ION VALVE ANY DIGIT
KIT (CONTAINS L3900200-000 ITEM NO. 9: SUC L3101HCA-FPP ITEM NO. 10: DI L3201HCA-FPP ITEM NO. 11: BL L3300H03-FPP ITEM NO. 12: FC J40117 ITEM NO. 13: IN J41767 REPLACEMENT	BOLT 1 SCHA 1 EED 1 OOT V 1 JECT 1 FUSE	S AND WASHERS) 2, 3 OR 4 VALVE ANY DIGIT RGE VALVE ANY DIGIT VALVE ANY DIGIT ANY DIGIT ION VALVE ANY DIGIT S E+ SERIES AND E SERIES PUMPS
KIT (CONTAINS L3900200-000 ITEM NO. 9: SUC L3101HCA-FPP ITEM NO. 10: DI L3201HCA-FPP ITEM NO. 11: BL L3300H03-FPP ITEM NO. 12: FC J40117 ITEM NO. 13: IN J41767 REPLACEMENT L9707300-000	BOLT 1 CTION 1 SCHA 1 EED 1 DOT V 1 JECT 1 FUSE 1	S AND WASHERS) 2, 3 OR 4 VALVE ANY DIGIT RGE VALVE ANY DIGIT VALVE ANY DIGIT ANY DIGIT ON VALVE ANY DIGIT E+ SERIES AND E SERIES PUMPS WITH FUSE HOLDER A+, C, C+ AND E SERIES PUMPS

There is a KOPkit (rebuild kit) available for your pump that includes items 1, 2, 5, 7, 8, 9, 10 and a bleed valve o-ring

Model	L	Ρ	А	2	S	А	-	Ρ	Н	С	А	-	Х	Х	Х	
KOPkit Number				2				Ρ	Η	С	А					= K4PHCA

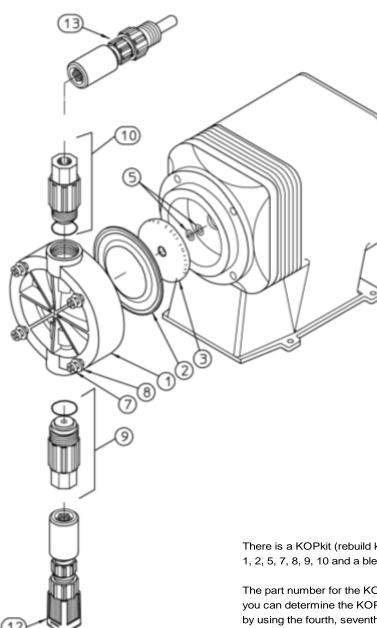
PHC2 WET END PARTS The following part numbers are the pump models with liquid end code PHC2 in the model EXAMPLE: LB64SA-PHC2-XXX

Use the fourth digit in the model number from your pump to identify the part numbers below

EXAMPLE	MODEL
---------	-------

Position	1	2	3	4	5	6	-	7	8	9	10	-	11	12	13
Model:	L	В	6	4	S	А	-	Ρ	Н	С	2	-	Х	Х	Х

For example the pump head (ITEM #1) for this pump would be: Part Number: L0200400-FPP



PART NUMBER	QTY	DIGIT IN POSITION NUMBER FOUR OF THE MODEL NUMBER
ITEM NO. 1: PUI	мр не	
L0200900-FPP	1	2
L0200300-FPP	1	3
L0200400-FPP	1	4
ITEM NO. 2: DIA	PHRA	GM
L0300900-THY	1	2
L0301000-THY	1	3
L0301100-THY	1	4
ITEM NO. 3: DE	FLECT	TION PLATE
L2100200-FPP	1	2
L2100300-FPP	1	3
L2100400-FPP	1	4
ITEM NO. 5: SHI	M (0-2	2 REQUIRED)
L9901200-BRS	0-2	ANY DIGIT
ITEM NO. 7 & 8:	PUMI	P HEAD SCREWS AND WASHERS
KIT (CONTAINS	BOLT	S AND WASHERS)
L3900200-000	1	2, 3 OR 4
ITEM NO. 9: SU	CTION	N VALVE
L3101HC2-FPP	1	ANY DIGIT
ITEM NO. 10: DI	SCHA	RGE VALVE
L3201HC2-FPP	1	ANY DIGIT
ITEM NO. 11: BL	EED	VALVE
NO BLEED VALVE		
ITEM NO. 12: FC	от и	ALVE/STRAINER
J40195	1	ANY DIGIT
ITEM NO. 13: IN	JECT	ION VALVE
J41911	1	ANY DIGIT
REPLACEMENT	FUSE	S
L9707300-000	1	E+ SERIES AND E SERIES PUMPS WITH FUSE HOLDER
L9711200-000	1	A+, C, C + AND E SERIES PUMPS WITH PC BOARD MOUNTED FUSE
L9704700-000	1	SERIES E-DC PUMPS
L9704700-000		

There is a KOPkit (rebuild kit) available for your pump that includes items 1, 2, 5, 7, 8, 9, 10 and a bleed valve o-ring

Model	LB	6 4	S A	-	Ρ	Н	С	2	-	Х	Х	Х	
KOPkit Number		4			Ρ	Н	С	2					= K4PHC2

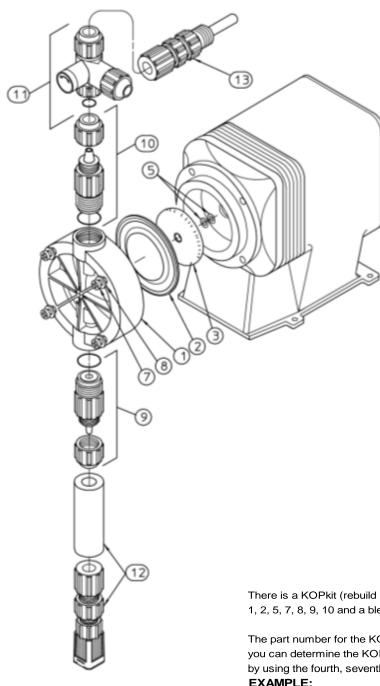
PHC3 WET END PARTS The following part numbers are the pump models with liquid end code PHC3 in the model EXAMPLE: LPH7SA-PHC3-XXX

Use the fourth digit in the model number from your pump to identify the part numbers below

EXAMPLE MODEL:

Position	123	4	56	-	7	8	9	10	-	11	12	13
Model:	LPH	7	S A	-	Ρ	Н	С	3	-	Х	Х	Х

For example the pump head (ITEM #1) for this pump would be: Part Number: L0200700-FFP



PART NUMBER	QTY	DIGIT IN POSITION NUMBER FOUR OF THE MODEL NUMBER
ITEM NO. 1: PUI	NP HE	EAD (FPP)
L0200400-FPP	1	4
L0200500-FPP	1	5
L0200600-FPP	1	6
L0200700-FPP	1	7
ITEM NO. 2: DIA	PHRA	GM
L0301100-THY	1	4
L0301200-THY	1	5
L0301300-THY	1	6
L0301400-THY	1	7
ITEM NO. 3: DEI	FLEC	TION PLATE
L2100400-FPP	1	4
L2100500-FPP	1	5
L2100600-FPP	1	6
L2100700-FPP	1	7
ITEM NO. 5: SHI	M (0-2	2 REQUIRED)
L9901200-BRS	0-2	ANY DIGIT
		P HEAD SCREWS AND WASHERS 'S AND WASHERS)
L3900200-000	1	2, 3 OR 4
L3900300-000	1	5, 6 OR 7
ITEM NO. 9: SUG	OITC	N VALVE
L3101HC3-FPP	1	ANY DIGIT
ITEM NO. 10: DI	SCHA	RGE VALVE
L3201HC3-FPP	1	ANY DIGIT
ITEM NO. 11: BL	EED	VALVE
L3300H03-FPP	1	ANY DIGIT
ITEM NO. 12: FC	от и	ALVE/STRAINER
J40117	1	ANY DIGIT
ITEM NO. 13: IN	JECT	ION VALVE
J41767	1	ANY DIGIT
REPLACEMENT	FUSE	S
L9707300-000	1	E+ SERIES AND E SERIES PUMPS WITH FUSE HOLDER
L9711200-000	1	A+, C, C+ AND E SERIES PUMPS WITH PC BOARD MOUNTED FUSE
L9704700-000	1	SERIES E-DC PUMPS
		SERIES MP PUMP-CIRCUIT

There is a KOPkit (rebuild kit) available for your pump that includes items 1, 2, 5, 7, 8, 9, 10 and a bleed valve o-ring

Model	L	Ρ	Н	7	S	А	-	Ρ	Н	С	3	-	Х	Х	Х	
KOPkit Number				7				Ρ	Н	С	3					= K7PHC3

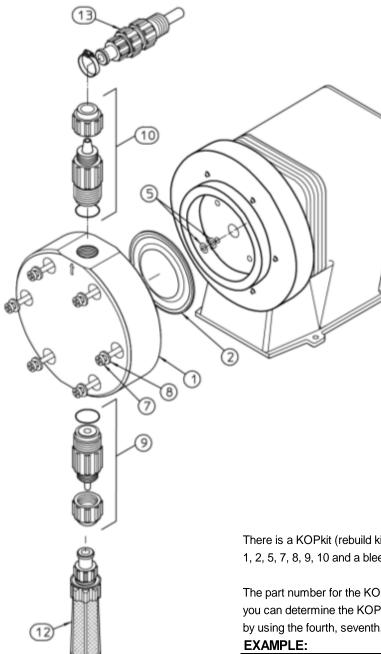
PHCC WET END PARTS The following part numbers are the pump models with liquid end code PHCC in the model EXAMPLE: LPH8SA-PHCC-XXX

Use the fourth digit in the model number from your pump to identify the part numbers below

EXAMPLE MODEL:

Position	1	2	3	4	5	6	-	7	8	9	10	-	11	12	13
Model:	L	Ρ	Η	8	S	А	-	Ρ	Η	С	С	-	Х	Х	Х

For example the pump head (ITEM #1) for this pump would be: Part Number: L0200800-PPL



PART NUMBER	QTY	DIGIT IN POSITION NUMBER FOUR OF THE MODEL NUMBER					
ITEM NO. 1: PUI	MP HE	EAD (FPP)					
L0200800-PPL	1	8					
ITEM NO. 2: DIA	PHRA	GM					
L0301600-THY	1	8					
ITEM NO. 3: DEI	FLEC	TION PLATE					
NONE		8					
ITEM NO. 5: SHI	M (0-2	2 REQUIRED)					
L9901200-BRS	0-2	ANY DIGIT					
		P HEAD SCREWS AND WASHERS 'S AND WASHERS)					
L3900600-000	1	8					
ITEM NO. 9: SU		I VALVE					
L3101HCC-FPP	1	ANY DIGIT					
ITEM NO. 10: DI	SCHA	RGE VALVE					
L3201HCC-FPP	1	ANY DIGIT					
ITEM NO. 11: BL	EED	VALVE					
L3300H03-FPP	1	ANY DIGIT					
ITEM NO. 12: FC	οτ ν	ALVE/STRAINER					
J60503	1	ANY DIGIT					
ITEM NO. 13: IN	JECT	ION VALVE					
J41927	1	ANY DIGIT					
REPLACEMENT	FUSE	S					
L9707300-000	1	E+ SERIES AND E SERIES PUMPS WITH FUSE HOLDER					
L9711200-000	1	A+, C, C+ AND E SERIES PUMPS WITH PC BOARD MOUNTED FUSE					
L9704700-000	1	SERIES E-DC PUMPS					
L9700700-250	1	SERIES MP PUMP-CIRCUIT					

There is a KOPkit (rebuild kit) available for your pump that includes items 1, 2, 5, 7, 8, 9, 10 and a bleed valve o-ring

Model	LPH8SA-PHCC-X	ХХ
KOPkit Number	8 P H C C	= K8PHCC

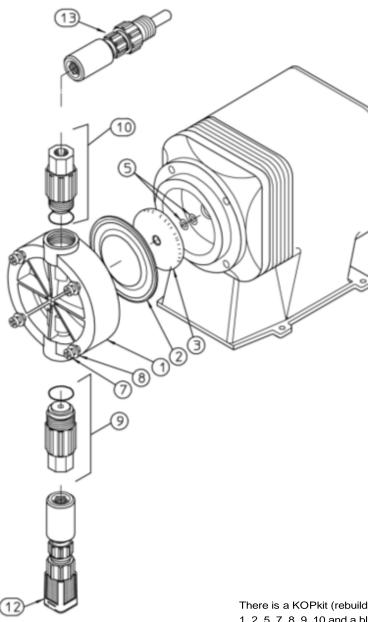
PHC4 WET END PARTS The following part numbers are the pump models with liquid end code PHC4 in the model EXAMPLE: LPH7SA-PHC4-XXX

Use the fourth digit in the model number from your pump to identify the part numbers below

EXAMPL	E MODEL
--------	---------

Position	1	2	3	4	5	6	-	7	8	9	10	-	11	12	13
Model:	L	Ρ	Н	7	S	А	-	Ρ	Н	С	4	-	Х	Х	Х

For example the pump head (ITEM #1) for this pump would be: Part Number: L0200700-FFP



PART NUMBER	QTY	DIGIT IN POSITION NUMBER FOUR OF THE MODEL NUMBER
ITEM NO. 1: PU	MP HE	EAD (FPP)
L0200400-FPP	1	4
L0200500-FPP	1	5
L0200600-FPP	1	6
L0200700-FPP	1	7
ITEM NO. 2: DIA	PHRA	GM
L0301100-THY	1	4
L0301200-THY	1	5
L0301300-THY	1	6
L0301400-THY	1	7
ITEM NO. 3: DE	FLEC	TION PLATE
L2100400-FPP	1	4
L2100500-FPP	1	5
L2100600-FPP	1	6
L2100700-FPP	1	7
ITEM NO. 5: SHI	M (0-2	2 REQUIRED)
L9901200-BRS	0-2	ANY DIGIT
		P HEAD SCREWS AND WASHERS S AND WASHERS)
L3900200-000	1	4
L3900300-000	1	5, 6 OR 7
ITEM NO. 9: SU	CTION	N VALVE
L3101HC4-FPP	1	ANY DIGIT
ITEM NO. 10: DI	SCHA	RGE VALVE
L3201HC4-FPP	1	ANY DIGIT
ITEM NO. 11: BL	EED	VALVE
NO BLEED VLAVE		
ITEM NO. 12: FC	ροτ ν	ALVE/STRAINER
J40195	1	ANY DIGIT
ITEM NO. 13: IN	JECT	ION VALVE
J41911	1	ANY DIGIT
REPLACEMENT	FUSE	S
L9707300-000	1	E+ SERIES AND E SERIES PUMPS WITH FUSE HOLDER
L9711200-000	1	A+, C, C+ AND E SERIES PUMPS WITH PC BOARD MOUNTED FUSE
L9704700-000	1	SERIES E-DC PUMPS

There is a KOPkit (rebuild kit) available for your pump that includes items 1, 2, 5, 7, 8, 9, 10 and a bleed valve o-ring

Model	LPH	7 S A -	PHC4	- X X X
KOPkit Number		7	PHC4	

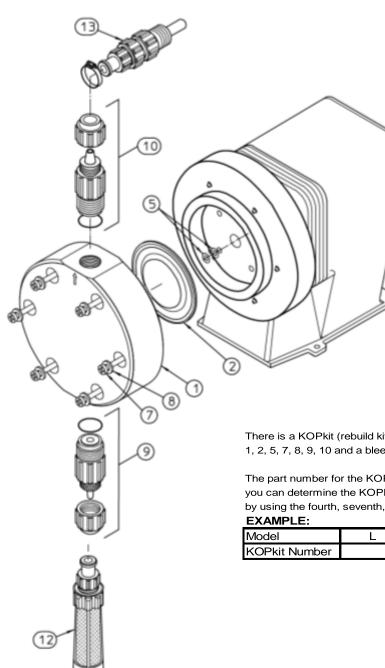
PHCB WET END PARTS The following part numbers are the pump models with liquid end code PHCB in the model EXAMPLE: LPH8SA-PHCB-XXX

Use the fourth digit in the model number from your pump to identify the part numbers below

EXAMPLE MODEL:

Position	1	2	3	4	5	6	-	7	8	9	10	-	11	12	13
Model:	L	Ρ	Н	8	S	А	-	Ρ	Н	С	В	-	Х	Х	Х
	-														

For example the pump head (ITEM #1) for this pump would be: Part Number: L0200800-PPL



PART NUMBER	QTY	DIGIT IN POSITION NUMBER FOUR OF THE MODEL NUMBER
ITEM NO. 1: PUI	ир не	EAD (PPL)
L0200800-PPL	1	8
ITEM NO. 2: DIA	PHRA	GM
L0301600-THY	1	8
ITEM NO. 3: DEI	FLEC	TION PLATE
NOT USED ON THE	SE MO	DDELS
ITEM NO. 5: SHI	M (0-2	2 REQUIRED)
L9901200-BRS	0-2	8
		P HEAD SCREWS AND WASHERS 'S AND WASHERS)
L3900600-000	1	8
ITEM NO. 9: SU	OITC	N VALVE
L3101HCB-FPP	1	8
ITEM NO. 10: DI	SCHA	RGE VALVE
L3201HCB-FPP	1	8
ITEM NO. 11: BL	EED	VALVE
NO BLEED VLAVE		
ITEM NO. 12: FC	οτ ν	ALVE/STRAINER
J60606	1	8
ITEM NO. 13: IN	JECT	ION VALVE
J61152-10P	1	8
REPLACEMENT	FUSE	S
L9707300-000	1	E+ SERIES AND E SERIES PUMPS WITH FUSE HOLDER
L9711200-000	1	A+, C, C+ AND E SERIES PUMPS WITH PC BOARD MOUNTED FUSE
L9704700-000	1	SERIES E-DC PUMPS
L9700700-250	1	SERIES MP PUMP-CIRCUIT

There is a KOPkit (rebuild kit) available for your pump that includes items 1, 2, 5, 7, 8, 9, 10 and a bleed valve o-ring

Model	LPH8SA-PHCB-XXX
KOPkit Number	8 P H C B

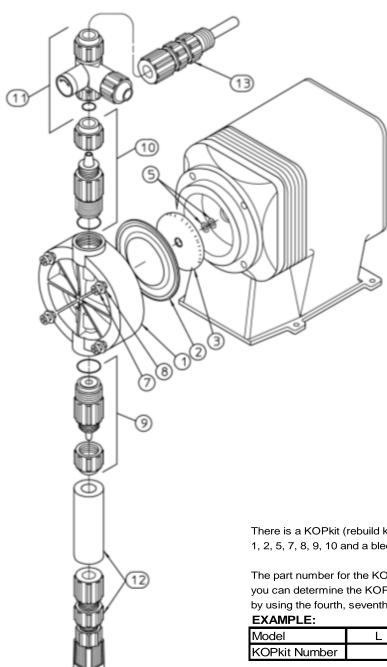
PTC1 WET END PARTS The following part numbers are the pump models with liquid end code PTC1 in the model EXAMPLE: LB64SA-PTC1-XXX

Use the fourth digit in the model number from your pump to identify the part numbers below

EXAMPLE	MODEL:
---------	--------

Position	1	2	3	4	5	6	-	7	8	9	10	-	11	12	13
Model:	L	В	6	4	S	А	-	Ρ	Т	С	1	-	Х	Х	Х

For example the pump head (ITEM #1) for this pump would be: Part Number: L0200400-FPP



PART NUMBER	QTY	DIGIT IN POSITION NUMBER FOUR OF THE MODEL NUMBER
ITEM NO. 1: PU	MP HE	EAD (FPP)
L0200900-FPP	1	2
L0200300-FPP	1	3
L0200400-FPP	1	4
ITEM NO. 2: DIA	PHRA	GM
L0300900-THY	1	2
L0301000-THY	1	3
L0301100-THY	1	4
ITEM NO. 3: DE	FLEC	TION PLATE
L2100200-FPP	1	2
L2100300-FPP	1	3
L2100400-FPP	1	4
ITEM NO. 5: SH	IM (0-2	2 REQUIRED)
L9901200-BRS	0-2	ANY DIGIT
	-	
ITEM NO. 7 & 8:	PUM	P HEAD SCREWS AND WASHERS 'S AND WASHERS)
ITEM NO. 7 & 8:	PUM	
ITEM NO. 7 & 8: KIT (CONTAINS	PUMI BOLT	S AND WASHERS) 2, 3 OR 4
ITEM NO. 7 & 8: KIT (CONTAINS L3900200-000	PUMI BOLT	S AND WASHERS) 2, 3 OR 4
ITEM NO. 7 & 8: KIT (CONTAINS L3900200-000 ITEM NO. 9: SU	PUMI BOLT 1 CTION	S AND WASHERS) 2, 3 OR 4 N VALVE ANY DIGIT
ITEM NO. 7 & 8: KIT (CONTAINS L3900200-000 ITEM NO. 9: SU L3101TC1-FPP ITEM NO. 10: DI L3201TC1-FPP	PUMI BOLT 1 CTION 1 SCHA	S AND WASHERS) 2, 3 OR 4 N VALVE ANY DIGIT RGE VALVE ANY DIGIT
ITEM NO. 7 & 8: KIT (CONTAINS L3900200-000 ITEM NO. 9: SU L3101TC1-FPP ITEM NO. 10: DI	PUMI BOLT 1 CTION 1 SCHA	S AND WASHERS) 2, 3 OR 4 N VALVE ANY DIGIT RGE VALVE ANY DIGIT
ITEM NO. 7 & 8: KIT (CONTAINS L3900200-000 ITEM NO. 9: SU L3101TC1-FPP ITEM NO. 10: DI L3201TC1-FPP ITEM NO. 11: BI L3300T01-FPP	PUMI BOLT 1 CTION 1 SCHA 1 -EED 1	S AND WASHERS) 2, 3 OR 4 VALVE ANY DIGIT RGE VALVE ANY DIGIT VALVE ANY DIGIT
ITEM NO. 7 & 8: KIT (CONTAINS L3900200-000 ITEM NO. 9: SU L3101TC1-FPP ITEM NO. 10: DI L3201TC1-FPP ITEM NO. 11: BI L3300T01-FPP	PUMI BOLT 1 CTION 1 SCHA 1 -EED 1	S AND WASHERS) 2, 3 OR 4 VALVE ANY DIGIT RGE VALVE ANY DIGIT VALVE
ITEM NO. 7 & 8: KIT (CONTAINS L3900200-000 ITEM NO. 9: SU L3101TC1-FPP ITEM NO. 10: DI L3201TC1-FPP ITEM NO. 11: BI L3300T01-FPP	PUMI BOLT 1 CTION 1 SCHA 1 -EED 1	S AND WASHERS) 2, 3 OR 4 VALVE ANY DIGIT RGE VALVE ANY DIGIT VALVE ANY DIGIT
ITEM NO. 7 & 8: KIT (CONTAINS L3900200-000 ITEM NO. 9: SU L3101TC1-FPP ITEM NO. 10: DI L3201TC1-FPP ITEM NO. 11: BI L3300T01-FPP ITEM NO. 12: FG	PUMI BOLT 1 CTION 1 SCHA 1 -EED 1 DOT V	S AND WASHERS) 2, 3 OR 4 VALVE ANY DIGIT RGE VALVE ANY DIGIT VALVE ANY DIGIT ANY DIGIT ALVE/STRAINER ANY DIGIT
ITEM NO. 7 & 8: KIT (CONTAINS L3900200-000 ITEM NO. 9: SU L3101TC1-FPP ITEM NO. 10: DI L3201TC1-FPP ITEM NO. 11: BI L3300T01-FPP ITEM NO. 12: FG J40211	PUMI BOLT 1 CTION 1 SCHA 1 -EED 1 DOT V	S AND WASHERS) 2, 3 OR 4 VALVE ANY DIGIT RGE VALVE ANY DIGIT VALVE ANY DIGIT ANY DIGIT ALVE/STRAINER ANY DIGIT
ITEM NO. 7 & 8: KIT (CONTAINS L3900200-000 ITEM NO. 9: SU L3101TC1-FPP ITEM NO. 10: DI L3201TC1-FPP ITEM NO. 11: BI L3300T01-FPP ITEM NO. 12: FC J40211 ITEM NO. 13: IN	PUMI BOLT 1 CTION 1 SCHA 1 SCHA 1 JECTION 1 JECTION 1 JECTION 1	S AND WASHERS) 2, 3 OR 4 VALVE ANY DIGIT RGE VALVE ANY DIGIT VALVE ANY DIGIT ANY DIGIT ION VALVE ANY DIGIT
ITEM NO. 7 & 8: KIT (CONTAINS L3900200-000 ITEM NO. 9: SU L3101TC1-FPP ITEM NO. 10: DI L3201TC1-FPP ITEM NO. 11: BI L3300T01-FPP ITEM NO. 12: FC J40211 ITEM NO. 13: IN J61098	PUMI BOLT 1 CTION 1 SCHA 1 SCHA 1 JECTION 1 JECTION 1 JECTION 1	S AND WASHERS) 2, 3 OR 4 VALVE ANY DIGIT RGE VALVE ANY DIGIT VALVE ANY DIGIT ANY DIGIT ION VALVE ANY DIGIT
ITEM NO. 7 & 8: KIT (CONTAINS L3900200-000 ITEM NO. 9: SU L3101TC1-FPP ITEM NO. 10: DI L3201TC1-FPP ITEM NO. 11: BI L3300T01-FPP ITEM NO. 12: FC J40211 ITEM NO. 13: IN J61098 REPLACEMENT	PUMI BOLT CTION 1 SCHA 1 -EED 1 DOT V 1 JECT 1 FUSE	S AND WASHERS) 2, 3 OR 4 VALVE ANY DIGIT RGE VALVE ANY DIGIT VALVE ANY DIGIT ANY DIGIT ION VALVE ANY DIGIT S E+ SERIES AND E SERIES PUMPS
ITEM NO. 7 & 8: KIT (CONTAINS) L3900200-000 ITEM NO. 9: SU L3101TC1-FPP ITEM NO. 10: DI L3201TC1-FPP ITEM NO. 11: BI L3300T01-FPP ITEM NO. 12: FO J40211 ITEM NO. 13: IN J61098 REPLACEMENT L9707300-000	PUMI BOLT 1 CTION 1 SCHA 1 EED 1 JECTI JECTI 1 FUSE 1	S AND WASHERS) 2, 3 OR 4 VALVE ANY DIGIT RGE VALVE ANY DIGIT VALVE ANY DIGIT ANY DIGIT ON VALVE ANY DIGIT E+ SERIES AND E SERIES PUMPS WITH FUSE HOLDER A+, C, C+ AND E SERIES PUMPS

There is a KOPkit (rebuild kit) available for your pump that includes items 1, 2, 5, 7, 8, 9, 10 and a bleed valve o-ring

Model	L	В	6	4	S	А	-	Ρ	Т	С	1	-	Х	Х	Х	
KOPkit Number				4				Ρ	Т	С	1					= K4PTC1

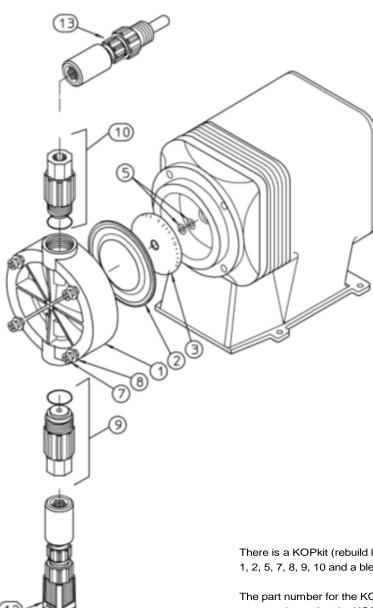
PTC2 WET END PARTS The following part numbers are the pump models with liquid end code PTC2 in the model EXAMPLE: LB64SA-PTC2-XXX

Use the fourth digit in the model number from your pump to identify the part numbers below

EXAMPLE MODEL:

Position	1	2	3	4	5	6	-	7	8	9	10	-	11	12	13
Model:	L	В	6	4	S	А	-	Ρ	Т	С	2	-	Х	Х	Х

For example the pump head (ITEM #1) for this pump would be: Part Number: L0200400-FPP



PART NUMBER	QTY	DIGIT IN POSITION NUMBER FOUR OF THE MODEL NUMBER
ITEM NO. 1: PUI	MP H	EAD (FPP)
L0200900-FPP	1	2
L0200300-FPP	1	3
L0200400-FPP	1	4
ITEM NO. 2: DIA	PHRA	GM
L0300900-THY	1	2
L0301000-THY	1	3
L0301100-THY	1	4
ITEM NO. 3: DEI	FLEC	TION PLATE
L2100200-FPP	1	2
L2100300-FPP	1	3
L2100400-FPP	1	4
ITEM NO. 5: SHI	M (0-2	2 REQUIRED)
L9901200-BRS	0-2	ANY DIGIT
ITEM NO. 7 & 8: KIT (CONTAINS		P HEAD SCREWS AND WASHERS S AND WASHERS)
	-	• • • • • • • • • • • • • • • • • • • •
L3900200-000	1	2, 3 OR 4
	1	2, 3 OR 4
L3900200-000 ITEM NO. 9: SU L3101TC2-FPP	1 CTION 1	2, 3 OR 4 N VALVE ANY DIGIT
L3900200-000	1 CTION 1	2, 3 OR 4 N VALVE ANY DIGIT
L3900200-000 ITEM NO. 9: SU L3101TC2-FPP	1 CTION 1	2, 3 OR 4 N VALVE ANY DIGIT
L3900200-000 ITEM NO. 9: SU L3101TC2-FPP ITEM NO. 10: DI	1 CTION 1 SCHA 1	2, 3 OR 4 N VALVE ANY DIGIT RGE VALVE ANY DIGIT
L3900200-000 ITEM NO. 9: SUG L3101TC2-FPP ITEM NO. 10: DI L3201TC2-FPP ITEM NO. 11: BL NO BLEED VALVE	1 CTION 1 SCHA 1 LEED	2, 3 OR 4 N VALVE ANY DIGIT RGE VALVE ANY DIGIT VALVE
L3900200-000 ITEM NO. 9: SUG L3101TC2-FPP ITEM NO. 10: DI L3201TC2-FPP ITEM NO. 11: BL NO BLEED VALVE	1 CTION 1 SCHA 1 LEED	2, 3 OR 4 N VALVE ANY DIGIT RGE VALVE ANY DIGIT
L3900200-000 ITEM NO. 9: SUG L3101TC2-FPP ITEM NO. 10: DI L3201TC2-FPP ITEM NO. 11: BL NO BLEED VALVE ITEM NO. 12: FC J40179	1 CTION 1 SCHA 1 -EED OOT V	2, 3 OR 4 N VALVE ANY DIGIT RGE VALVE ANY DIGIT VALVE ANY DIGIT
L3900200-000 ITEM NO. 9: SUG L3101TC2-FPP ITEM NO. 10: DI L3201TC2-FPP ITEM NO. 11: BL NO BLEED VALVE ITEM NO. 12: FC	1 CTION 1 SCHA 1 -EED OOT V	2, 3 OR 4 N VALVE ANY DIGIT RGE VALVE ANY DIGIT VALVE ANY DIGIT
L3900200-000 ITEM NO. 9: SUG L3101TC2-FPP ITEM NO. 10: DI L3201TC2-FPP ITEM NO. 11: BL NO BLEED VALVE ITEM NO. 12: FC J40179	1 CTION 1 SCHA 1 -EED OOT V	2, 3 OR 4 N VALVE ANY DIGIT RGE VALVE ANY DIGIT VALVE ANY DIGIT
L3900200-000 ITEM NO. 9: SUG L3101TC2-FPP ITEM NO. 10: DI L3201TC2-FPP ITEM NO. 11: BL NO BLEED VALVE ITEM NO. 12: FC J40179 ITEM NO. 13: IN	1 CTION 1 SCHA 1 EED DOT V 1 JECT 1	2, 3 OR 4 N VALVE ANY DIGIT RGE VALVE ANY DIGIT VALVE VALVE ANY DIGIT ION VALVE ANY DIGIT
L3900200-000 ITEM NO. 9: SU(L3101TC2-FPP ITEM NO. 10: DI L3201TC2-FPP ITEM NO. 11: BL NO BLEED VALVE ITEM NO. 12: FC J40179 ITEM NO. 13: IN J41944	1 CTION 1 SCHA 1 EED DOT V 1 JECT 1	2, 3 OR 4 N VALVE ANY DIGIT RGE VALVE ANY DIGIT VALVE ANY DIGIT ION VALVE ANY DIGIT
L3900200-000 ITEM NO. 9: SUG L3101TC2-FPP ITEM NO. 10: DI L3201TC2-FPP ITEM NO. 11: BL NO BLEED VALVE ITEM NO. 12: FC J40179 ITEM NO. 13: IN J41944 REPLACEMENT	1 CTION 1 SCHA 1 -EED DOT V 1 JECT 1 FUSE	2, 3 OR 4 N VALVE ANY DIGIT RGE VALVE ANY DIGIT VALVE VALVE ANY DIGIT ION VALVE ANY DIGIT ION VALVE ANY DIGIT E+ SERIES AND E SERIES PUMPS
L3900200-000 ITEM NO. 9: SUG L3101TC2-FPP ITEM NO. 10: DI L3201TC2-FPP ITEM NO. 11: BL NO BLEED VALVE ITEM NO. 12: FC J40179 ITEM NO. 13: IN J41944 REPLACEMENT L9707300-000	1 CTION 1 SCHA 1 -EED DOT V 1 JECT 1 FUSE 1	2, 3 OR 4 N VALVE ANY DIGIT RGE VALVE ANY DIGIT VALVE ANY DIGIT ION VALVE ANY DIGIT ION VALVE ANY DIGIT S E+ SERIES AND E SERIES PUMPS WITH FUSE HOLDER A+, C, C+ AND E SERIES PUMPS

There is a KOPkit (rebuild kit) available for your pump that includes items 1, 2, 5, 7, 8, 9, 10 and a bleed valve o-ring

Model	L	В	6	4	S	А	-	Ρ	Т	С	2	-	Х	Х	Х	
KOPkit Number				4				Ρ	Т	С	2					= K4PTC2

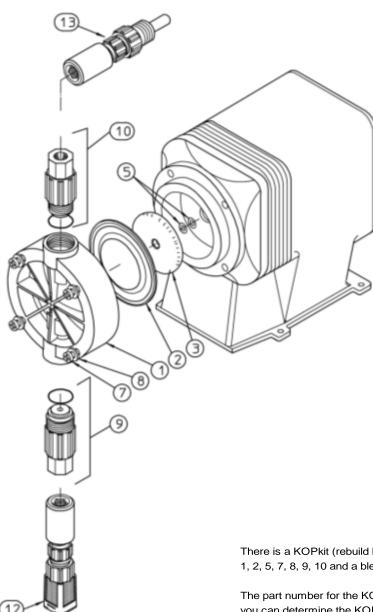
PTCG WET END PARTS The following part numbers are the pump models with liquid end code PTCG in the model EXAMPLE: LPB2SA-PTCG-XXX

Use the fourth digit in the model number from your pump to identify the part numbers below

EXAMPLE MODEL:

Position	1	2	3	4	5	6	-	7	8	9	10	-	11	12	13
Model:	L	Ρ	В	2	S	А	-	Ρ	Т	С	G	-	Х	Х	Х

For example the pump head (ITEM #1) for this pump would be: Part Number: L0200900-FPP



PART NUMBER	ατγ	DIGIT IN POSITION NUMBER
		FOUR OF THE MODEL NUMBER
ITEM NO. 1: PU	1	
L0200900-FPP	1	2
L0200300-FPP	1	3
L0200400-FPP	1	4
ITEM NO. 2: DI	APHRA	AGM
L0300900-THY	1	2
L0301000-THY	1	3
L0301100-THY	1	4
ITEM NO. 3: DE	FLEC	TION PLATE
L2100200-FPP	1	2
L2100300-FPP	1	3
L2100400-FPP	1	4
ITEM NO. 5: SH	IIM (0-2	2 REQUIRED)
L9901200-BRS	0-2	ANY DIGIT
ITEM NO. 7 & 8	: PUM	P HEAD SCREWS AND WASHERS
KIT (CONTAINS	BOLT	S AND WASHERS)
L3900200-000		
L3900200-000	1	2, 3 OR 4
ITEM NO. 9: SL		,
		,
ITEM NO. 9: SU		ANY DIGIT
ITEM NO. 9: SU L3101TCG-FPP		ANY DIGIT
ITEM NO. 9: SL L3101TCG-FPP ITEM NO. 10: D		ANY DIGIT RGE VALVE ANY DIGIT
ITEM NO. 9: SU L3101TCG-FPP ITEM NO. 10: D L3201TCG-FPP		ANY DIGIT RGE VALVE ANY DIGIT
ITEM NO. 9: SU L3101TCG-FPP ITEM NO. 10: D L3201TCG-FPP ITEM NO. 11: B NO BLEED VALVE		ANY DIGIT RGE VALVE ANY DIGIT
ITEM NO. 9: SU L3101TCG-FPP ITEM NO. 10: D L3201TCG-FPP ITEM NO. 11: B NO BLEED VALVE		ANY DIGIT RGE VALVE ANY DIGIT VALVE
ITEM NO. 9: SU L3101TCG-FPP ITEM NO. 10: D L3201TCG-FPP ITEM NO. 11: B NO BLEED VALVE ITEM NO. 12: F		ANY DIGIT RGE VALVE ANY DIGIT VALVE ANY DIGIT ANY DIGIT
ITEM NO. 9: SU L3101TCG-FPP ITEM NO. 10: D L3201TCG-FPP ITEM NO. 11: B NO BLEED VALVE ITEM NO. 12: F J40179		ANY DIGIT RGE VALVE ANY DIGIT VALVE ANY DIGIT ANY DIGIT
ITEM NO. 9: SU L3101TCG-FPP ITEM NO. 10: D L3201TCG-FPP ITEM NO. 11: B NO BLEED VALVE ITEM NO. 12: F J40179 ITEM NO. 13: II	JCTION JCTION DISCHA DISCHA DISCHA DISCHA SLEED SLEED I U U I I I I I I I I I I I I I	ANY DIGIT RGE VALVE ANY DIGIT VALVE VALVE VALVE/STRAINER ANY DIGIT ION VALVE ANY DIGIT
ITEM NO. 9: SU L3101TCG-FPP ITEM NO. 10: D L3201TCG-FPP ITEM NO. 11: B NO BLEED VALVE ITEM NO. 12: F J40179 ITEM NO. 13: II J41944	JCTION JCTION DISCHA DISCHA DISCHA DISCHA SLEED SLEED I U U I I I I I I I I I I I I I	ANY DIGIT RGE VALVE ANY DIGIT VALVE VALVE VALVE/STRAINER ANY DIGIT ION VALVE ANY DIGIT
ITEM NO. 9: SU L3101TCG-FPP ITEM NO. 10: D L3201TCG-FPP ITEM NO. 11: B NO BLEED VALVE ITEM NO. 12: F J40179 ITEM NO. 13: IN J41944 REPLACEMENT	JCTION JCTION ISCHA ISCHA I SLEED OOT V I NJECT I I F FUSE	ANY DIGIT RGE VALVE ANY DIGIT VALVE VALVE ANY DIGIT ION VALVE ANY DIGIT ES E+ SERIES AND E SERIES PUMPS
ITEM NO. 9: SU L3101TCG-FPP ITEM NO. 10: D L3201TCG-FPP ITEM NO. 11: B NO BLEED VALVE ITEM NO. 12: F J40179 ITEM NO. 13: IN J41944 REPLACEMENT L9707300-000	JCTION JCTION DISCHA DISCHA 1 LEED OOT V 1 NJECT 1 FUSE 1	ANY DIGIT RGE VALVE ANY DIGIT VALVE VALVE VALVE ANY DIGIT ION VALVE ANY DIGIT E+ SERIES AND E SERIES PUMPS WITH FUSE HOLDER A+, C, C+ AND E SERIES PUMPS

There is a KOPkit (rebuild kit) available for your pump that includes items 1, 2, 5, 7, 8, 9, 10 and a bleed valve o-ring

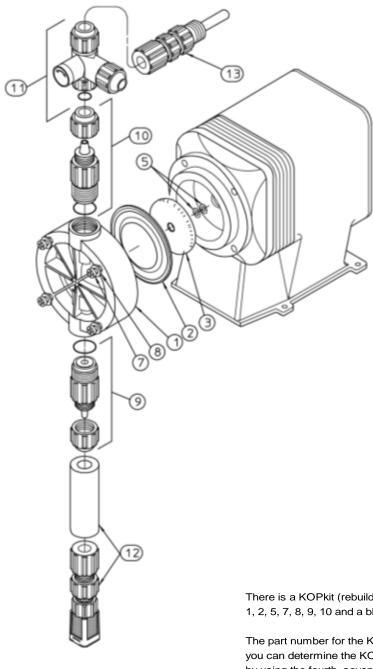
Model	L	Ρ	В	2	S	А	-	Ρ	Т	С	G	-	Х	Х	Х	
KOPkit Number				2				Ρ	Т	С	G					= K2PTCG

Use the fourth digit in the model number from your pump to identify the part numbers below

EXAMPLE MODEL:

Position	1	2	3	4	5	6	-	7	8	9	10	-	11	12	13
Model:	L	Ρ	Н	7	S	А	-	Ρ	Т	С	3	-	Х	Х	Х
		-						-							

For example the pump head (ITEM #1) for this pump would be: Part Number: L0200700-FPP



PART NUMBER	QTY	DIGIT IN POSITION NUMBER
		FOUR OF THE MODEL NUMBER
ITEM NO. 1: PUI		· · ·
L0200400-FPP	1	4
L0200500-FPP	1	5
L0200600-FPP	1	6
L0200700-FPP	1	7
ITEM NO. 2: DIA	PHRA	GM
L0301100-THY	1	4
L0301200-THY	1	5
L0301300-THY	1	6
L0301400-THY	1	7
ITEM NO. 3: DEI	-LEC	FION PLATE
L2100400-FPP	1	4
L2100500-FPP	1	5
L2100600-FPP	1	6
L2100700-FPP	1	7
ITEM NO. 5: SHI	M (0-2	2 REQUIRED)
L9901200-BRS	0-2	ANY DIGIT
ITEM NO. 7 & 8:	PUM	P HEAD SCREWS AND WASHERS
KIT (CONTAINS	BOLT	S AND WASHERS)
L3900200-000	1	4
L3900300-000	1	5, 6 OR 7
ITEM NO. 9: SUG	OITC	I VALVE
L3101TC3-FPP	1	ANY DIGIT
ITEM NO. 10: DI	SCHA	RGE VALVE
L3201TC3-FPP	1	ANY DIGIT
ITEM NO. 11: BL	EED	VALVE
L3300T03-FPP	1	ANY DIGIT
ITEM NO. 12: FC	οτ ν	ALVE/STRAINER
J40212	1	ANY DIGIT
ITEM NO. 13: IN	JECT	ION VALVE
J41872	1	ANY DIGIT
REPLACEMENT	FUSE	S
1 0707000 000		E+ SERIES AND E SERIES PUMPS
L9707300-000	1	WITH FUSE HOLDER
L9711200-000	1	A+, C, C+ AND E SERIES PUMPS WITH PC BOARD MOUNTED FUSE
L9704700-000	1	SERIES E-DC PUMPS
	1	SERIES E-DC PUMPS
L9700700-250	1	

There is a KOPkit (rebuild kit) available for your pump that includes items 1, 2, 5, 7, 8, 9, 10 and a bleed valve o-ring

Model	L	Ρ	Н	7	S	А	-	Ρ	Т	С	3	-	Х	Х	Х	
KOPkit Number				7				Ρ	Т	С	3					= K7PTC3

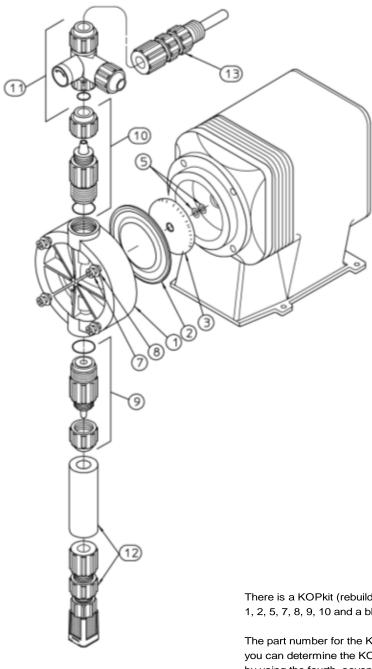
PTCH WET END PARTS The following part numbers are the pump models with liquid end code PTCH in the model EXAMPLE: LPH7SA-PTCH-XXX

Use the fourth digit in the model number from your pump to identify the part numbers below

EXAMPLE MODEL:

Position	1	2	3	4	5	6	-	7	8	9	10	-	11	12	13
Model:	L	Ρ	Н	7	S	А	-	Ρ	Т	С	Н	-	Х	Х	Х
		-						-							

For example the pump head (ITEM #1) for this pump would be: Part Number: L0200700-FPP



PART NUMBER	οτγ	DIGIT IN POSITION NUMBER					
		FOUR OF THE MODEL NUMBER					
ITEM NO. 1: PUR	ир не	EAD (FPP)					
L0200400-FPP	1	4					
L0200500-FPP	1	5					
L0200600-FPP	1	6					
L0200700-FPP	1	7					
ITEM NO. 2: DIA	PHRA	GM					
L0301100-THY	1	4					
L0301200-THY	1	5					
L0301300-THY	1	6					
L0301400-THY	1	7					
ITEM NO. 3: DEF	-LEC	TION PLATE					
L2100400-FPP	1	4					
L2100500-FPP	1	5					
L2100600-FPP	1	6					
L2100700-FPP	1	7					
ITEM NO. 5: SHI	M (0-2	2 REQUIRED)					
L9901200-BRS	0-2	ANY DIGIT					
		P HEAD SCREWS AND WASHERS S AND WASHERS)					
L3900200-000	1	4					
L3900300-000	1	5, 6 OR 7					
ITEM NO. 9: SUG	OITC	N VALVE					
L3101TCH-FPP	1	ANY DIGIT					
ITEM NO. 10: DI	SCHA	RGE VALVE					
L3201TCH-FPP	1	ANY DIGIT					
ITEM NO. 11: BL	EED	VALVE					
L3300T01-FPP	1	ANY DIGIT					
ITEM NO. 12: FC	от и	ALVE/STRAINER					
J40211	1	ANY DIGIT					
ITEM NO. 13: IN	JECT	ION VALVE					
J61098	1	ANY DIGIT					
REPLACEMENT	FUSE	S					
L9707300-000	1	E+ SERIES AND E SERIES PUMPS WITH FUSE HOLDER					
L9711200-000	1	A+, C, C+ AND E SERIES PUMPS WITH PC BOARD MOUNTED FUSE					
L9704700-000	1	SERIES E-DC PUMPS					
L9700700-250	1	SERIES MP PUMP-CIRCUIT					

There is a KOPkit (rebuild kit) available for your pump that includes items 1, 2, 5, 7, 8, 9, 10 and a bleed valve o-ring

Model	L	Ρ	Н	7	S	А	-	Ρ	Т	С	Н	-	Х	Х	Х	
KOPkit Number				7				Ρ	Т	С	Н					= K7PTCH

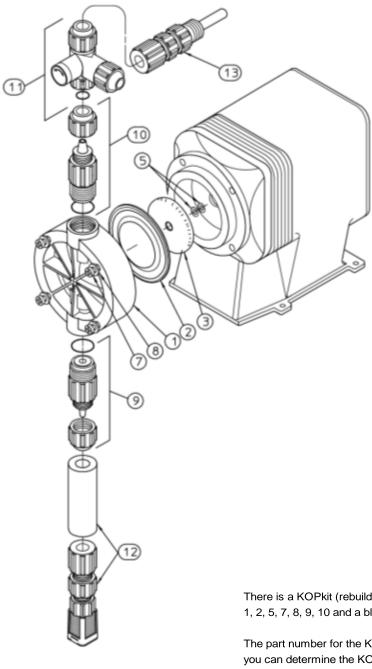
PTCA WET END PARTS The following part numbers are the pump models with liquid end code PTCA in the model EXAMPLE: LB02SA-PTCA-XXX

Use the fourth digit in the model number from your pump to identify the part numbers below

EXAMPLE MODEL:

Position	1	2	3	4	5	6	-	7	8	9	10	-	11	12	13
Model:	L	В	0	2	S	А	-	Ρ	Т	С	А	-	Х	Х	Х

For example the pump head (ITEM #1) for this pump would be: Part Number: L0200900-FPP



PART NUMBER	QTY	DIGIT IN POSITION NUMBER FOUR OF THE MODEL NUMBER
ITEM NO. 1: PUR	MP HE	EAD (FPP)
L0200900-FPP	1	2
L0200300-FPP	1	3
L0200400-FPP	1	4
ITEM NO. 2: DIA	PHRA	GM
L0300900-THY	1	2
L0301000-THY	1	3
L0301100-THY	1	4
ITEM NO. 3: DEF	FLEC	FION PLATE
L2100200-FPP	1	2
L2100300-FPP	1	3
L2100400-FPP	1	4
ITEM NO. 5: SHI	M (0-2	2 REQUIRED)
L9901200-BRS	0-2	ANY DIGIT
		P HEAD SCREWS AND WASHERS S AND WASHERS)
L3900200-000	1	2, 3 OR 4
ITEM NO. 9: SUG	OITC	I VALVE
L3101TCA-FPP	1	ANY DIGIT
ITEM NO. 10: DI	SCHA	RGE VALVE
L3201TCA-FPP	1	ANY DIGIT
ITEM NO. 11: BL	EED	VALVE
L3300T03-FPP	1	ANY DIGIT
ITEM NO. 12: FC	οτ ν	ALVE/STRAINER
J40212	1	ANY DIGIT
ITEM NO. 13: IN	JECT	ION VALVE
J41872	1	ANY DIGIT
REPLACEMENT	FUSE	S
L9707300-000	1	E+ SERIES AND E SERIES PUMPS WITH FUSE HOLDER
L9711200-000	1	A+, C, C+ AND E SERIES PUMPS WITH PC BOARD MOUNTED FUSE
L9704700-000	1	SERIES E-DC PUMPS
L9700700-250	1	SERIES MP PUMP-CIRCUIT

There is a KOPkit (rebuild kit) available for your pump that includes items 1, 2, 5, 7, 8, 9, 10 and a bleed valve o-ring

Model	L B 0 2	2 S A -	РТСА	- X X X
KOPkit Number	2	2	РТСА	

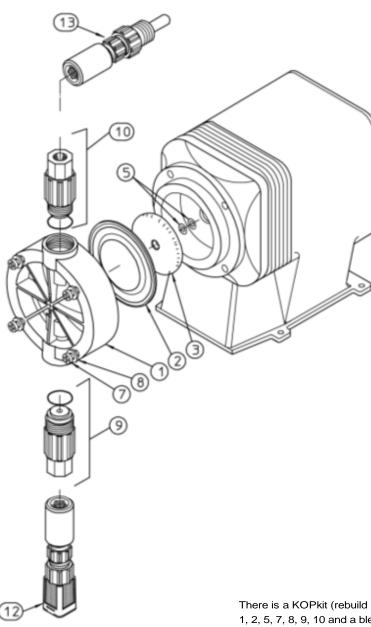
PTC4 WET END PARTS The following part numbers are the pump models with liquid end code PTC4 in the model EXAMPLE: LPH7SA-PTC4-XXX

Use the fourth digit in the model number from your pump to identify the part numbers below

EXAMPLE MODEL:

Position	1	2	3	4	5	6	-	7	8	9	10	-	11	12	13
Model:	L	Ρ	Н	7	S	А	-	Ρ	Т	С	4	-	Х	Х	Х

For example the pump head (ITEM #1) for this pump would be: Part Number: L0200700-FPP



PART NUMBER	QTY	DIGIT IN POSITION NUMBER FOUR OF THE MODEL NUMBER
ITEM NO. 1: PUI	MP H	EAD (FPP)
L0200400-FPP	1	4
L0200500-FPP	1	5
L0200600-FPP	1	6
L0200700-FPP	1	7
ITEM NO. 2: DIA	PHRA	GM
L0301100-THY	1	4
L0301200-THY	1	5
L0301300-THY	1	6
L0301400-THY	1	7
ITEM NO. 3: DEI	FLEC	TION PLATE
L2100400-FPP	1	4
L2100500-FPP	1	5
L2100600-FPP	1	6
L2100700-FPP	1	7
ITEM NO. 5: SHI	M (0-2	2 REQUIRED)
L9901200-BRS	0-2	ANY DIGIT
		P HEAD SCREWS AND WASHERS 'S AND WASHERS)
L3900200-000	1	2, 3 OR 4
L3900300-000	1	5, 6 OR 7
ITEM NO. 9: SU	CTION	N VALVE
L3101TC4-FPP	1	ANY DIGIT
ITEM NO. 10: DI	SCHA	RGE VALVE
L3201TC4-FPP	1	ANY DIGIT
ITEM NO. 11: BL	EED	VALVE
NO BLEED VALVE		
ITEM NO. 12: FC	от и	ALVE/STRAINER
J40179	1	ANY DIGIT
ITEM NO. 13: IN	JECT	ION VALVE
J41944	1	ANY DIGIT
REPLACEMENT	FUSE	S
L9707300-000	1	E+ SERIES AND E SERIES PUMPS WITH FUSE HOLDER
L9711200-000	1	A+, C, C + AND E SERIES PUMPS WITH PC BOARD MOUNTED FUSE
L9704700-000	1	SERIES E-DC PUMPS
L9700700-250	1	SERIES MP PUMP-CIRCUIT

There is a KOPkit (rebuild kit) available for your pump that includes items 1, 2, 5, 7, 8, 9, 10 and a bleed valve o-ring

Model	L	Ρ	Н	7	S	А	-	Ρ	Т	С	4	-	Х	Х	Х
KOPkit Number				7				Ρ	Т	С	4				

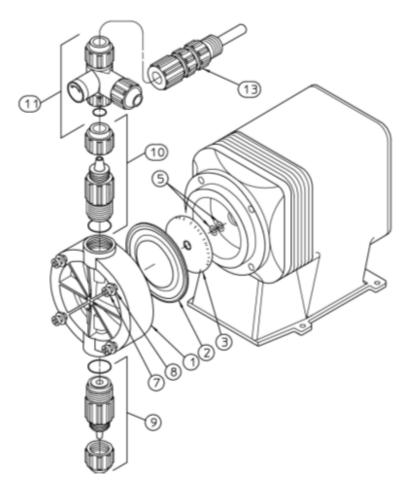
PTC5 WET END PARTS The following part numbers are the pump models with liquid end code PTC5 in the model EXAMPLE: LPH7SA-PTC5-XXX

Use the fourth digit in the model number from your pump to identify the part numbers below

EXAMPLE MODEL:

Position	1	2	3	4	5	6	-	7	8	9	10	-	11	12	13
Model:	L	Ρ	Н	7	S	А	-	Ρ	Т	С	5	-	Х	Х	Х

For example the pump head (ITEM #1) for this pump would be: Part Number: L0200700-FPP



PART NUMBER	QTY	DIGIT IN POSITION NUMBER FOUR OF THE MODEL NUMBER
ITEM NO. 1: PUI	MP HE	EAD (FPP)
L0200200-FPP	1	2
L0200300-FPP	1	3
L0200400-FPP	1	4
L0200500-FPP	1	5
L0200600-FPP	1	6
L0200700-FPP	1	7
ITEM NO. 2: DIA	PHRA	GM
L0300900-THY	1	2
L0301000-THY	1	3
L0301100-THY	1	4
L0301200-THY	1	5
L0301300-THY	1	6
L0301400-THY	1	7
ITEM NO. 3: DEI	FLECT	FION PLATE
L2100200-FPP	1	2
L2100300-FPP	1	3
L2100400-FPP	1	4
L2100500-FPP	1	5
L2100600-FPP	1	6
L2100700-FPP	1	7
ITEM NO. 5: SHI	M (0-2	2 REQUIRED)
L9901200-BRS	0-2	ANY DIGIT
		P HEAD SCREWS AND WASHERS S AND WASHERS)
L3900200-000	1	2, 3 OR 4
L3900300-000	1	5, 6 OR 7
ITEM NO. 9: SU	CTION	I VALVE
L3101TC7-FPP	1	ANY DIGIT
ITEM NO. 10: DI	SCHA	RGE VALVE
L3201TC5-FPP	1	ANY DIGIT
ITEM NO. 11: BL	EED	VALVE
L3300T03-FPP	1	ANY DIGIT
ITEM NO. 12: FC	οτ ν	ALVE/STRAINER
NO FOOT VALVE		
ITEM NO. 13: IN	JECT	ION VALVE
J41872	1	ANY DIGIT
REPLACEMENT	FUSE	S
L9707300-000	1	E+ SERIES AND E SERIES PUMPS WITH FUSE HOLDER
L9711200-000	1	A +, C, C+ AND E SERIES PUMPS WITH PC BOARD MOUNTED FUSE
L9704700-000	1	SERIES E-DC PUMPS
L9700700-250	1	SERIES MP PUMP-CIRCUIT

There is a KOPkit (rebuild kit) available for your pump that includes items 1, 2, 5, 7, 8, 9, 10 and a bleed valve o-ring

Model	L P H 7 S A - P T C 5 - X X >
KOPkit Number	7 P T C 5

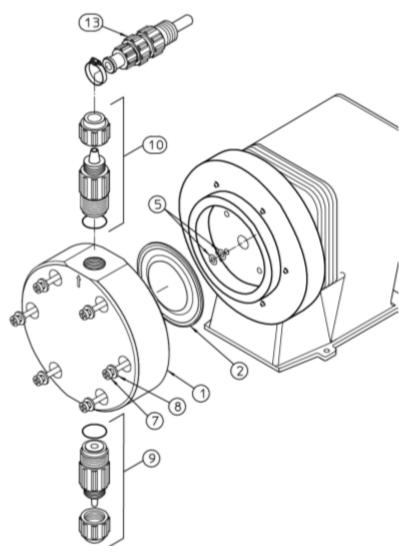
PTC7 WET END PARTS The following part numbers are the pump models with liquid end code PTC7 in the model EXAMPLE: LPA2MA-PTC7-XXX

Use the fourth digit in the model number from your pump to identify the part numbers below

FX	AM	РF	MC	DF	1.5

Position	1	2	3	4	5	6	-	7	8	9	10	-	11	12	13
Model:	L	Ρ	А	2	Μ	А	-	Ρ	Т	С	7	-	Х	Х	Х

For example the pump head (ITEM #1) for this pump would be: Part Number: L0200900-FPP



PART NUMBER	οτν	DIGIT IN POSITION NUMBER
		FOUR OF THE MODEL NUMBER
ITEM NO. 1: PUI		EAD (FPP)
L0200900-FPP	1	2
L0200400-FPP	1	4
L0200500-FPP	1	5
L0200600-FPP	1	6
L0200700-FPP	1	7
ITEM NO. 2: DIA	PHRA	GM
L0300900-THY	1	2
L0301100-THY	1	4
L0301200-THY	1	5
L0301300-THY	1	6
L0301400-THY	1	7
ITEM NO. 3: DEI	FLEC	FION PLATE
L2100200-FPP	1	2
L2100400-FPP	1	4
L2100500-FPP	1	5
L2100600-FPP	1	6
L2100700-FPP	1	7
ITEM NO. 5: SHI	M (0-2	2 REQUIRED)
L9901200-BRS	0-2	ANY DIGIT
		P HEAD SCREWS AND WASHERS 'S AND WASHERS)
L3900200-000	1	2 OR 4
L3900300-000	1	5, 6 OR 7
ITEM NO. 9: SU	OITO	N VALVE
L3101TC7-FPP	1	ANY DIGIT
ITEM NO. 10: DI	SCHA	RGE VALVE
L3201TC8-FPP	1	ANY DIGIT
ITEM NO. 11: BL	EED	VALVE
NO BLEED VALVE		
ITEM NO. 12: FC	от и	ALVE/STRAINER
NO FOOT VALVE		
ITEM NO. 13: IN	JECT	ION VALVE
J41906	1	ANY DIGIT
REPLACEMENT	FUSE	S
L9707300-000	1	E+ SERIES AND E SERIES PUMPS WITH FUSE HOLDER
L9711200-000	1	A +, C, C+ AND E SERIES PUMPS WITH PC BOARD MOUNTED FUSE
	4	SERIES E-DC PUMPS
L9704700-000	1	SERIES E-DC FOIVIFS

There is a KOPkit (rebuild kit) available for your pump that includes items 1, 2, 5, 7, 8, 9, 10 and a bleed valve o-ring

					_
Model	LPA	2 M A	- P T C 7	- X X X	
KOPkit Number		2	PTC7		= K2PTC7

PTCB WET END PARTS

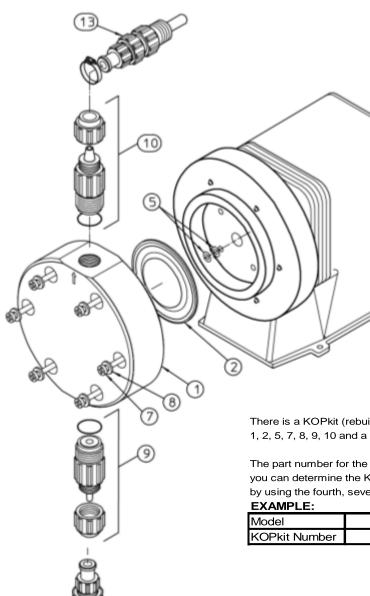
The following part numbers are the pump models with liquid end code PTCB in the model EXAMPLE: LPH8SA-PTCB-XXX

Use the fourth digit in the model number from your pump to identify the part numbers below

EXAMPLE MODEL:

Position	1	2	3	4	5	6	-	7	8	9	10	-	11	12	13
Model:	L	Ρ	Н	8	S	А	-	Ρ	Т	С	В	-	Х	Х	Х

For example the pump head (ITEM #1) for this pump would be: Part Number: L0200800-PPL



PART NUMBER	QTY	DIGIT IN POSITION NUMBER FOUR OF THE MODEL NUMBER
ITEM NO. 1: PUI	NP HE	EAD (PPL)
L0200800-PPL	1	8
ITEM NO. 2: DIA	PHRA	GM
L0301600-THY	1	8
ITEM NO. 3: DEI	FLEC	TION PLATE
NOT USED ON THE	SE MO	DDELS
ITEM NO. 5: SHI	M (0-2	2 REQUIRED)
L9901200-BRS	0-2	8
		P HEAD SCREWS AND WASHERS 'S AND WASHERS)
L3900600-000	1	8
ITEM NO. 9: SUG	OITC	N VALVE
L3101TCB-FPP	1	8
ITEM NO. 10: DI	SCHA	RGE VALVE
L3201TCB-FPP	1	8
ITEM NO. 11: BL	EED	VALVE
NO BLEED VALVE		
ITEM NO. 12: FC	οτ ν	ALVE/STRAINER
J60561	1	8
ITEM NO. 13: IN	JECT	ION VALVE
J61480	1	8
REPLACEMENT	FUSE	S
L9707300-000	1	E+ SERIES AND E SERIES PUMPS WITH FUSE HOLDER
L9711200-000	1	A+, C, C+ AND E SERIES PUMPS WITH PC BOARD MOUNTED FUSE
L9704700-000	1	SERIES E-DC PUMPS
L9700700-250	1	SERIES MP PUMP-CIRCUIT

There is a KOPkit (rebuild kit) available for your pump that includes items 1, 2, 5, 7, 8, 9, 10 and a bleed valve o-ring

Model	LP	H 8 S /	A - F	ΡТ	С В	-	Х	Х	Х	
KOPkit Number		8	F	> Т	С В					= K8PTCB

PTCC WET END PARTS

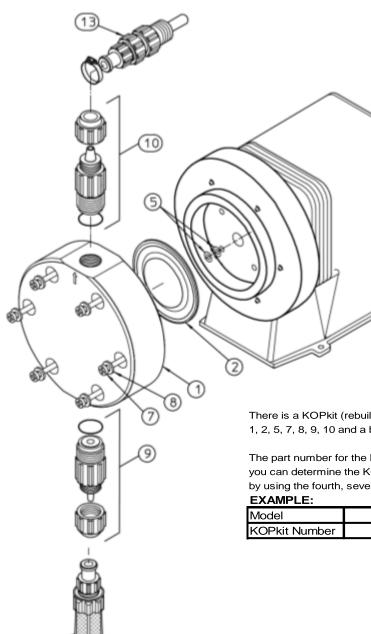
The following part numbers are the pump models with liquid end code PTCC in the model EXAMPLE: LPH8SA-PTCC-XXX

Use the fourth digit in the model number from your pump to identify the part numbers below

EXAMPLE MODEL:

Position	1	2	3	4	5	6	-	7	8	9	10	-	11	12	13
Model:	L	Ρ	Н	8	S	А	-	Ρ	Т	С	С	-	Х	Х	Х
E 1.41				. /			4.5								

For example the pump head (ITEM #1) for this pump would be: Part Number: L0200800-PPL



12

ITEM NO. 1: PUN		FOUR OF THE MODEL NUMBER
	IP HE	
L0200800-PPL	1	8
ITEM NO. 2: DIA	PHRA	GM
L0301600-THY	1	8
ITEM NO. 3: DEF	LEC	FION PLATE
NOT USED ON THE	SE MO	DDELS
ITEM NO. 5: SHI	M (0-2	2 REQUIRED)
L9901200-BRS	0-2	8
		P HEAD SCREWS AND WASHERS
		S AND WASHERS)
L3900600-000	1	8
ITEM NO. 9: SUC	TION	N VALVE
L3101TCC-FPP	1	8
ITEM NO. 10: DIS	SCHA	RGE VALVE
L3201TCC-FPP	1	8
ITEM NO. 11: BL	EED	VALVE
NO BLEED VALVE		
ITEM NO. 12: FO	от v	ALVE/STRAINER
J60503	1	8
ITEM NO. 13: INJ	JECT	ION VALVE
J61571	1	8
REPLACEMENT I	FUSE	S
L9707300-000	1	E+ SERIES AND E SERIES PUMPS WITH FUSE HOLDER
L9711200-000	1	A+, C, C+ AND E SERIES PUMPS WITH PC BOARD MOUNTED FUSE
L9704700-000	1	SERIES E-DC PUMPS
L9700700-250	1	SERIES MP PUMP-CIRCUIT

There is a KOPkit (rebuild kit) available for your pump that includes items 1, 2, 5, 7, 8, 9, 10 and a bleed valve o-ring

Model	L P H 8 S	A - PTCC -	- X X X	
KOPkit Number	8	PTCC		= K8PTCC

PTCZ WET END PARTS

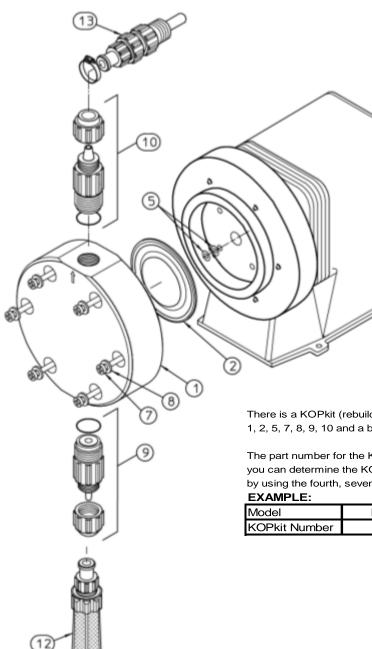
The following part numbers are the pump models with liquid end code PTCZ in the model EXAMPLE: LPB2SA-PTCZ-XXX

Use the fourth digit in the model number from your pump to identify the part numbers below

EXAMPLE MO	DEL:
------------	------

Position	1	2	3	4	5	6	-	7	8	9	10	-	11	12	13
Model:	L	Ρ	В	2	S	А	-	Ρ	Т	С	Ζ	-	Х	Х	Х
Car avample the		h		1 / 17		л д	4)	£	44	0 10					<u>.</u>

For example the pump head (ITEM #1) for this pump would be: Part Number: L0200900-FPP



PART NUMBER	οτγ	DIGIT IN POSITION NUMBER
		FOUR OF THE MODEL NUMBER
ITEM NO. 1: PU	MP HE	EAD (FPP)
L0200900-FPP	1	2
ITEM NO. 2: DIA	PHRA	AGM
L0300900-THY	1	2
ITEM NO. 3: DE	FLEC	TION PLATE
L2100200-FPP	1	2
ITEM NO. 5: SH	M (0-2	2 REQUIRED)
L9901200-BRS	0-2	ANY DIGIT
ITEM NO. 7 & 8:	PUM	P HEAD SCREWS AND WASHERS
KIT (CONTAINS	BOLT	S AND WASHERS)
L3900200-000	1	2
ITEM NO. 9: SU	CTION	N VALVE
L31Z0050-045	1	2
ITEM NO. 10: DI	SCHA	RGE VALVE
L32Z0050-045	1	2
ITEM NO. 11: BI	EED	VALVE
NONE		2
ITEM NO. 12: FC	от и	ALVE/STRAINER
J40179	1	2
ITEM NO. 13: IN	JECT	ION VALVE
J41944	1	2
REPLACEMENT	FUSE	S
L9707300-000	1	E+ SERIES AND E SERIES PUMPS WITH FUSE HOLDER
L9711200-000	1	A+, C, C+ AND E SERIES PUMPS WITH PC BOARD MOUNTED FUSE
L9704700-000	1	SERIES E-DC PUMPS
L9700700-250	1	SERIES MP PUMP-CIRCUIT

There is a KOPkit (rebuild kit) available for your pump that includes items 1, 2, 5, 7, 8, 9, 10 and a bleed valve o-ring

Model	L	Ρ	В	2	S	А	-	Ρ	Т	С	Ζ	-	Х	Х	Х	
KOPkit Number				2				Ρ	Т	С	Ζ					= K2PTC

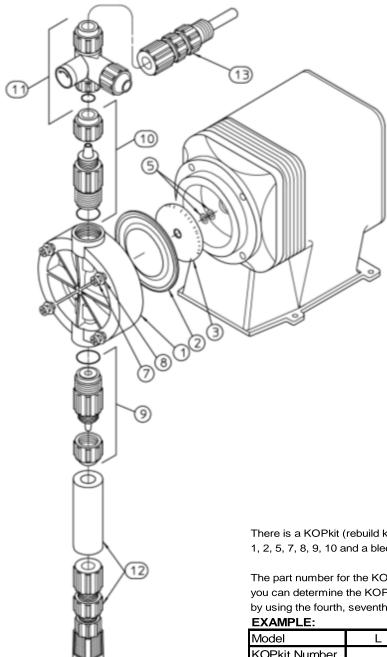
PTH1 WET END PARTS The following part numbers are the pump models with liquid end code PTH1 in the model EXAMPLE: LPB2SA-PTH1-XXX

Use the fourth digit in the model number from your pump to identify the part numbers below

EXAMPLE MODEL:

Position	1	2	3	4	5	6	-	7	8	9	10	-	11	12	13
Model:	L	Ρ	В	2	S	А	-	Ρ	Т	Н	1	-	Х	Х	Х

For example the pump head (ITEM #1) for this pump would be: Part Number: L0200900-FPP



PART NUMBER	QTY	DIGIT IN POSITION NUMBER FOUR OF THE MODEL NUMBER
ITEM NO. 1: PUI	MP HE	EAD (FPP)
L0200900-FPP	1	2
L0200300-FPP	1	3
L0200400-FPP	1	4
ITEM NO. 2: DIA	PHRA	GM
L0300900-THY	1	2
L0301000-THY	1	3
L0301100-THY	1	4
ITEM NO. 3: DEI	FLEC	TION PLATE
L2100200-FPP	1	2
L2100300-FPP	1	3
L2100400-FPP	1	4
ITEM NO. 5: SHI	M (0-2	2 REQUIRED)
L9901200-BRS	0-2	ANY DIGIT
		P HEAD SCREWS AND WASHERS
KIT (CONTAINS	1	,
L3900200-000	1	2, 3 OR 4
L3900200-000 ITEM NO. 9: SU	1	2, 3 OR 4
L3900200-000 ITEM NO. 9: SUO L3101TH1-FPP	1 CTION 1	2, 3 OR 4 N VALVE
L3900200-000 ITEM NO. 9: SUG L3101TH1-FPP ITEM NO. 10: DI	1 CTION 1	2, 3 OR 4 N VALVE ANY DIGIT RGE VALVE
L3900200-000 ITEM NO. 9: SU(L3101TH1-FPP ITEM NO. 10: DI L3201TH1-FPP	1 CTION 1 SCHA 1	2, 3 OR 4 N VALVE ANY DIGIT RGE VALVE ANY DIGIT
L3900200-000 ITEM NO. 9: SUG L3101TH1-FPP ITEM NO. 10: DI	1 CTION 1 SCHA 1	2, 3 OR 4 N VALVE ANY DIGIT RGE VALVE ANY DIGIT
L3900200-000 ITEM NO. 9: SU(L3101TH1-FPP ITEM NO. 10: DI L3201TH1-FPP ITEM NO. 11: BL L3300T01-FPP	1 CTION 1 SCHA 1 EED 1	2, 3 OR 4 N VALVE ANY DIGIT RGE VALVE ANY DIGIT VALVE ANY DIGIT
L3900200-000 ITEM NO. 9: SU(L3101TH1-FPP ITEM NO. 10: DI L3201TH1-FPP ITEM NO. 11: BL L3300T01-FPP	1 CTION 1 SCHA 1 EED 1	2, 3 OR 4 N VALVE ANY DIGIT RGE VALVE ANY DIGIT VALVE
L3900200-000 ITEM NO. 9: SU(L3101TH1-FPP ITEM NO. 10: DI L3201TH1-FPP ITEM NO. 11: BL L3300T01-FPP ITEM NO. 12: FC J40182	1 CTION 1 SCHA 1 EED 1 DOT V 1	2, 3 OR 4 N VALVE ANY DIGIT RGE VALVE ANY DIGIT VALVE ANY DIGIT ANY DIGIT ANY DIGIT
L3900200-000 ITEM NO. 9: SU(L3101TH1-FPP ITEM NO. 10: DI L3201TH1-FPP ITEM NO. 11: BL L3300T01-FPP ITEM NO. 12: FC	1 CTION 1 SCHA 1 EED 1 DOT V 1	2, 3 OR 4 N VALVE ANY DIGIT RGE VALVE ANY DIGIT VALVE ANY DIGIT ANY DIGIT ANY DIGIT
L3900200-000 ITEM NO. 9: SU(L3101TH1-FPP ITEM NO. 10: DI L3201TH1-FPP ITEM NO. 11: BL L3300T01-FPP ITEM NO. 12: FC J40182	1 CTION 1 SCHA 1 EED 1 DOT V 1	2, 3 OR 4 N VALVE ANY DIGIT RGE VALVE ANY DIGIT VALVE ANY DIGIT ALVE/STRAINER ANY DIGIT
L3900200-000 ITEM NO. 9: SU(L3101TH1-FPP ITEM NO. 10: DI L3201TH1-FPP ITEM NO. 11: BL L3300T01-FPP ITEM NO. 12: FC J40182 ITEM NO. 13: IN	1 CTION 1 SCHA 1 -EED 1 DOT V 1 JECT 1	2, 3 OR 4 N VALVE ANY DIGIT RGE VALVE ANY DIGIT VALVE ANY DIGIT ALVE/STRAINER ANY DIGIT ION VALVE ANY DIGIT
L3900200-000 ITEM NO. 9: SU(L3101TH1-FPP ITEM NO. 10: DI L3201TH1-FPP ITEM NO. 11: BL L3300T01-FPP ITEM NO. 12: FC J40182 ITEM NO. 13: IN J41899	1 CTION 1 SCHA 1 -EED 1 DOT V 1 JECT 1	2, 3 OR 4 N VALVE ANY DIGIT RGE VALVE ANY DIGIT VALVE ANY DIGIT ALVE/STRAINER ANY DIGIT ION VALVE ANY DIGIT
L3900200-000 ITEM NO. 9: SUG L3101TH1-FPP ITEM NO. 10: DI L3201TH1-FPP ITEM NO. 11: BL L3300T01-FPP ITEM NO. 12: FC J40182 ITEM NO. 13: IN J41899 REPLACEMENT	1 SCHA 1 SCHA 1 EED 1 DOT V 1 JECT 1 FUSE	2, 3 OR 4 N VALVE ANY DIGIT RGE VALVE ANY DIGIT VALVE ANY DIGIT ALVE/STRAINER ANY DIGIT ION VALVE ANY DIGIT ION VALVE ANY DIGIT E+ SERIES AND E SERIES PUMPS
L3900200-000 ITEM NO. 9: SU(L3101TH1-FPP ITEM NO. 10: DI L3201TH1-FPP ITEM NO. 11: BL L3300T01-FPP ITEM NO. 12: FC J40182 ITEM NO. 13: IN J41899 REPLACEMENT L9707300-000	1 CTION 1 SCHA 1 -EED 1 DOT V 1 JECT 1 FUSE 1	2, 3 OR 4 N VALVE ANY DIGIT RGE VALVE ANY DIGIT VALVE ANY DIGIT ALVE/STRAINER ANY DIGIT ION VALVE ANY DIGIT ION VALVE ANY DIGIT S E+ SERIES AND E SERIES PUMPS WITH FUSE HOLDER A+, C, C+ AND E SERIES PUMPS

There is a KOPkit (rebuild kit) available for your pump that includes items 1, 2, 5, 7, 8, 9, 10 and a bleed valve o-ring

= , a ann = =:				
Model	LP	B 2 S A ·	P T H 1	- X X X
KOPkit Number		2	P T H 1	

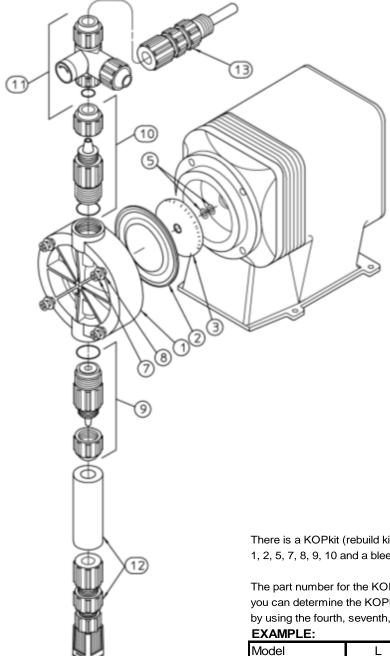
PTHD WET END PARTS The following part numbers are the pump models with liquid end code PTHD in the model EXAMPLE: LPA2SA-PTHD-XXX

Use the fourth digit in the model number from your pump to identify the part numbers below

EXAMPLE MODEL:

Position	1	2	3	4	5	6	-	7	8	9	10	-	11	12	13
Model:	L	Ρ	А	2	S	А	-	Ρ	Т	Н	D	-	Х	Х	Х

For example the pump head (ITEM #1) for this pump would be: Part Number: L0200900-FPP



PART NUMBER	QTY	DIGIT IN POSITION NUMBER FOUR OF THE MODEL NUMBER							
ITEM NO. 1: PUI	MP HE	EAD (FPP)							
L0200900-FPP	1	2							
L0200300-FPP	1	3							
ITEM NO. 2: DIA	PHRA	GM							
L0300900-THY	1	2							
L0301000-THY	1	3							
ITEM NO. 3: DEI	FLEC								
L2100200-FPP	1	2							
L2100300-FPP	1	3							
ITEM NO. 5: SHI	M (0-2	2 REQUIRED)							
L9901200-BRS	0-2	ANY DIGIT							
		P HEAD SCREWS AND WASHERS 'S AND WASHERS)							
L3900200-000	1	2 OR 3							
ITEM NO. 9: SUG		I VALVE							
L3101THD-FPP	1	ANY DIGIT							
ITEM NO. 10: DI	SCHA	RGE VALVE							
L3201THD-FPP	1	ANY DIGIT							
ITEM NO. 11: BL	.EED	VALVE							
L3300T01-FPP	1	ANY DIGIT							
ITEM NO. 12: FC	οτ ν	ALVE/STRAINER							
J40182	1	ANY DIGIT							
ITEM NO. 13: IN	JECT	ION VALVE							
J41899	1	ANY DIGIT							
REPLACEMENT	FUSE	S							
L9707300-000	1	E+ SERIES AND E SERIES PUMPS WITH FUSE HOLDER							
L9711200-000	1	A+, C, C+ AND E SERIES PUMPS WITH PC BOARD MOUNTED FUSE							
L9704700-000	1	SERIES E-DC PUMPS							
L9700700-250	1	SERIES MP PUMP-CIRCUIT							

There is a KOPkit (rebuild kit) available for your pump that includes items 1, 2, 5, 7, 8, 9, 10 and a bleed valve o-ring

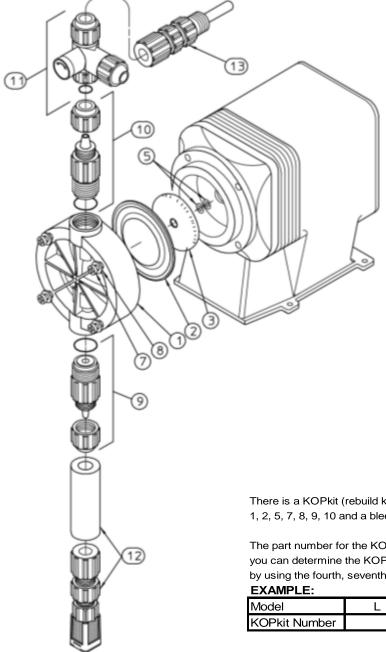
Model	LPA	2	S	А	-	Ρ	Т	Н	D	-	Х	Х	Х	
KOPkit Number		2				Ρ	Т	Н	D					= K2PTHD

PTCJ WET END PARTS The following part numbers are the pump models with liquid end code PTCJ in the model EXAMPLE: LB02SA-PTCJ-XXX

Use the fourth digit in the model number from your pump to identify the part numbers below

Position	1	2	3	4	5	6	-	7	8	9	10	-	11	12	13
Model:	L	В	0	2	S	А	-	Ρ	Т	С	J	-	Х	Х	Х

For example the pump head (ITEM #1) for this pump would be: Part Number: L0200900-FPP



		DIGIT IN POSITION NUMBER
PART NUMBER	QTY	FOUR OF THE MODEL NUMBER
ITEM NO. 1: PUI	ИР НЕ	
L0200900-FPP	1	2
L0201000-FPP	1	3
ITEM NO. 2: DIA	PHRA	GM
L0300900-THY	1	2
L0301000-THY	1	3
ITEM NO. 3: DEI	FLEC	FION PLATE
L2100200-FPP	1	2
L2100300-FPP	1	3
ITEM NO. 5: SHI	M (0-2	2 REQUIRED)
L9901200-BRS	0-2	ANY DIGIT
ITEM NO. 7 & 8:	PUM	P HEAD SCREWS AND WASHERS
KIT (CONTAINS	BOLT	S AND WASHERS)
L3900200-000	1	2 OR 3
ITEM NO. 9: SU	CTION	N VALVE
L3101TCJ-FPP	1	ANY DIGIT
ITEM NO. 10: DI	SCHA	RGE VALVE
L3201TCJ-FPP	1	ANY DIGIT
ITEM NO. 11: BL	EED	VALVE
L3300T0J-FPP	1	ANY DIGIT
ITEM NO. 12: FC	от и	ALVE/STRAINER
J40211	1	ANY DIGIT
ITEM NO. 13: IN	JECT	ION VALVE
J61098	1	ANY DIGIT
REPLACEMENT	FUSE	S
L9707300-000	1	E+ SERIES AND E SERIES PUMPS WITH FUSE HOLDER
L9711200-000	1	A+, C, C+ AND E SERIES PUMPS WITH PC BOARD MOUNTED FUSE
L9704700-000	1	SERIES E-DC PUMPS
L9700700-250	1	SERIES MP PUMP-CIRCUIT

There is a KOPkit (rebuild kit) available for your pump that includes items 1, 2, 5, 7, 8, 9, 10 and a bleed valve o-ring

Model	L	Β 0	2	S	А	-	Ρ	Т	С	J	-	Х	Х	Х	
KOPkit Number			2				Ρ	Т	С	J					= K2PTCJ

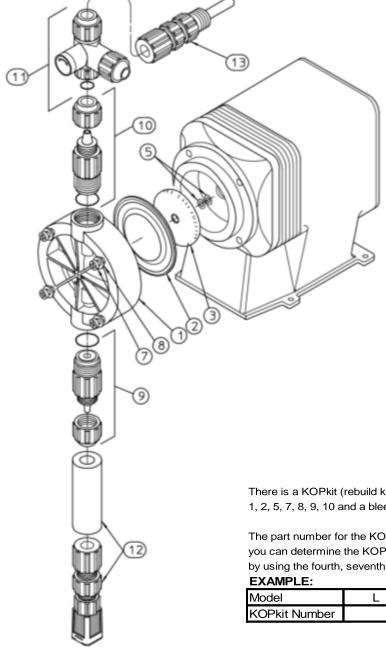
PTS1 WET END PARTS The following part numbers are the pump models with liquid end code PTS1 in the model EXAMPLE: LPE4SA-PTS1-XXX

Use the fourth digit in the model number from your pump to identify the part numbers below

EXAMPLE MODEL:

Position	1	2	3	4	5	6	-	7	8	9	10	-	11	12	13
Model:	L	Ρ	Е	4	S	А	-	Ρ	Т	S	1	-	Х	Х	Х

For example the pump head (ITEM #1) for this pump would be: Part Number: L0200400-FPP



PART NUMBER		FOUR OF THE MODEL NUMBER
ITEM NO. 1: PU		EAD (FPP)
L0200400-FPP	1	4
ITEM NO. 2: DIA	PHRA	GM
L0301100-THY	1	4
ITEM NO. 3: DE	FLEC	FION PLATE
L2100400-FPP	1	4
ITEM NO. 5: SHI	M (0-2	2 REQUIRED)
L9901200-BRS	0-2	ANY DIGIT
ITEM NO. 7 & 8:	PUMI	P HEAD SCREWS AND WASHERS
KIT (CONTAINS	BOLT	S AND WASHERS)
L3900200-000	1	4
ITEM NO. 9: SU	CTION	N VALVE
L3101TS1-FPP	1	ANY DIGIT
ITEM NO. 10: DI	SCHA	RGE VALVE
L3201TS1-FPP	1	ANY DIGIT
ITEM NO. 11: BL	EED	VALVE
L3300T01-FPP	1	ANY DIGIT
ITEM NO. 12: FC	от и	ALVE/STRAINER
J40170	1	ANY DIGIT
ITEM NO. 13: IN	JECT	ION VALVE
J41878	1	ANY DIGIT
REPLACEMENT	FUSE	S
L9707300-000	1	E+ SERIES AND E SERIES PUMPS WITH FUSE HOLDER
L9711200-000	1	A+, C, C+ AND E SERIES PUMPS WITH PC BOARD MOUNTED FUSE
L9704700-000	1	SERIES E-DC PUMPS
L9700700-250	1	SERIES MP PUMP-CIRCUIT

There is a KOPkit (rebuild kit) available for your pump that includes items 1, 2, 5, 7, 8, 9, 10 and a bleed valve o-ring

odel LPE4SA-PTS1-XXX
OPkit Number 4 P T S 1

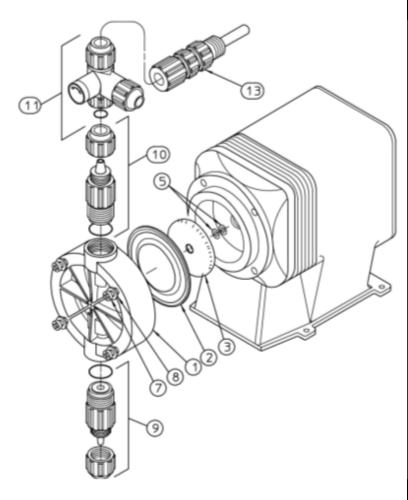
PTS3 WET END PARTS The following part numbers are the pump models with liquid end code PTS3 in the model EXAMPLE: LPH4SA-PTS3-XXX

Use the fourth digit in the model number from your pump to identify the part numbers below

EXAMPLE MODEL:

Position	1	2	3	4	5	6	-	7	8	9	10	-	11	12	13
Model:	L	Ρ	Н	4	S	А	-	Ρ	Т	S	3	-	Х	Х	Х

For example the pump head (ITEM #1) for this pump would be: Part Number: L0200400-FPP



PART NUMBER	QTY	DIGIT IN POSITION NUMBER FOUR OF THE MODEL NUMBER
ITEM NO. 1: PUI	MP HE	EAD (FPP)
L0200400-FPP	1	4
L0200500-FPP	1	5
L0200600-FPP	1	6
L0200700-FPP	1	7
ITEM NO. 2: DIA	PHRA	GM
L0301100-THY	1	4
L0301200-THY	1	5
L0301300-THY	1	6
L0301400-THY	1	7
ITEM NO. 3: DEF	FLEC	FION PLATE
L2100400-FPP	1	4
L2100500-FPP	1	5
L2100600-FPP	1	6
L2100700-FPP	1	7
ITEM NO. 5: SHI	M (0-2	2 REQUIRED)
L9901200-BRS	0-2	ANY DIGIT
		P HEAD SCREWS AND WASHERS 'S AND WASHERS)
L3900200-000	1	4
L3900300-000	1	5, 6 OR 7
ITEM NO. 9: SUG	CTION	I VALVE
L3101TS3-FPP	1	ANY DIGIT
ITEM NO. 10: DI	SCHA	RGE VALVE
L3201TS3-FPP	1	ANY DIGIT
ITEM NO. 11: BL	EED	VALVE
L3300T03-FPP	1	ANY DIGIT
ITEM NO. 12: FC	οτ ν	ALVE/STRAINER
J40175	1	ANY DIGIT
ITEM NO. 13: IN	JECT	ION VALVE
J41879	1	ANY DIGIT
REPLACEMENT	FUSE	S
L9707300-000	1	E+ SERIES AND E SERIES PUMPS WITH FUSE HOLDER
L9711200-000	1	A+, C, C+ AND E SERIES PUMPS WITH PC BOARD MOUNTED FUSE
L9704700-000	1	SERIES E-DC PUMPS
L9700700-250	1	SERIES MP PUMP-CIRCUIT

There is a KOPkit (rebuild kit) available for your pump that includes items 1, 2, 5, 7, 8, 9, 10 and a bleed valve o-ring

																_
Model	L	Ρ	Н	4	S	А	-	Ρ	Т	S	3	-	Х	Х	Х	
KOPkit Number				4				Ρ	Т	S	3					= K4PTS3

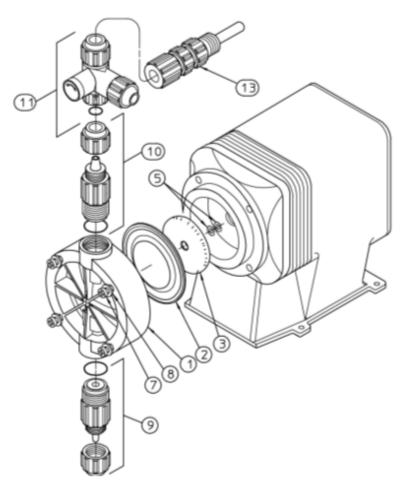
PTSE WET END PARTS The following part numbers are the pump models with liquid end code PTSE in the model EXAMPLE: LPB4SA-PTSE-XXX

Use the fourth digit in the model number from your pump to identify the part numbers below

EXAMPLE MODEL:

Position	1	2	3	4	5	6	-	7	8	9	10	-	11	12	13
Model:	L	Ρ	В	4	S	А	-	Ρ	Т	S	Е	-	Х	Х	Х

For example the pump head (ITEM #1) for this pump would be: Part Number: L0200400-FPP



PART NUMBER	QTY	DIGIT IN POSITION NUMBER FOUR OF THE MODEL NUMBER
ITEM NO. 1: PUI		
L0200900-FPP	1	2
L0200300-FPP	1	3
L0200400-FPP	1	4
ITEM NO. 2: DIA	PHRA	GM
L0300900-THY	1	2
L0301000-THY	1	3
L0301100-THY	1	4
ITEM NO. 3: DEI	FLEC	FION PLATE
L2100200-FPP	1	2
L2100300-FPP	1	3
L2100400-FPP	1	4
ITEM NO. 5: SHI	M (0-2	2 REQUIRED)
L9901200-BRS	0-2	ANY DIGIT
ITEM NO. 7 & 8:	PUMI	PHEAD SCREWS AND WASHERS
KIT (CONTAINS	BOLT	S AND WASHERS)
L3900200-000	1	2, 3 OR 4
ITEM NO. 9: SUG	CTION	I VALVE
L3101TSE-FPP	1	ANY DIGIT
ITEM NO. 10: DI	SCHA	RGE VALVE
L3201TSE-FPP	1	ANY DIGIT
ITEM NO. 11: BL	EED	VALVE
L3300T03-FPP	1	ANY DIGIT
ITEM NO. 12: FC	οτ ν	ALVE/STRAINER
J40175	1	ANY DIGIT
ITEM NO. 13: IN	JECT	ON VALVE
J41879	1	ANY DIGIT
REPLACEMENT	FUSE	S
L9707300-000	1	E+ SERIES AND E SERIES PUMPS WITH FUSE HOLDER
L9711200-000	1	A+, C, C+ AND E SERIES PUMPS WITH PC BOARD MOUNTED FUSE
L9704700-000	1	SERIES E-DC PUMPS
L9700700-250	1	SERIES MP PUMP-CIRCUIT

There is a KOPkit (rebuild kit) available for your pump that includes items 1, 2, 5, 7, 8, 9, 10 and a bleed valve o-ring

Model	LI	ΡВ	4	S	А	-	Ρ	Т	S	Е	-	Х	Х	Х
KOPkit Number			4				Ρ	Т	S	Е				

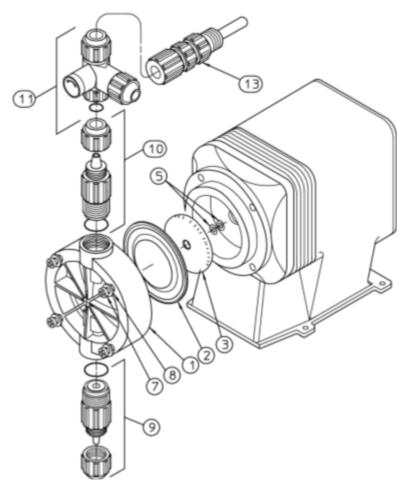
PTS5 WET END PARTS The following part numbers are the pump models with liquid end code PTS5 in the model EXAMPLE: LB02SA-PTS5-XXX

Use the fourth digit in the model number from your pump to identify the part numbers below

EXAMPLE MODEL:

Position	1	2	3	4	5	6	-	7	8	9	10	-	11	12	13
Model:	L	В	0	2	S	А	-	Ρ	Т	S	5	-	Х	Х	Х

For example the pump head (ITEM #1) for this pump would be: Part Number: L0200900-FPP



PART NUMBER	QTY	DIGIT IN POSITION NUMBER FOUR OF THE MODEL NUMBER
ITEM NO. 1: PUN	IP HE	EAD (FPP)
L0200200-FPP	1	2
L0200300-FPP	1	3
L0200400-FPP	1	4
L0200500-FPP	1	5
L0200600-FPP	1	6
L0200700-FPP	1	7
ITEM NO. 2: DIA	PHRA	GM
L0300900-THY	1	2
L0301000-THY	1	3
L0301100-THY	1	4
L0301200-THY	1	5
L0301300-THY	1	6
L0301400-THY	1	7
ITEM NO. 3: DEF	LEC	
L2100200-FPP	1	2
L2100300-FPP	1	3
L2100400-FPP	1	4
L2100500-FPP	1	5
L2100600-FPP	1	6
L2100700-FPP	1	7
ITEM NO. 5: SHI	M (0-2	2 REQUIRED)
L9901200-BRS	0-2	ANY DIGIT
		P HEAD SCREWS AND WASHERS (S AND WASHERS)
L3900200-000	1	2, 3 OR 4
L3900300-000	1	5, 6 OR 7
ITEM NO. 9: SUC	CTION	I VALVE
L3101TC7-FPP	1	ANY DIGIT
ITEM NO. 10: DIS	SCHA	RGE VALVE
L3201TC5-FPP	1	ANY DIGIT
ITEM NO. 11: BL	EED	VALVE
L3300T03-FPP	1	ANY DIGIT
ITEM NO. 12: FO	οτ ν	ALVE/STRAINER
NO FOOT VALVE		
ITEM NO. 13: IN.	JECT	ON VALVE
J41879	1	ANY DIGIT
REPLACEMENT	FUSE	S
L9707300-000	1	E+ SERIES AND E SERIES PUMPS WITH FUSE HOLDER
L9711200-000	1	A+, C, C+ AND E SERIES PUMPS WITH PC BOARD MOUNTED FUSE
L9704700-000	1	SERIES E-DC PUMPS
	1	SERIES MP PUMP-CIRCUIT

There is a KOPkit (rebuild kit) available for your pump that includes items 1, 2, 5, 7, 8, 9, 10 and a bleed valve o-ring

Model	L B 0 2	S A -	PTS 5	- X X X
KOPkit Number	2		PTS 5	

VHS3 WET END PARTS The following part numbers are the pump models with liquid end code VHS3 in the model EXAMPLE: LPE4SA-VHS3-XXX

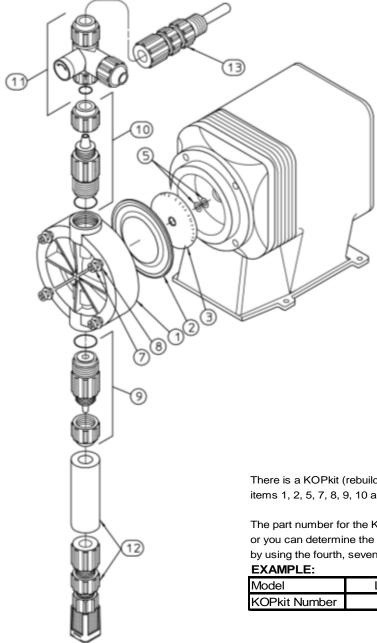
Use the fourth digit in the model number from your pump to identify the part numbers below

EXAMPL	.E I	MOD	EL:

Position	1	2	3	4	5	6	-	7	8	9	10	-	11	12	13
Model:	L	Ρ	Е	4	S	А	-	V	Н	S	3	-	Х	Х	Х

For example the pump head (ITEM #1) for this pump would be:

Part Number: L0200400-PVC



PART NUMBER	οτγ	DIGIT IN POSITION NUMBER
	_	DIGIT IN POSITION NUMBER
ITEM NO. 1: PUI		EAD (FPP)
L0200400-PVC	1	4
L0200500-PVC	1	5
L0200600-PVC	1	6
ITEM NO. 2: DIA	PHRA	GM
L0301100-THY	1	4
L0301200-THY	1	5
L0301300-THY	1	6
ITEM NO. 3: DEI	-LEC	FION PLATE
L2100400-FPP	1	4
L2100500-FPP	1	5
L2100600-FPP	1	6
ITEM NO. 5: SHI	M (0-2	2 REQUIRED)
L9901200-BRS	0-2	ANY DIGIT
ITEM NO. 7 & 8:	PUM	P HEAD SCREWS AND WASHERS
KIT (CONTAINS	BOLT	S AND WASHERS)
L3900200-000	1	4
L3900300-000	1	5 OR 6
ITEM NO. 9: SUG	OITC	N VALVE
L3101HS3-PVC	1	ANY DIGIT
ITEM NO. 10: DI	SCHA	RGE VALVE
L3201HS3-PVC	1	ANY DIGIT
ITEM NO. 11: BL	.EED	VALVE
L3300H03-PVC	1	ANY DIGIT
ITEM NO. 12: FC	ν το	ALVE/STRAINER
J60735	1	ANY DIGIT
ITEM NO. 13: IN	JECT	ION VALVE
J41865	1	ANY DIGIT
REPLACEMENT	FUSE	S
L9707300-000	1	E+ SERIES AND E SERIES PUMPS WITH FUSE HOLDER
L9711200-000	1	A+, C, C+ AND E SERIES PUMPS WITH PC BOARD MOUNTED FUSE
L9704700-000	1	SERIES E-DC PUMPS
L9700700-250	1	SERIES MP PUMP-CIRCUIT
L	L	I

There is a KOPkit (rebuild kit) available for your pump that includes items 1, 2, 5, 7, 8, 9, 10 and a bleed valve o-ring

Model	L	Ρ	Ε	4	S	А	-	V	Н	S	3	-	Х	Х	Х	
KOPkit Number				4				V	Н	S	3					= K4VHS3

PTSA WET END PARTS

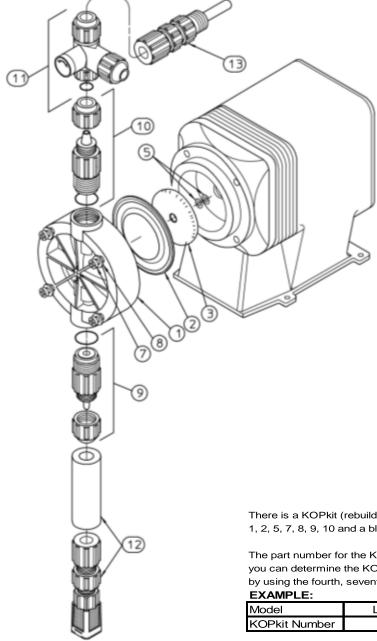
The following part numbers are the pump models with liquid end code PTSA in the model ${\sf EXAMPLE}:$ LB02SA-PTSA-XXX

Use the fourth digit in the model number from your pump to identify the part numbers below

EXAMPLE MODEL:

Position	1	2	3	4	5	6	-	7	8	9	10	-	11	12	13
Model:	L	В	0	2	S	А	-	Ρ	Т	S	Α	-	Х	Х	Х

For example the pump head (ITEM #1) for this pump would be: Part Number: L0200900-FPP



PART NUMBER	QTY	DIGIT IN POSITION NUMBER FOUR OF THE MODEL NUMBER
ITEM NO. 1: PUI	MP HE	EAD (FPP)
L0200900-FPP	1	2
L0200300-FPP	1	3
L0200400-FPP	1	4
ITEM NO. 2: DIA	PHRA	GM
L0300900-THY	1	2
L0301000-THY	1	3
L0301100-THY	1	4
ITEM NO. 3: DEI	FLEC	TION PLATE
L2100200-FPP	1	2
L2100300-FPP	1	3
L2100400-FPP	1	4
ITEM NO. 5: SHI	M (0-2	2 REQUIRED)
L9901200-BRS	0-2	ANY DIGIT
KIT (CONTAINS	BOLT	P HEAD SCREWS AND WASHERS S AND WASHERS)
KIT (CONTAINS L3900200-000	BOLT 1	S AND WASHERS) 2, 3 OR 4
KIT (CONTAINS L3900200-000 ITEM NO. 9: SU		S AND WASHERS) 2, 3 OR 4 N VALVE
KIT (CONTAINS L3900200-000 ITEM NO. 9: SU(L3101TSA-FPP	BOLT 1 CTION	S AND WASHERS) 2, 3 OR 4 N VALVE ANY DIGIT
KIT (CONTAINS L3900200-000 ITEM NO. 9: SU(L3101TSA-FPP ITEM NO. 10: DI	BOLT 1 CTION	S AND WASHERS) 2, 3 OR 4 N VALVE ANY DIGIT RGE VALVE
KIT (CONTAINS L3900200-000 ITEM NO. 9: SU(L3101TSA-FPP ITEM NO. 10: DI L3201TSA-FPP	BOLT 1 CTION 1 SCHA	S AND WASHERS) 2, 3 OR 4 N VALVE ANY DIGIT RGE VALVE ANY DIGIT
KIT (CONTAINS L3900200-000 ITEM NO. 9: SUG L3101TSA-FPP ITEM NO. 10: DI L3201TSA-FPP ITEM NO. 11: BL	BOLT 1 CTION 1 SCHA	S AND WASHERS) 2, 3 OR 4 N VALVE ANY DIGIT RGE VALVE ANY DIGIT
KIT (CONTAINS L3900200-000 ITEM NO. 9: SUG L3101TSA-FPP ITEM NO. 10: DI L3201TSA-FPP ITEM NO. 11: BL L3300T03-FPP	BOLT 1 CTION 1 SCHA 1 EED	S AND WASHERS) 2, 3 OR 4 VALVE ANY DIGIT RGE VALVE ANY DIGIT VALVE ANY DIGIT
KIT (CONTAINS L3900200-000 ITEM NO. 9: SUG L3101TSA-FPP ITEM NO. 10: DI L3201TSA-FPP ITEM NO. 11: BL L3300T03-FPP	BOLT 1 CTION 1 SCHA 1 EED	S AND WASHERS) 2, 3 OR 4 VALVE ANY DIGIT RGE VALVE ANY DIGIT VALVE
KIT (CONTAINS L3900200-000 ITEM NO. 9: SU0 L3101TSA-FPP ITEM NO. 10: DI L3201TSA-FPP ITEM NO. 11: BL L3300T03-FPP ITEM NO. 12: FO J40175	BOLT 1 CTION 1 SCHA 1 EED 1 OOT V 1	S AND WASHERS) 2, 3 OR 4 VALVE ANY DIGIT RGE VALVE ANY DIGIT VALVE ANY DIGIT ANY DIGIT ANY DIGIT ANY DIGIT
KIT (CONTAINS L3900200-000 ITEM NO. 9: SUG L3101TSA-FPP ITEM NO. 10: DI L3201TSA-FPP ITEM NO. 11: BL L3300T03-FPP ITEM NO. 12: FC	BOLT 1 CTION 1 SCHA 1 EED 1 OOT V 1	S AND WASHERS) 2, 3 OR 4 VALVE ANY DIGIT RGE VALVE ANY DIGIT VALVE ANY DIGIT ALVE/STRAINER ANY DIGIT ION VALVE
KIT (CONTAINS L3900200-000 ITEM NO. 9: SUI L3101TSA-FPP ITEM NO. 10: DI L3201TSA-FPP ITEM NO. 11: BL L3300T03-FPP ITEM NO. 12: FC J40175 ITEM NO. 13: IN J41879	BOLT 1 CTION 1 SCHA 1 CEED 1 DOT V 1 JECT 1	S AND WASHERS) 2, 3 OR 4 VALVE ANY DIGIT RGE VALVE ANY DIGIT VALVE ANY DIGIT ALVE/STRAINER ANY DIGIT ION VALVE ANY DIGIT
KIT (CONTAINS L3900200-000 ITEM NO. 9: SUI L3101TSA-FPP ITEM NO. 10: DI L3201TSA-FPP ITEM NO. 11: BL L300T03-FPP ITEM NO. 12: FC J40175 ITEM NO. 13: IN	BOLT 1 CTION 1 SCHA 1 CEED 1 DOT V 1 JECT 1	S AND WASHERS) 2, 3 OR 4 VALVE ANY DIGIT RGE VALVE ANY DIGIT VALVE ANY DIGIT ALVE/STRAINER ANY DIGIT ION VALVE ANY DIGIT
KIT (CONTAINS L3900200-000 ITEM NO. 9: SUI L3101TSA-FPP ITEM NO. 10: DI L3201TSA-FPP ITEM NO. 11: BL L3300T03-FPP ITEM NO. 12: FC J40175 ITEM NO. 13: IN J41879	BOLT 1 CTION 1 SCHA 1 CEED 1 DOT V 1 JECT 1	S AND WASHERS) 2, 3 OR 4 VALVE ANY DIGIT RGE VALVE ANY DIGIT VALVE ANY DIGIT ALVE/STRAINER ANY DIGIT ION VALVE ANY DIGIT
KIT (CONTAINS L3900200-000 ITEM NO. 9: SUG L3101TSA-FPP ITEM NO. 10: DI L3201TSA-FPP ITEM NO. 11: BL L3300T03-FPP ITEM NO. 12: FC J40175 ITEM NO. 13: IN J41879 REPLACEMENT	BOLT CTION 1 SCHA 1 EED 1 DOT V 1 JECT 1 FUSE	S AND WASHERS) 2, 3 OR 4 VALVE ANY DIGIT RGE VALVE ANY DIGIT VALVE ANY DIGIT ALVE/STRAINER ANY DIGIT ION VALVE ANY DIGIT E+ SERIES AND E SERIES PUMPS
KIT (CONTAINS L3900200-000 ITEM NO. 9: SUO L3101TSA-FPP ITEM NO. 10: DI L3201TSA-FPP ITEM NO. 11: BL L3300T03-FPP ITEM NO. 12: FO J40175 ITEM NO. 13: IN J41879 REPLACEMENT L9707300-000	BOLT 1 CTION 1 SCHA 1 EED 1 DOT V 1 JECT 1 FUSE 1 1	S AND WASHERS) 2, 3 OR 4 VALVE ANY DIGIT RGE VALVE ANY DIGIT VALVE ANY DIGIT ANY DIGIT ANY DIGIT ION VALVE EXTRAINER EXTRAINER EXTRAINER ANY DIGIT S EXTRAINE EXTRAINE EXTRAIN

There is a KOPkit (rebuild kit) available for your pump that includes items 1, 2, 5, 7, 8, 9, 10 and a bleed valve o-ring

L/0 4011 LL.					
Model	L B 0 2	SA - P1	rsa-	ххх	
KOPkit Number	2	Р 1	rs a		= K2PTSA

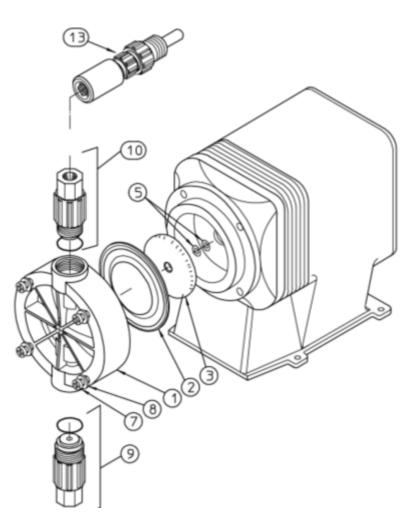
PTS7 WET END PARTS The following part numbers are the pump models with liquid end code PTS7 in the model EXAMPLE: LPG5SA-PTS7-XXX

Use the fourth digit in the model number from your pump to identify the part numbers below

EXAMPLE MODEL:

Position	1	2	3	4	5	6	-	7	8	9	10	-	11	12	13
Model:	L	Ρ	G	5	S	А	-	Ρ	Т	S	7	-	Х	Х	Х

For example the pump head (ITEM #1) for this pump would be: Part Number: L0200500-FPP



QTY	DIGIT IN POSITION NUMBER FOUR OF THE MODEL NUMBER
MP HE	EAD (FPP)
1	4
1	5
1	6
1	7
1	8
PHRA	GM
1	4
1	5
1	6
1	7
1	8
FLEC	FION PLATE
1	4
1	5
1	6
1	7
	8
IM (0-2	2 REQUIRED)
I M (0-2 0-2	2 REQUIRED) ANY DIGIT
0-2	ANY DIGIT P HEAD SCREWS AND WASHERS
0-2 PUMI BOLT	ANY DIGIT P HEAD SCREWS AND WASHERS S AND WASHERS)
0-2 PUMI BOLT	ANY DIGIT P HEAD SCREWS AND WASHERS S AND WASHERS) 4
0-2 PUMI BOLT 1	ANY DIGIT P HEAD SCREWS AND WASHERS 'S AND WASHERS) 4 5, 6 OR 7
0-2 PUMI BOLT 1 1 1	ANY DIGIT P HEAD SCREWS AND WASHERS S AND WASHERS) 4 5, 6 OR 7 8
0-2 PUMI BOLT 1 1 1 CTION	ANY DIGIT P HEAD SCREWS AND WASHERS S AND WASHERS) 4 5, 6 OR 7 8 N VALVE
0-2 PUMI BOLT 1 1 CTION 1	ANY DIGIT P HEAD SCREWS AND WASHERS S AND WASHERS) 4 5, 6 OR 7 8 N VALVE ANY DIGIT
0-2 PUMI BOLT 1 1 1 CTION 1 SCHA	ANY DIGIT P HEAD SCREWS AND WASHERS S AND WASHERS) 4 5, 6 OR 7 8 N VALVE ANY DIGIT RGE VALVE
0-2 PUMI BOLT 1 1 CTION 1 SCHA 1	ANY DIGIT P HEAD SCREWS AND WASHERS S AND WASHERS) 4 5, 6 OR 7 8 N VALVE ANY DIGIT RGE VALVE ANY DIGIT
0-2 PUMI BOLT 1 1 CTION 1 SCHA 1	ANY DIGIT P HEAD SCREWS AND WASHERS S AND WASHERS) 4 5, 6 OR 7 8 N VALVE ANY DIGIT RGE VALVE
0-2 PUMI BOLT 1 1 1 CTION 1 SCHA 1 -EED	ANY DIGIT P HEAD SCREWS AND WASHERS S AND WASHERS) 4 5, 6 OR 7 8 VALVE ANY DIGIT RGE VALVE ANY DIGIT VALVE
0-2 PUMI BOLT 1 1 1 CTION 1 SCHA 1 -EED	ANY DIGIT P HEAD SCREWS AND WASHERS S AND WASHERS) 4 5, 6 OR 7 8 N VALVE ANY DIGIT RGE VALVE ANY DIGIT
0-2 PUMI BOLT 1 1 1 CTION 1 SCHA SCHA 1 -EED DOT V	ANY DIGIT P HEAD SCREWS AND WASHERS S AND WASHERS) 4 5, 6 OR 7 8 N VALVE ANY DIGIT RGE VALVE ANY DIGIT VALVE ANY DIGIT VALVE
0-2 PUMI BOLT 1 1 1 CTION 1 SCHA 1 SCHA 1 -EED DOT V	ANY DIGIT P HEAD SCREWS AND WASHERS S AND WASHERS) 4 5, 6 OR 7 8 N VALVE ANY DIGIT RGE VALVE ANY DIGIT VALVE VALVE VALVE
0-2 PUMI BOLT 1 1 1 CTION 1 SCHA 1 SCHA 1 SCHA 1 JECT 1 1 1 1 1 1 1 1 1 1 1 1 1	ANY DIGIT P HEAD SCREWS AND WASHERS S AND WASHERS) 4 5, 6 OR 7 8 N VALVE ANY DIGIT RGE VALVE ANY DIGIT VALVE VALVE VALVE ION VALVE ANY DIGIT
0-2 PUMI BOLT 1 1 1 CTION 1 SCHA 1 SCHA 1 -EED DOT V	ANY DIGIT P HEAD SCREWS AND WASHERS S AND WASHERS) 4 5, 6 OR 7 8 VALVE ANY DIGIT RGE VALVE ANY DIGIT VALVE ION VALVE ANY DIGIT S
0-2 PUMI BOLT 1 1 1 CTION 1 SCHA 1 SCHA 1 SCHA 1 JECT 1 1 1 1 1 1 1 1 1 1 1 1 1	ANY DIGIT P HEAD SCREWS AND WASHERS S AND WASHERS) 4 5, 6 OR 7 8 N VALVE ANY DIGIT RGE VALVE ANY DIGIT VALVE VALVE VALVE ION VALVE ANY DIGIT
0-2 PUMI BOLT 1 1 1 CTION 1 SCHA SCHA 5 CTION 1 SCHA 1 5 CTION 1 5 CTION 1 5 CTION 1 5 CTION 1 5 CTION 1 5 CTION 5	ANY DIGIT P HEAD SCREWS AND WASHERS S AND WASHERS) 4 5, 6 OR 7 8 N VALVE ANY DIGIT RGE VALVE ANY DIGIT VALVE ANY DIGIT VALVE EXTRAINER ION VALVE ANY DIGIT S E+ SERIES AND E SERIES PUMPS
0-2 PUMI BOLT 1 1 1 CTION 1 SCHA 1 SCHA 1 SCHA 1 SCHA 1 FUSE 1 1 FUSE 1	ANY DIGIT P HEAD SCREWS AND WASHERS S AND WASHERS) 4 5, 6 OR 7 8 N VALVE ANY DIGIT RGE VALVE ANY DIGIT VALVE ANY DIGIT VALVE EXALVE ANY DIGIT S E+ SERIES AND E SERIES PUMPS WITH FUSE HOLDER A+, C, C+ AND E SERIES PUMPS
	1 1 1 1 1 PHRA 1 1 1 1 1 1 1 1 1 1 1 1 1 1 1 1 1 1 1

There is a KOPkit (rebuild kit) available for your pump that includes items 1, 2, 5, 7, 8, 9, 10 and a bleed valve o-ring

EXAMPLE:			-													-
Model	L	Ρ	G	5	S	А	-	Ρ	Т	S	7	-	Х	Х	Х	
KOPkit Number				5				Ρ	Т	S	7					= K5PTS7

PTSB WET END PARTS

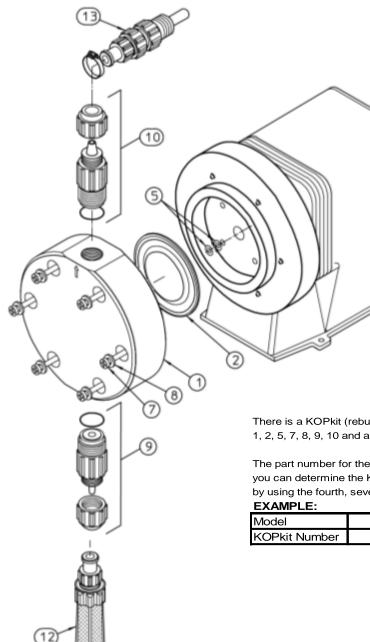
The following part numbers are the pump models with liquid end code PTSB in the model EXAMPLE: LPH8MA-PTSB-XXX

Use the fourth digit in the model number from your pump to identify the part numbers below

EXAMPLE MODEL:

Position	1	2	3	4	5	6	-	7	8	9	10	-	11	12	13
Model:	L	Ρ	Н	8	М	А	-	Ρ	Т	S	В	-	Х	Х	Х
East accounted to the															

For example the pump head (ITEM #1) for this pump would be: Part Number: L0200800-PPL



PART NUMBER	οτγ	DIGIT IN POSITION NUMBER
	-	FOUR OF THE MODEL NUMBER
ITEM NO. 1: PUI	MP HE	EAD (PPL)
L0200800-PPL	1	8
ITEM NO. 2: DIA	PHRA	GM
L0301600-THY	1	8
ITEM NO. 3: DEI	FLEC	TION PLATE
NONE		
ITEM NO. 5: SHI	M (0-2	2 REQUIRED)
L9901200-BRS	0-2	8
ITEM NO. 7 & 8:	PUM	P HEAD SCREWS AND WASHERS
KIT (CONTAINS	BOLT	S AND WASHERS)
L3900600-000	1	8
ITEM NO. 9: SU	CTION	N VALVE
L3101TSB-FPP	1	8
ITEM NO. 10: DI	SCHA	RGEVALVE
L3201TSB-FPP	1	8
ITEM NO. 11: BL	EED	VALVE
NO BLEED VALVE		
ITEM NO. 12: FC	от и	ALVE/STRAINER
J60501	1	8
ITEM NO. 13: IN	JECT	ION VALVE
J61486	1	8
REPLACEMENT	FUSE	S
L9707300-000	1	E+ SERIES AND E SERIES PUMPS WITH FUSE HOLDER
L9711200-000	1	A+, C, C+ AND E SERIES PUMPS WITH PC BOARD MOUNTED FUSE
L9704700-000	1	SERIES E-DC PUMPS
L9700700-250	1	SERIES MP PUMP-CIRCUIT

There is a KOPkit (rebuild kit) available for your pump that includes items 1, 2, 5, 7, 8, 9, 10 and a bleed valve o-ring

Model	<u> L</u> PH	8 M A	-	Ρ	Т	S	В	-	Х	Х	Х	
KOPkit Number		8		Ρ	Т	S	В					= K8PTSB

PTSC WET END PARTS

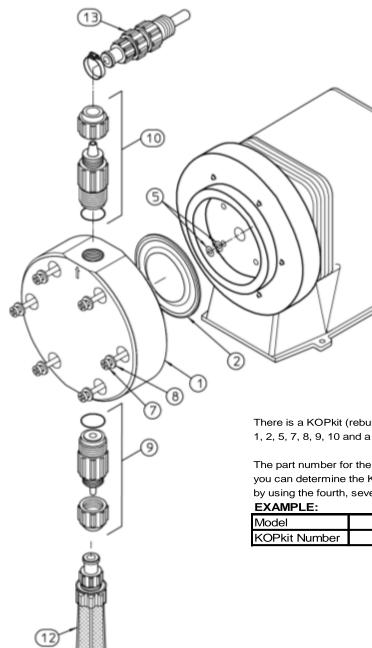
The following part numbers are the pump models with liquid end code PTSC in the model EXAMPLE: LPH8MA-PTSC-XXX

Use the fourth digit in the model number from your pump to identify the part numbers below

EXAMPLE MODEL:

Position	1	2	3	4	5	6	-	7	8	9	10	-	11	12	13
Model:	L	Ρ	Н	8	Μ	А	-	Ρ	Т	S	С	-	Х	Х	Х
East answer to the mean the and (ITEN #4) for this means and the															

For example the pump head (ITEM #1) for this pump would be: Part Number: L0200800-PPL



PART NUMBER	οτν	DIGIT IN POSITION NUMBER
		FOUR OF THE MODEL NUMBER
ITEM NO. 1: PU	MP H	EAD (PPL)
L0200800-PPL	1	8
ITEM NO. 2: DIA	PHRA	GM
L0301600-THY	1	8
ITEM NO. 3: DE	FLEC	TION PLATE
NOT USED ON THE	SE MO	ODELS
ITEM NO. 5: SH	IM (0-2	2 REQUIRED)
L9901200-BRS	0-2	8
		P HEAD SCREWS AND WASHERS
KIT (CONTAINS	BOLT	S AND WASHERS)
L3900600-000	1	8
ITEM NO. 9: SU	CTION	N VALVE
L3101TSC-FPP	1	8
ITEM NO. 10: DI	SCHA	RGEVALVE
L3201TSC-FPP	1	8
ITEM NO. 11: BI	LEED	VALVE
NO BLEED VALVE		
ITEM NO. 12: FC	оот и	ALVE/STRAINER
J60503	1	8
ITEM NO. 13: IN	JECT	ION VALVE
J41920	1	8
REPLACEMENT	FUSE	S
L9707300-000	1	E+ SERIES AND E SERIES PUMPS WITH FUSE HOLDER
L9711200-000	1	A+, C, C+ AND E SERIES PUMPS WITH PC BOARD MOUNTED FUSE
L9704700-000	1	SERIES E-DC PUMPS
L9700700-250	1	SERIES MP PUMP-CIRCUIT
available for your		that includes items

There is a KOPkit (rebuild kit) available for your pump that includes items 1, 2, 5, 7, 8, 9, 10 and a bleed valve o-ring

Model	LPH8MA	PTSC	- X X X	
KOPkit Number	8	PTSC		= K8PTSC

PTT1 WET END PARTS

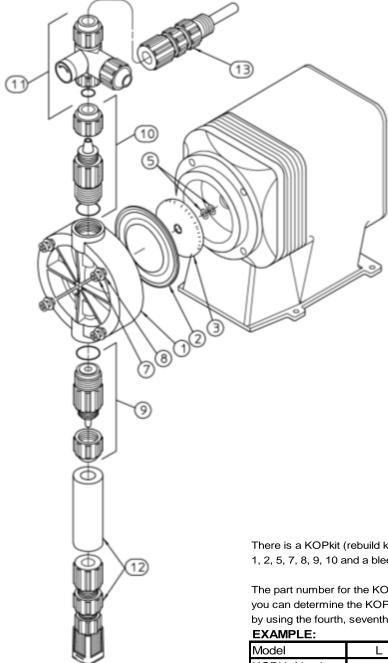
The following part numbers are the pump models with liquid end code PTT1 in the model ${\sf EXAMPLE}:$ LB64SA-PTT1-XXX

Use the fourth digit in the model number from your pump to identify the part numbers below

EXAMPL	F	MO	DFI ·

Position	1	2	3	4	5	6	-	7	8	9	10	-	11	12	13
Model:	L	В	6	4	S	А	-	Ρ	Т	Т	1	-	Х	Х	Х

For example the pump head (ITEM #1) for this pump would be: Part Number: L0200400-FPP



PART NUMBER	QTY	DIGIT IN POSITION NUMBER FOUR OF THE MODEL NUMBER
ITEM NO. 1: PUI	MP H	EAD (FPP)
L0200900-FPP	1	2
L0200300-FPP	1	3
L0200400-FPP	1	4
ITEM NO. 2: DIA	PHRA	GM
L0300900-THY	1	2
L0301000-THY	1	3
L0301100-THY	1	4
ITEM NO. 3: DEF	FLEC	FION PLATE
L2100200-FPP	1	2
L2100300-FPP	1	3
L2100400-FPP	1	4
ITEM NO. 5: SHI	M (0-2	2 REQUIRED)
L9901200-BRS	0-2	ANY DIGIT
		P HEAD SCREWS AND WASHERS 'S AND WASHERS)
L3900200-000	1	2, 3 OR 4
ITEM NO. 9: SUG	OITC	N VALVE
L3101TT1-FPP	1	ANY DIGIT
ITEM NO. 10: DI	SCHA	RGE VALVE
L3201TT1-FPP	1	ANY DIGIT
	1	ANY DIGIT
L3201TT1-FPP ITEM NO. 11: BL L3300T01-FPP	1 .EED 1	ANY DIGIT VALVE ANY DIGIT
L3201TT1-FPP	1 .EED 1	ANY DIGIT VALVE ANY DIGIT
L3201TT1-FPP ITEM NO. 11: BL L3300T01-FPP	1 .EED 1	ANY DIGIT VALVE ANY DIGIT
L3201TT1-FPP ITEM NO. 11: BL L3300T01-FPP ITEM NO. 12: FC	1 EED 1 OOT V 1	ANY DIGIT VALVE ANY DIGIT ALVE/STRAINER ANY DIGIT
L3201TT1-FPP ITEM NO. 11: BL L3300T01-FPP ITEM NO. 12: FC J40169	1 EED 1 OOT V 1	ANY DIGIT VALVE ANY DIGIT ALVE/STRAINER ANY DIGIT
L3201TT1-FPP ITEM NO. 11: BL L3300T01-FPP ITEM NO. 12: FC J40169 ITEM NO. 13: IN	1 EED 1 OOT V 1 JECT 1	ANY DIGIT VALVE ANY DIGIT ALVE/STRAINER ANY DIGIT ION VALVE ANY DIGIT
L3201TT1-FPP ITEM NO. 11: BL L3300T01-FPP ITEM NO. 12: FC J40169 ITEM NO. 13: IN J41874	1 EED 1 OOT V 1 JECT 1	ANY DIGIT VALVE ANY DIGIT ALVE/STRAINER ANY DIGIT ION VALVE ANY DIGIT
L3201TT1-FPP ITEM NO. 11: BL L3300T01-FPP ITEM NO. 12: FC J40169 ITEM NO. 13: IN J41874 REPLACEMENT	1 .EED 1 00T V 1 JECT 1 FUSE	ANY DIGIT VALVE ANY DIGIT ALVE/STRAINER ANY DIGIT ON VALVE ANY DIGIT S E+ SERIES AND E SERIES PUMPS
L3201TT1-FPP ITEM NO. 11: BL L3300T01-FPP ITEM NO. 12: FC J40169 ITEM NO. 13: IN J41874 REPLACEMENT L9707300-000	1 .EED 1 0OT V 1 JECT 1 FUSE 1	ANY DIGIT VALVE ANY DIGIT ALVE/STRAINER ANY DIGIT ON VALVE ANY DIGIT S E+ SERIES AND E SERIES PUMPS WITH FUSE HOLDER A+, C, C+ AND E SERIES PUMPS

There is a KOPkit (rebuild kit) available for your pump that includes items 1, 2, 5, 7, 8, 9, 10 and a bleed valve o-ring

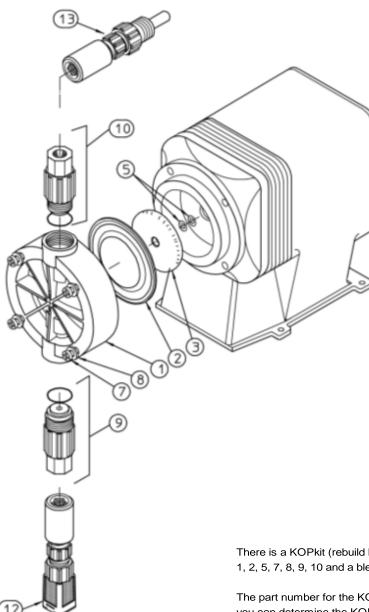
Model	L	В	6	4	S	А	-	Ρ	Т	Т	1	-	Х	Х	Х]
KOPkit Number				4				Ρ	Т	Т	1					= K4PTT [,]

PTT2 WET END PARTS The following part numbers are the pump models with liquid end code PTT2 in the model EXAMPLE: LB64SA-PTT2-XXX

Use the fourth digit in the model number from your pump to identify the part numbers below

EXAMPLE MOD	EL:														
Position	1	2	3	4	5	6	-	7	8	9	10	-	11	12	13
Model:	L	В	6	4	S	А	-	Ρ	Т	Т	2	-	Х	Х	Х

For example the pump head (ITEM #1) for this pump would be: Part Number: L0200400-FPP



PART NUMBER	QTY	DIGIT IN POSITION NUMBER FOUR OF THE MODEL NUMBER
ITEM NO. 1: PU	MP HE	EAD (FPP)
L0200900-FPP	1	2
L0200300-FPP	1	3
L0200400-FPP	1	4
ITEM NO. 2: DIA	PHRA	GM
L0300900-THY	1	2
L0301000-THY	1	3
L0301100-THY	1	4
ITEM NO. 3: DEF	FLEC	TION PLATE
L2100200-FPP	1	2
L2100300-FPP	1	3
L2100400-FPP	1	4
ITEM NO. 5: SHI	M (0-2	2 REQUIRED)
L9901200-BRS	0-2	ANY DIGIT
		P HEAD SCREWS AND WASHERS S AND WASHERS)
KIT (CONTAINS L3900200-000	BOLT 1	S AND WASHERS) 2, 3 OR 4
KIT (CONTAINS	BOLT 1	S AND WASHERS) 2, 3 OR 4
KIT (CONTAINS L3900200-000 ITEM NO. 9: SUO L3101TT2-FPP	BOLT 1 CTION	S AND WASHERS) 2, 3 OR 4 N VALVE ANY DIGIT
KIT (CONTAINS L3900200-000 ITEM NO. 9: SU(BOLT 1 CTION	S AND WASHERS) 2, 3 OR 4 N VALVE ANY DIGIT
KIT (CONTAINS L3900200-000 ITEM NO. 9: SUO L3101TT2-FPP	BOLT 1 CTION	S AND WASHERS) 2, 3 OR 4 N VALVE ANY DIGIT
KIT (CONTAINS L3900200-000 ITEM NO. 9: SU(L3101TT2-FPP ITEM NO. 10: DI	BOLT 1 CTION 1 SCHA 1	S AND WASHERS) 2, 3 OR 4 N VALVE ANY DIGIT RGE VALVE ANY DIGIT
KIT (CONTAINS L3900200-000 ITEM NO. 9: SU(L3101TT2-FPP ITEM NO. 10: DI L3201TT2-FPP	BOLT 1 CTION 1 SCHA 1	S AND WASHERS) 2, 3 OR 4 N VALVE ANY DIGIT RGE VALVE ANY DIGIT
KIT (CONTAINS L3900200-000 ITEM NO. 9: SUC L3101TT2-FPP ITEM NO. 10: DI L3201TT2-FPP ITEM NO. 11: BL NO BLEED VALVE	BOLT 1 SCHA 1 .EED	S AND WASHERS) 2, 3 OR 4 N VALVE ANY DIGIT RGE VALVE ANY DIGIT
KIT (CONTAINS L3900200-000 ITEM NO. 9: SUC L3101TT2-FPP ITEM NO. 10: DIS L3201TT2-FPP ITEM NO. 11: BL NO BLEED VALVE ITEM NO. 12: FC J40180	BOLT 1 CTION 1 SCHA 1 EED DOT V	S AND WASHERS) 2, 3 OR 4 VALVE ANY DIGIT RGE VALVE ANY DIGIT VALVE ANY DIGIT ANY DIGIT
KIT (CONTAINS L3900200-000 ITEM NO. 9: SUG L3101TT2-FPP ITEM NO. 10: DIS L3201TT2-FPP ITEM NO. 11: BL NO BLEED VALVE ITEM NO. 12: FC	BOLT 1 CTION 1 SCHA 1 EED DOT V	S AND WASHERS) 2, 3 OR 4 VALVE ANY DIGIT RGE VALVE ANY DIGIT VALVE ANY DIGIT ANY DIGIT
KIT (CONTAINS L3900200-000 ITEM NO. 9: SUC L3101TT2-FPP ITEM NO. 10: DIS L3201TT2-FPP ITEM NO. 11: BL NO BLEED VALVE ITEM NO. 12: FC J40180	BOLT 1 CTION 1 SCHA 1 EED DOT V	S AND WASHERS) 2, 3 OR 4 VALVE ANY DIGIT RGE VALVE ANY DIGIT VALVE ANY DIGIT ANY DIGIT ANY DIGIT
KIT (CONTAINS L3900200-000 ITEM NO. 9: SUG L3101T12-FPP ITEM NO. 10: DIS L3201T12-FPP ITEM NO. 11: BL NO BLEED VALVE ITEM NO. 12: FC J40180 ITEM NO. 13: IN	BOLT 1 CTION 1 SCHA 1 EED OOT V 1 JECT	S AND WASHERS) 2, 3 OR 4 VALVE ANY DIGIT RGE VALVE ANY DIGIT VALVE ANY DIGIT ION VALVE ANY DIGIT ION VALVE ANY DIGIT
KIT (CONTAINS L3900200-000 ITEM NO. 9: SUG L3101TT2-FPP ITEM NO. 10: DIS L3201TT2-FPP ITEM NO. 11: BL NO BLEED VALVE ITEM NO. 12: FC J40180 ITEM NO. 13: IN J41895	BOLT 1 CTION 1 SCHA 1 EED OOT V 1 JECT	S AND WASHERS) 2, 3 OR 4 VALVE ANY DIGIT RGE VALVE ANY DIGIT VALVE ANY DIGIT ION VALVE ANY DIGIT ION VALVE ANY DIGIT
KIT (CONTAINS L3900200-000 ITEM NO. 9: SUC L3101TT2-FPP ITEM NO. 10: DIS L3201TT2-FPP ITEM NO. 11: BL NO BLEED VALVE ITEM NO. 12: FC J40180 ITEM NO. 13: IN J41895 REPLACEMENT	BOLT 1 CTION 1 SCHA 1 EED 0OT V 1 JECT 1 FUSE	S AND WASHERS) 2, 3 OR 4 VALVE ANY DIGIT RGE VALVE ANY DIGIT VALVE ANY DIGIT ION VALVE ANY DIGIT S E+ SERIES AND E SERIES PUMPS
KIT (CONTAINS L3900200-000 ITEM NO. 9: SUC L3101TT2-FPP ITEM NO. 10: DIS L3201TT2-FPP ITEM NO. 11: BL NO BLEED VALVE ITEM NO. 12: FC J40180 ITEM NO. 13: IN J41895 REPLACEMENT L9707300-000	BOLT 1 CTION 1 SCHA 1 EED 0OT V 1 JECT 1 FUSE 1	S AND WASHERS) 2, 3 OR 4 VALVE ANY DIGIT RGE VALVE ANY DIGIT VALVE ANY DIGIT ON VALVE ANY DIGIT E+ SERIES AND E SERIES PUMPS WITH FUSE HOLDER A+, C, C+ AND E SERIES PUMPS

There is a KOPkit (rebuild kit) available for your pump that includes items 1, 2, 5, 7, 8, 9, 10 and a bleed valve o-ring

Model	L B 6 4	4 S A - P T T 2	- X X X
KOPkit Number	4	1 PTT2	

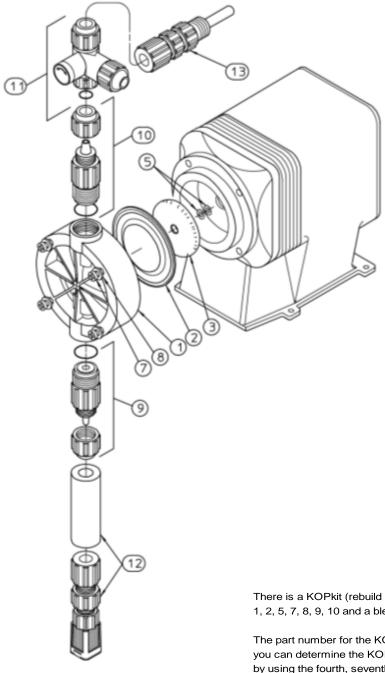
PTT3 WET END PARTS The following part numbers are the pump models with liquid end code PTT3 in the model EXAMPLE: LPH7SA-PTT3-XXX

Use the fourth digit in the model number from your pump to identify the part numbers below

EXAMPLE MODEL:

Position	1	2	3	4	5	6	-	7	8	9	10	-	11	12	13
Model:	L	Ρ	Н	7	S	А	-	Ρ	Т	Т	3	-	Х	Х	Х

For example the pump head (ITEM #1) for this pump would be: Part Number: L0200700-FPP



PART NUMBER	QTY	DIGIT IN POSITION NUMBER FOUR OF THE MODEL NUMBER
ITEM NO. 1: PUI	MP HE	EAD (FPP)
L0200400-FPP	1	4
L0200500-FPP	1	5
L0200600-FPP	1	6
L0200700-FPP	1	7
ITEM NO. 2: DIA	PHRA	GM
L0301100-THY	1	4
L0301200-THY	1	5
L0301300-THY	1	6
L0301400-THY	1	7
ITEM NO. 3: DEF	LEC	FION PLATE
L2100400-FPP	1	4
L2100500-FPP	1	5
L2100600-FPP	1	6
L2100700-FPP	1	7
ITEM NO. 5: SHI	M (0-2	2 REQUIRED)
L9901200-BRS	0-2	ANY DIGIT
		P HEAD SCREWS AND WASHERS 'S AND WASHERS)
L3900200-000	1	4
L3900300-000	1	5, 6 OR 7
ITEM NO. 9: SUG		I VALVE
L3101TT3-FPP	1	ANY DIGIT
ITEM NO. 10: DI	SCHA	RGE VALVE
L3201TT3-FPP	1	ANY DIGIT
ITEM NO. 11: BL	EED	VALVE
L3300T03-FPP	1	ANY DIGIT
ITEM NO. 12: FC	от и	ALVE/STRAINER
J40171	1	ANY DIGIT
ITEM NO. 13: IN	JECT	ION VALVE
J41875	1	ANY DIGIT
REPLACEMENT	FUSE	S
L9707300-000	1	E+ SERIES AND E SERIES PUMPS WITH FUSE HOLDER
L9711200-000	1	A+, C, C+ AND E SERIES PUMPS WITH PC BOARD MOUNTED FUSE
L9704700-000	1	SERIES E-DC PUMPS
L9700700-250	1	SERIES MP PUMP-CIRCUIT

There is a KOPkit (rebuild kit) available for your pump that includes items 1, 2, 5, 7, 8, 9, 10 and a bleed valve o-ring

Model	L	Ρ	Н	7	М	А	-	Ρ	Т	Т	3	-	Х	Х	Х	
KOPkit Number				7				Ρ	Т	Т	3					= K7P

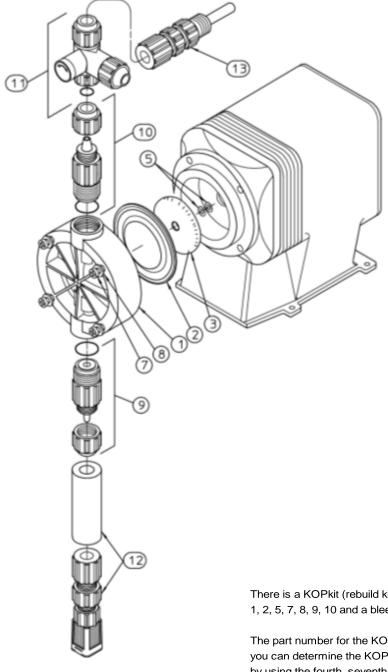
PVT1 WET END PARTS The following part numbers are the pump models with liquid end code PVT1 in the model EXAMPLE: LPA2SA-PVT1-XXX

Use the fourth digit in the model number from your pump to identify the part numbers below

EXAMPLE MODEL:	
----------------	--

Position	1	2	3	4	5	6	-	7	8	9	10	-	11	12	13
Model:	L	Ρ	А	2	S	А	-	Ρ	V	Т	1	-	Х	Х	Х

For example the pump head (ITEM #1) for this pump would be: Part Number: L0200900-FPP



PART NUMBER	QTY	DIGIT IN POSITION NUMBER FOUR OF THE MODEL NUMBER
ITEM NO. 1: PUI	MP HE	EAD (FPP)
L0200900-FPP	1	2
L0200300-FPP	1	3
L0200400-FPP	1	4
ITEM NO. 2: DIA	PHRA	GM
L0300900-THY	1	2
L0301000-THY	1	3
L0301100-THY	1	4
ITEM NO. 3: DEF	FLEC	FION PLATE
L2100200-FPP	1	2
L2100300-FPP	1	3
L2100400-FPP	1	4
ITEM NO. 5: SHI	M (0-2	2 REQUIRED)
L9901200-BRS	0-2	ANY DIGIT
		P HEAD SCREWS AND WASHERS S AND WASHERS)
ITEM NO. 9: SU		2, 3 OR 4
L3101VT1-FPP	1	
ITEM NO. 10: DI		
L3201VT1-FPP	1	
ITEM NO. 11: BL		-
L3300V01-FPP	1	ANY DIGIT
ITEM NO. 12: FC		_
J40124	1	ANY DIGIT
ITEM NO. 13: IN	JECT	
J41774	1	ANY DIGIT
REPLACEMENT	FUSE	-
L9707300-000	1	E+ SERIES AND E SERIES PUMPS WITH FUSE HOLDER
L9711200-000	1	A+, C, C+ AND E SERIES PUMPS WITH PC BOARD MOUNTED FUSE
L9704700-000	1	SERIES E-DC PUMPS
L9700700-250	1	SERIES MP PUMP-CIRCUIT

There is a KOPkit (rebuild kit) available for your pump that includes items 1, 2, 5, 7, 8, 9, 10 and a bleed valve o-ring

Model	LPA2SA-	PVT1	- X X X	
KOPkit Number	2	PVT1		= K4PVT1

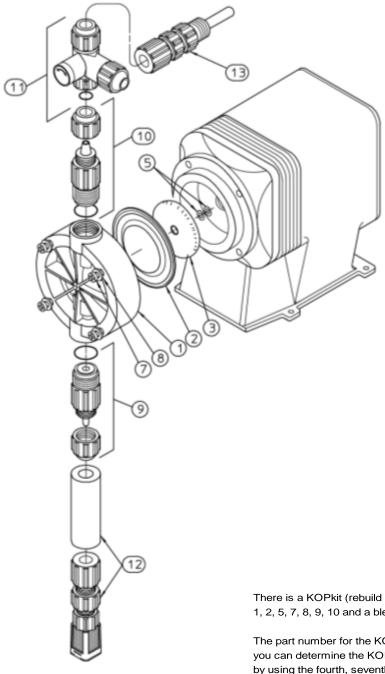
PVT3 WET END PARTS The following part numbers are the pump models with liquid end code PVT3 in the model EXAMPLE: LPH7MA-PVT3-XXX

Use the fourth digit in the model number from your pump to identify the part numbers below

EXAMPLE MODEL:

Position	1	2	3	4	5	6	-	7	8	9	10	-	11	12	13
Model:	L	Ρ	Н	7	S	А	-	Ρ	V	Т	3	-	Х	Х	Х

For example the pump head (ITEM #1) for this pump would be: Part Number: L0200700-FPP



PART NUMBER	QTY	DIGIT IN POSITION NUMBER FOUR OF THE MODEL NUMBER
ITEM NO. 1: PUI	ИР НЕ	
L0200400-FPP	1	4
L0200500-FPP	1	5
L0200600-FPP	1	6
L0200700-FPP	1	7
ITEM NO. 2: DIA	PHRA	GM
L0301100-THY	1	4
L0301200-THY	1	5
L0301300-THY	1	6
L0301400-THY	1	7
ITEM NO. 3: DEI	LEC	FION PLATE
L2100400-FPP	1	4
L2100500-FPP	1	5
L2100600-FPP	1	6
L2100700-FPP	1	7
ITEM NO. 5: SHI	M (0-2	2 REQUIRED)
L9901200-BRS	0-2	ANY DIGIT
		P HEAD SCREWS AND WASHERS S AND WASHERS)
L3900200-000	1	4
L3900300-000	1	5, 6 OR 7
ITEM NO. 9: SU	CTION	I VALVE
L3101VT3-FPP	1	ANY DIGIT
ITEM NO. 10: DI	SCHA	RGE VALVE
L3201VT3-FPP	1	ANY DIGIT
ITEM NO. 11: BL	EED	VALVE
L3300V03-FPP	1	ANY DIGIT
ITEM NO. 12: FC	οτ ν	ALVE/STRAINER
J40125	1	ANY DIGIT
ITEM NO. 13: IN	JECT	ION VALVE
J41775	1	ANY DIGIT
REPLACEMENT	FUSE	S
L9707300-000	1	E+ SERIES AND E SERIES PUMPS WITH FUSE HOLDER
L9711200-000	1	A+, C, C+ AND E SERIES PUMPS WITH PC BOARD MOUNTED FUSE
L9704700-000	1	SERIES E-DC PUMPS
L9700700-250	1	SERIES MP PUMP-CIRCUIT

There is a KOPkit (rebuild kit) available for your pump that includes items 1, 2, 5, 7, 8, 9, 10 and a bleed valve o-ring

Model	LI	ΡН	7	ΜА	-	ΡV	Т	3	-	Х	Х	Х
KOPkit Number			7			ΡV	Т	3				

PTT4 WET END PARTS

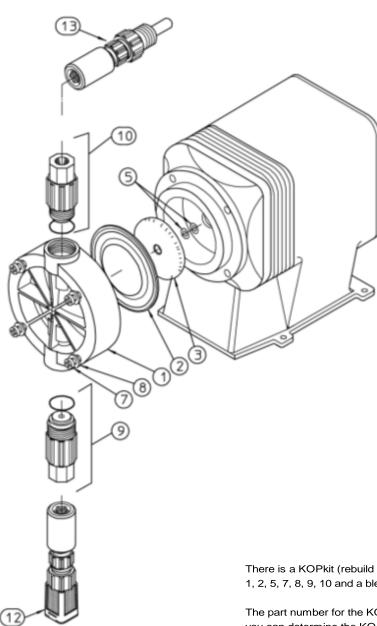
The following part numbers are the pump models with liquid end code PTT4 in the model EXAMPLE: LPH7SA-PTT4-XXX

Use the fourth digit in the model number from your pump to identify the part numbers below

EXAMP		
EAAIVIP	พบบ	EL:

Position	1	2	3	4	5	6	-	7	8	9	10	-	11	12	13
Model:	L	Ρ	Н	7	S	А	-	Ρ	Т	Т	4	-	Х	Х	Х

For example the pump head (ITEM #1) for this pump would be: Part Number: L0200700-FPP



PART NUMBER		DIGIT IN POSITION NUMBER FOUR OF THE MODEL NUMBER
ITEM NO. 1: PUI	MP HE	EAD (FPP)
L0200400-FPP	1	4
L0200500-FPP	1	5
L0200600-FPP	1	6
L0200700-FPP	1	7
ITEM NO. 2: DIA	PHRA	GM
L0301100-THY	1	4
L0301200-THY	1	5
L0301300-THY	1	6
L0301400-THY	1	7
ITEM NO. 3: DE	FLEC	TION PLATE
L2100400-FPP	1	4
L2100500-FPP	1	5
L2100600-FPP	1	6
L2100700-FPP	1	7
ITEM NO. 5: SH	M (0-2	2 REQUIRED)
L9901200-BRS	0-2	ANY DIGIT
		P HEAD SCREWS AND WASHERS 'S AND WASHERS)
L3900200-000	1	4
L3900300-000	1	5, 6 OR 7
ITEM NO. 9: SU	OITC	N VALVE
L3101TT4-FPP	1	ANY DIGIT
ITEM NO. 10: DI	SCHA	RGE VALVE
L3201TT4-FPP	1	ANY DIGIT
ITEM NO. 11: BL	EED	VALVE
NO BLEED VALVE		
ITEM NO. 12: FC	от и	ALVE/STRAINER
J40180	1	ANY DIGIT
ITEM NO. 13: IN	JECT	ION VALVE
J41895	1	ANY DIGIT
REPLACEMENT	FUSE	S
L9707300-000	1	E+ SERIES AND E SERIES PUMPS WITH FUSE HOLDER
L9711200-000	1	A+, C, C+ AND E SERIES PUMPS WITH PC BOARD MOUNTED FUSE
L9704700-000	1	SERIES E-DC PUMPS
L9700700-250	1	SERIES MP PUMP-CIRCUIT
	•	

There is a KOPkit (rebuild kit) available for your pump that includes items 1, 2, 5, 7, 8, 9, 10 and a bleed valve o-ring

Model	L	РН	7	S	А	-	Ρ	Т	Т	4	-	Х	Х	Х	
KOPkit Number		_	7				Ρ	Т	Т	4					= K7PTT4

PTT5 WET END PARTS

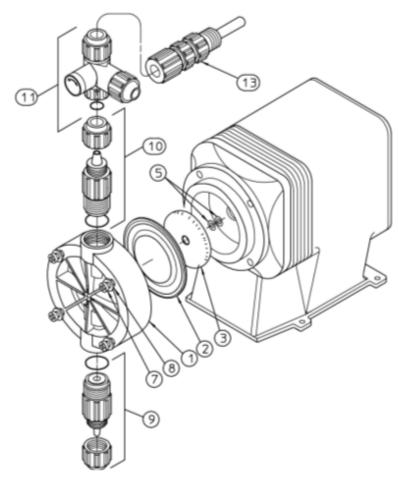
The following part numbers are the pump models with liquid end code PTT5 in the model ${\sf EXAMPLE}:$ LPH7SA-PTT5-XXX

Use the fourth digit in the model number from your pump to identify the part numbers below

EXAMPLE MODEL:

Position	1	2	3	4	5	6	-	7	8	9	10	-	11	12	13
Model:	L	Ρ	Н	7	S	А	-	Ρ	Т	Т	5	-	Х	Х	Х
For example the	numn	h	aar	1/1	FER	<u>И</u> #	1)	for	thi	e r	um	n v	VOU	ld h	<u>o</u> .

For example the pump head (ITEM #1) for this pump would be: Part Number: L0200700-FPP



PART NUMBER	QTY	DIGIT IN POSITION NUMBER FOUR OF THE MODEL NUMBER						
ITEM NO. 1: PUN	MP HE	EAD (FPP)						
L0200300-FPP	1	3						
L0200400-FPP	1	4						
L0200500-FPP	1	5						
L0200600-FPP	1	6						
L0200700-FPP	1	7						
ITEM NO. 2: DIA	PHRA	GM						
L0301000-THY	1	3						
L0301100-THY	1	4						
L0301200-THY	1	5						
L0301300-THY	1	6						
L0301400-THY	1	7						
ITEM NO. 3: DEF	FLECT	FION PLATE						
L2100300-FPP	1	3						
L2100400-FPP	1	4						
L2100500-FPP	1	5						
L2100600-FPP	1	6						
L2100700-FPP	1	7						
ITEM NO. 5: SHI	M (0-2	2 REQUIRED)						
L9901200-BRS	0-2	ANY DIGIT						
		MP HEAD SCREWS AND WASHER: TS AND WASHERS)						
L3900200-000	1	3 OR 4						
L3900300-000	1	5, 6 OR 7						
ITEM NO. 9: SUG		I VALVE						
L3101TT7-FPP	1	ANY DIGIT						
ITEM NO. 10: DI	SCHA	RGE VALVE						
L3201TT5-FPP	1	ANY DIGIT						
ITEM NO. 11: BL	EED	VALVE						
L3300T03-FPP	1	ANY DIGIT						
ITEM NO. 12: FC	от v	ALVE/STRAINER						
NONE								
ITEM NO. 13: IN	JECT	ECTION VALVE						
J41875	1	ANY DIGIT						
REPLACEMENT	FUSE	S						
L9707300-000	1	E+ SERIES AND E SERIES PUMPS WITH FUSE HOLDER						
L9711200-000	1	A+, C, C+ AND E SERIES PUMPS WITH PC BOARD MOUNTED FUSE						
L9704700-000	1	SERIES E-DC PUMPS						

There is a KOPkit (rebuild kit) available for your pump that includes items 1, 2, 5, 7, 8, 9, 10 and a bleed valve o-ring

Model	L	Ρ	Н	7	S	А	-	Ρ	Т	Т	5	-	Х	Х	Х	
KOPkit Number				7				Ρ	Т	Т	5					= K7PTT5

PTT8 WET END PARTS

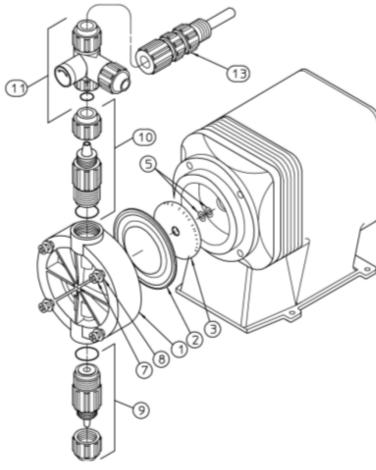
The following part numbers are the pump models with liquid end code PTT8 in the model EXAMPLE: LPH5MA-PTT8-XXX

Use the fourth digit in the model number from your pump to identify the part numbers below

EXAMPLE MODEL:

Position	1	2	3	4	5	6	-	7	8	9	10	-	11	12	13
Model:	L	Ρ	Н	5	Μ	А	-	Ρ	Т	Т	8	-	Х	Х	Х

For example the pump head (ITEM #1) for this pump would be: Part Number: L0200500-FPP



PART NUMBER	QTY	DIGIT IN POSITION NUMBER FOUR OF THE MODEL NUMBER
ITEM NO. 1: PUI	ир не	EAD (FPP)
L0200500-FPP	1	5
L0200600-FPP	1	6
L0200700-FPP	1	7
L0200800-PPL	1	8
ITEM NO. 2: DIA	PHRA	GM
L0301200-THY	1	5
L0301300-THY	1	6
L0301400-THY	1	7
L0301600-THY	1	8
ITEM NO. 3: DEF	FLEC	FION PLATE
L2100500-FPP	1	5
L2100600-FPP	1	6
L2100700-FPP	1	7
NONE		8
ITEM NO. 5: SHI	M (0-2	2 REQUIRED)
L9901200-BRS	0-2	ANY DIGIT
		P HEAD SCREWS AND WASHERS 'S AND WASHERS)
L3900300-000	1	5, 6 OR 7
L3900600-000	1	8
ITEM NO. 9: SUG	OITC	N VALVE
L3101TT8-FPP	1	ANY DIGIT
ITEM NO. 10: DI	SCHA	RGE VALVE
L3201TT8-FPP	1	ANY DIGIT
ITEM NO. 11: BL	EED	VALVE
NONE		
ITEM NO. 12: FC	οτ ν	ALVE/STRAINER
NONE		
ITEM NO. 13: IN	JECT	ION VALVE
J41898	1	ANY DIGIT
REPLACEMENT	FUSE	S
L9707300-000	1	E+ SERIES AND E SERIES PUMPS WITH FUSE HOLDER
L9711200-000	1	A+, C, C+ AND E SERIES PUMPS WITH PC BOARD MOUNTED FUSE
L9704700-000	1	SERIES E-DC PUMPS

There is a KOPkit (rebuild kit) available for your pump that includes items 1, 2, 5, 7, 8, 9, 10 and a bleed valve o-ring

Model	LPF	1 <mark>5</mark> M A -	PTT8-	ХХХ
KOPkit Number		5	PTT8	

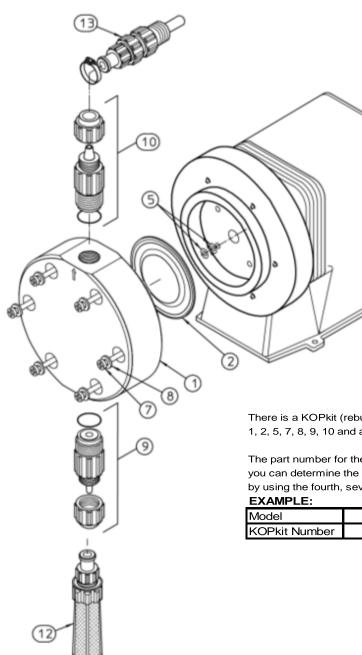
PTTB WET END PARTS The following part numbers are the pump models with liquid end code PTTB in the model EXAMPLE: LPH8SA-PTTB-XXX

Use the fourth digit in the model number from your pump to identify the part numbers below

EXAMPLE MODEL:

Position	1	2	3	4	5	6	-	7	8	9	10	-	11	12	13
Model:	L	Ρ	Н	8	S	А	-	Ρ	Т	Т	В	-	Х	Х	Х
E a su conservation d'history		1.		1 /17			4	6	41.5						-

For example the pump head (ITEM #1) for this pump would be: Part Number: L0200800-PPL



PART NUMBER	QTY	DIGIT IN POSITION NUMBER FOUR OF THE MODEL NUMBER				
ITEM NO. 1: PU	MP HE	EAD (PPL)				
L0200800-PPL	1	8				
ITEM NO. 2: DIA	PHRA	GM				
L0301600-THY	1	8				
ITEM NO. 3: DE	FLEC	FION PLATE				
NOT USED ON THE	ESE MO	DDELS				
ITEM NO. 5: SH	IM (0-2	2 REQUIRED)				
L9901200-BRS	0-2	8				
		P HEAD SCREWS AND WASHERS				
KIT (CONTAINS	BOLT	S AND WASHERS)				
L3900600-000	1	8				
ITEM NO. 9: SU	CTION	N VALVE				
L3101TCB-FPP	1	8				
ITEM NO. 10: D	SCHA	RGE VALVE				
L3201TCB-FPP	1	8				
ITEM NO. 11: B	LEED	VALVE				
NO BLEED VALVE						
ITEM NO. 12: FO	ροτ ν	ALVE/STRAINER				
J60561	1	8				
ITEM NO. 13: IN	JECT	ION VALVE				
J61492	1	8				
REPLACEMENT	FUSE	S				
L9707300-000	1	E+ SERIES AND E SERIES PUMPS WITH FUSE HOLDER				
L9711200-000	1	A+, C, C+ AND E SERIES PUMPS WITH PC BOARD MOUNTED FUSE				
L9704700-000	1	SERIES E-DC PUMPS				
L9700700-250	1	SERIES MP PUMP-CIRCUIT				

There is a KOPkit (rebuild kit) available for your pump that includes items 1, 2, 5, 7, 8, 9, 10 and a bleed valve o-ring

Model	L	Ρŀ	8	S	А	-	Ρ	Т	Т	В	-	Х	Х	Х	
KOPkit Number			8				Ρ	Т	Т	В					= K8PTTB

PVC1 WET END PARTS

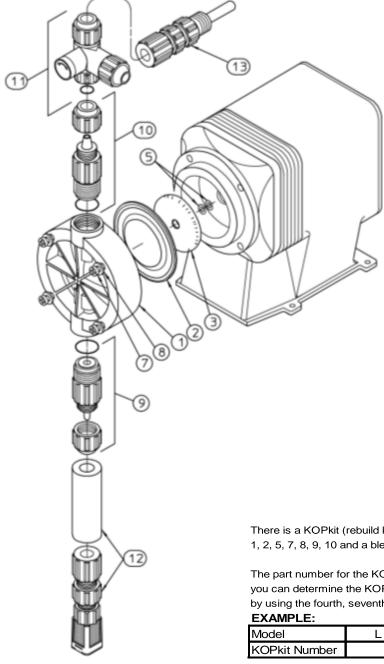
The following part numbers are the pump models with liquid end code PVC1 in the model EXAMPLE: LB64SA-PVC1-XXX

Use the fourth digit in the model number from your pump to identify the part numbers below

EXAMPLE MODEL:

Position	1	2	3	4	5	6	-	7	8	9	10	-	11	12	13
Model:	L	В	6	4	S	А	-	Ρ	V	С	1	-	Х	Х	Х

For example the pump head (ITEM #1) for this pump would be: Part Number: L0200400-FPP



PART NUMBER	QTY	DIGIT IN POSITION NUMBER FOUR OF THE MODEL NUMBER
ITEM NO. 1: PU	MP HE	EAD (FPP)
L0200900-FPP	1	2
L0200300-FPP	1	3
L0200400-FPP	1	4
ITEM NO. 2: DIA	PHRA	GM
L0300900-THY	1	2
L0301000-THY	1	3
L0301100-THY	1	4
ITEM NO. 3: DE	FLEC	TION PLATE
L2100200-FPP	1	2
L2100300-FPP	1	3
L2100400-FPP	1	4
ITEM NO. 5: SH	IM (0-2	2 REQUIRED)
L9901200-BRS	0-2	ANY DIGIT
		P HEAD SCREWS AND WASHERS
L3900200-000	1	2, 3 OR 4
L3900200-000		
ITEM NO. 9: SU		ANY DIGIT
ITEM NO. 9: SU L3101VC1-FPP		ANY DIGIT
ITEM NO. 9: SU L3101VC1-FPP ITEM NO. 10: D	CTION 1 ISCHA	ANY DIGIT RGE VALVE ANY DIGIT
ITEM NO. 9: SU L3101VC1-FPP ITEM NO. 10: DI L3201VC1-FPP	CTION 1 ISCHA	ANY DIGIT RGE VALVE ANY DIGIT
ITEM NO. 9: SU L3101VC1-FPP ITEM NO. 10: DI L3201VC1-FPP ITEM NO. 11: BI L3300V01-FPP	CTION 1 SCHA 1 LEED 1	N VALVE ANY DIGIT RGE VALVE ANY DIGIT VALVE
ITEM NO. 9: SU L3101VC1-FPP ITEM NO. 10: DI L3201VC1-FPP ITEM NO. 11: BI L3300V01-FPP	CTION 1 SCHA 1 LEED 1	N VALVE ANY DIGIT RGE VALVE ANY DIGIT VALVE ANY DIGIT
ITEM NO. 9: SU L3101VC1-FPP ITEM NO. 10: DI L3201VC1-FPP ITEM NO. 11: BI L3300V01-FPP ITEM NO. 12: F(CTION 1 SCHA 1 LEED 1 DOT V 1	N VALVE ANY DIGIT RGE VALVE ANY DIGIT VALVE ANY DIGIT ALVE/STRAINER ANY DIGIT
ITEM NO. 9: SU L3101VC1-FPP ITEM NO. 10: DI L3201VC1-FPP ITEM NO. 11: BI L3300V01-FPP ITEM NO. 12: F0 J60524	CTION 1 SCHA 1 LEED 1 DOT V 1	N VALVE ANY DIGIT RGE VALVE ANY DIGIT VALVE ANY DIGIT ALVE/STRAINER ANY DIGIT
ITEM NO. 9: SU L3101VC1-FPP ITEM NO. 10: DI L3201VC1-FPP ITEM NO. 11: BI L3300V01-FPP ITEM NO. 12: F0 J60524 ITEM NO. 13: IN	CTION 1 SCHA 1 LEED 1 DOT V 1 JECT 1	N VALVE ANY DIGIT RGE VALVE ANY DIGIT VALVE ANY DIGIT ALVE/STRAINER ANY DIGIT ION VALVE ANY DIGIT
ITEM NO. 9: SU L3101VC1-FPP ITEM NO. 10: DI L3201VC1-FPP ITEM NO. 11: BI L3300V01-FPP ITEM NO. 12: F(J60524 ITEM NO. 13: IN 41715	CTION 1 SCHA 1 LEED 1 DOT V 1 JECT 1	N VALVE ANY DIGIT RGE VALVE ANY DIGIT VALVE ANY DIGIT ALVE/STRAINER ANY DIGIT ION VALVE ANY DIGIT
ITEM NO. 9: SU L3101VC1-FPP ITEM NO. 10: DI L3201VC1-FPP ITEM NO. 11: BI L3300V01-FPP ITEM NO. 12: F0 J60524 ITEM NO. 13: IN 41715 REPLACEMENT	CTION 1 SCHA 1 LEED 1 DOT V 1 JECT 1 FUSE	N VALVE ANY DIGIT RGE VALVE ANY DIGIT VALVE ANY DIGIT ALVE/STRAINER ANY DIGIT ION VALVE ANY DIGIT S E+ SERIES AND E SERIES PUMPS
ITEM NO. 9: SU L3101VC1-FPP ITEM NO. 10: DI L3201VC1-FPP ITEM NO. 11: BI L3300V01-FPP ITEM NO. 12: F0 J60524 ITEM NO. 13: IN 41715 REPLACEMENT L9707300-000	CTION SCHA 1 LEED 1 DOT V 1 JECT 1 FUSE	N VALVE ANY DIGIT RGE VALVE ANY DIGIT VALVE ANY DIGIT ALVE/STRAINER ANY DIGIT ION VALVE ANY DIGIT S E+ SERIES AND E SERIES PUMPS WITH FUSE HOLDER A+, C, C+ AND E SERIES PUMPS

There is a KOPkit (rebuild kit) available for your pump that includes items 1, 2, 5, 7, 8, 9, 10 and a bleed valve o-ring

Model	LB	6 4	S A	-	PVC	: 1	-	Х	Х	Х
KOPkit Number		4			PVC	; 1				

PVC2 WET END PARTS

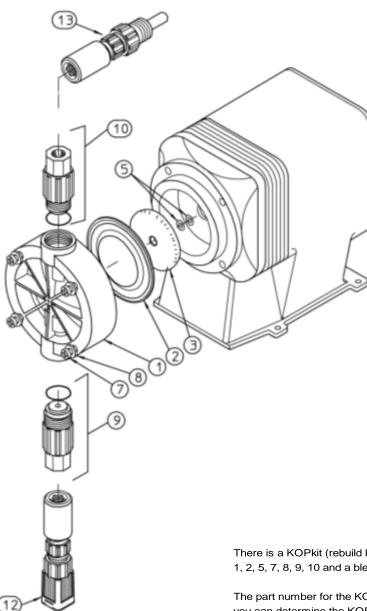
The following part numbers are the pump models with liquid end code PVC2 in the model EXAMPLE: LB64SA-PVC2-XXX

Use the fourth digit in the model number from your pump to identify the part numbers below

EXAMPLE MODEL:

Position	1	2	3	4	5	6	-	7	8	9	10	-	11	12	13
Model:	L	В	6	4	S	А	-	Ρ	V	С	2	-	Х	Х	Х

For example the pump head (ITEM #1) for this pump would be: Part Number: L0200400-FPP



PART NUMBER	QTY	DIGIT IN POSITION NUMBER FOUR OF THE MODEL NUMBER								
ITEM NO. 1: PUI	MP HE	EAD (FPP)								
L0200900-FPP	1	2								
L0200300-FPP	1	3								
L0200400-FPP	1	4								
ITEM NO. 2: DIA	PHRA	AGM								
L0300900-THY	1	2								
L0301000-THY	1	3								
L0301100-THY	1	4								
ITEM NO. 3: DEI	-LEC	TION PLATE								
L2100200-FPP	1	2								
L2100300-FPP	1	3								
L2100400-FPP	1	4								
ITEM NO. 5: SHI	M (0-2	2 REQUIRED)								
L9901200-BRS	0-2	ANY DIGIT								
ITEM NO. 7 & 8: PUMP HEAD SCREWS AND WASHERS KIT (CONTAINS BOLTS AND WASHERS)										
		S AND WASHERS)								
		2, 3 OR 4								
KIT (CONTAINS	BOLT 1	2, 3 OR 4								
KIT (CONTAINS L3900200-000 ITEM NO. 9: SU(L3101VC2-FPP	BOLT 1 CTION	2, 3 OR 4 N VALVE ANY DIGIT								
KIT (CONTAINS L3900200-000 ITEM NO. 9: SUG	BOLT 1 CTION	2, 3 OR 4 N VALVE ANY DIGIT								
KIT (CONTAINS L3900200-000 ITEM NO. 9: SU(L3101VC2-FPP	BOLT 1 CTION	2, 3 OR 4 N VALVE ANY DIGIT								
KIT (CONTAINS L3900200-000 ITEM NO. 9: SU(L3101VC2-FPP ITEM NO. 10: DI	BOLT 1 CTION 1 SCHA	2, 3 OR 4 N VALVE ANY DIGIT RGE VALVE ANY DIGIT								
KIT (CONTAINS L3900200-000 ITEM NO. 9: SU(L3101VC2-FPP ITEM NO. 10: DI L3201VC2-FPP	BOLT 1 CTION 1 SCHA	2, 3 OR 4 N VALVE ANY DIGIT RGE VALVE ANY DIGIT								
KIT (CONTAINS L3900200-000 ITEM NO. 9: SUG L3101VC2-FPP ITEM NO. 10: DI L3201VC2-FPP ITEM NO. 11: BL NO BLEED VALVE	BOLT 1 CTION 1 SCHA 1 .EED	2, 3 OR 4 N VALVE ANY DIGIT RGE VALVE ANY DIGIT								
KIT (CONTAINS L3900200-000 ITEM NO. 9: SUG L3101VC2-FPP ITEM NO. 10: DI L3201VC2-FPP ITEM NO. 11: BL NO BLEED VALVE ITEM NO. 12: FC J40187	BOLT 1 CTION 1 SCHA 1 EED OOT V	2, 3 OR 4 N VALVE ANY DIGIT RGE VALVE ANY DIGIT VALVE ANY DIGIT								
KIT (CONTAINS L3900200-000 ITEM NO. 9: SUG L3101VC2-FPP ITEM NO. 10: DIS L3201VC2-FPP ITEM NO. 11: BL NO BLEED VALVE ITEM NO. 12: FC	BOLT 1 CTION 1 SCHA 1 EED OOT V	2, 3 OR 4 N VALVE ANY DIGIT RGE VALVE ANY DIGIT VALVE ANY DIGIT								
KIT (CONTAINS L3900200-000 ITEM NO. 9: SUG L3101VC2-FPP ITEM NO. 10: DI L3201VC2-FPP ITEM NO. 11: BL NO BLEED VALVE ITEM NO. 12: FC J40187	BOLT 1 CTION 1 SCHA 1 EED OOT V	2, 3 OR 4 N VALVE ANY DIGIT RGE VALVE ANY DIGIT VALVE ANY DIGIT								
KIT (CONTAINS L3900200-000 ITEM NO. 9: SUG L3101VC2-FPP ITEM NO. 10: DI L3201VC2-FPP ITEM NO. 11: BL NO BLEED VALVE ITEM NO. 12: FC J40187 ITEM NO. 13: IN	BOLT 1 CTION 1 SCHA 1 EED OOT V 1 JECT 1	2, 3 OR 4 N VALVE ANY DIGIT RGE VALVE ANY DIGIT VALVE VALVE/STRAINER ANY DIGIT ION VALVE ANY DIGIT								
KIT (CONTAINS L3900200-000 ITEM NO. 9: SUG L3101VC2-FPP ITEM NO. 10: DIS L3201VC2-FPP ITEM NO. 11: BL NO BLEED VALVE ITEM NO. 12: FC J40187 ITEM NO. 13: IN J41901	BOLT 1 CTION 1 SCHA 1 EED OOT V 1 JECT 1	2, 3 OR 4 N VALVE ANY DIGIT RGE VALVE ANY DIGIT VALVE VALVE/STRAINER ANY DIGIT ION VALVE ANY DIGIT								
KIT (CONTAINS L3900200-000 ITEM NO. 9: SUG L3101VC2-FPP ITEM NO. 10: DI L3201VC2-FPP ITEM NO. 11: BL NO BLEED VALVE ITEM NO. 12: FC J40187 ITEM NO. 13: IN J41901 REPLACEMENT	BOLT 1 CTION 1 SCHA 1 EED 0OT V 1 JECT 1 FUSE	2, 3 OR 4 N VALVE ANY DIGIT RGE VALVE ANY DIGIT VALVE VALVE ANY DIGIT ION VALVE ANY DIGIT ES E+ SERIES AND E SERIES PUMPS								
KIT (CONTAINS L3900200-000 ITEM NO. 9: SUG L3101VC2-FPP ITEM NO. 10: DI L3201VC2-FPP ITEM NO. 11: BL NO BLEED VALVE ITEM NO. 12: FC J40187 ITEM NO. 13: IN J41901 REPLACEMENT L9707300-000	BOLT 1 CTION 1 SCHA 1 EED 0OT V 1 JECT 1 FUSE 1	2, 3 OR 4 VALVE ANY DIGIT RGE VALVE ANY DIGIT VALVE VALVE ANY DIGIT ION VALVE E+ SERIES AND E SERIES PUMPS WITH FUSE HOLDER A+, C, C + AND E SERIES PUMPS								

There is a KOPkit (rebuild kit) available for your pump that includes items 1, 2, 5, 7, 8, 9, 10 and a bleed valve o-ring

						_
Model	LB6	4 S	Α-	P V C 2	- X X X	
KOPkit Number		4		P V C 2		= K4PVC2

PVC3 WET END PARTS

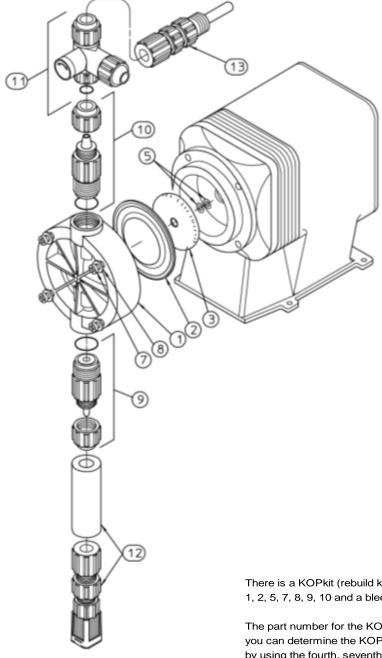
The following part numbers are the pump models with liquid end code PVC3 in the model EXAMPLE: LPH7SA-PVC3-XXX

Use the fourth digit in the model number from your pump to identify the part numbers below

EXAMPLE MODEL:

Position	1	2	3	4	5	6	-	7	8	9	10	-	11	12	13
Model:	L	Ρ	Н	7	S	А	-	Ρ	V	С	3	-	Х	Х	Х

For example the pump head (ITEM #1) for this pump would be: Part Number: L0200700-FPP



PART NUMBER		DIGIT IN POSITION NUMBER FOUR OF THE MODEL NUMBER				
ITEM NO. 1: PU		EAD (FPP)				
L0200400-FPP	1	4				
L0200500-FPP	1	5				
L0200600-FPP	1	6				
L0200700-FPP	1	7				
ITEM NO. 2: DIA	PHRA	GM				
L0301100-THY	1	4				
L0301200-THY	1	5				
L0301300-THY	1	6				
L0301400-THY	1	7				
ITEM NO. 3: DEF	LEC	FION PLATE				
L2100400-FPP	1	4				
L2100500-FPP	1	5				
L2100600-FPP	1	6				
L2100700-FPP	1	7				
ITEM NO. 5: SHI	M (0-2	2 REQUIRED)				
L9901200-BRS	0-2	ANY DIGIT				
		P HEAD SCREWS AND WASHERS 'S AND WASHERS)				
L3900200-000	1	4				
L3900300-000	1	5, 6 OR 7				
ITEM NO. 9: SUG	OITC	I VALVE				
L3101VC3-FPP	1	ANY DIGIT				
ITEM NO. 10: DI	SCHA	RGE VALVE				
L3201VC3-FPP	1	ANY DIGIT				
ITEM NO. 11: BL	EED	VALVE				
L3300V03-FPP	1	ANY DIGIT				
ITEM NO. 12: FC	οτ ν	ALVE/STRAINER				
J60509	1	ANY DIGIT				
ITEM NO. 13: IN	JECT	ION VALVE				
41716	1	ANY DIGIT				
REPLACEMENT	FUSE	S				
L9707300-000	1	E+ SERIES AND E SERIES PUMPS WITH FUSE HOLDER				
L9711200-000	1	A+, C, C+ AND E SERIES PUMPS WITH PC BOARD MOUNTED FUSE				
L9704700-000	1	SERIES E-DC PUMPS				
L9700700-250	1	SERIES MP PUMP-CIRCUIT				

There is a KOPkit (rebuild kit) available for your pump that includes items 1, 2, 5, 7, 8, 9, 10 and a bleed valve o-ring

Model	LP	Η 7	S A	 ΡV	С	3	-	Х	Х	Х
KOPkit Number		7		ΡV	С	3				

PVC4 WET END PARTS

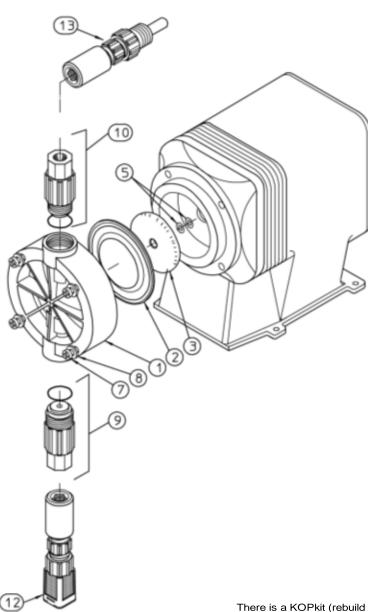
The following part numbers are the pump models with liquid end code PVC4 in the model EXAMPLE: LPH7SA-PVC4-XXX

Use the fourth digit in the model number from your pump to identify the part numbers below

EXAMPL			
EXAIVIPL	. ニ ועו	ODEL:	

Position	1	2	3	4	5	6	-	7	8	9	10	-	11	12	13
Model:	L	Ρ	Н	7	S	А	-	Ρ	V	С	4	-	Х	Х	Х

For example the pump head (ITEM #1) for this pump would be: Part Number: L0200700-FPP



PART NUMBER	QTY	DIGIT IN POSITION NUMBER FOUR OF THE MODEL NUMBER
ITEM NO. 1: PU		
L0200400-FPP	1	4
L0200500-FPP	1	5
L0200600-FPP	1	6
L0200700-FPP	1	7
ITEM NO. 2: DIA	PHRA	GM
L0301100-THY	1	4
L0301200-THY	1	5
L0301300-THY	1	6
L0301400-THY	1	7
ITEM NO. 3: DE	FLEC	TION PLATE
L2100400-FPP	1	4
L2100500-FPP	1	5
L2100600-FPP	1	6
L2100700-FPP	1	7
ITEM NO. 5: SH	IM (0-2	2 REQUIRED)
L9901200-BRS	0-2	ANY DIGIT
		P HEAD SCREWS AND WASHERS S AND WASHERS)
L3900200-000	1	4
L3900300-000	1	5, 6 OR 7
ITEM NO. 9: SU	CTION	I VALVE
L3101VC4-FPP	1	ANY DIGIT
ITEM NO. 10: DI	SCHA	RGE VALVE
L3201VC4-FPP	1	ANY DIGIT
ITEM NO. 11: BI	LEED	VALVE
NO BLEED VALVE		
ITEM NO. 12: FO	ν τος	ALVE/STRAINER
J40187	1	ANY DIGIT
ITEM NO. 13: IN	JECT	ION VALVE
J41901	1	ANY DIGIT
REPLACEMENT	FUSE	S
L9707300-000	1	E+ SERIES AND E SERIES PUMPS WITH FUSE HOLDER
	1	A+, C, C+ AND E SERIES PUMPS WITH PC BOARD MOUNTED FUSE
L9711200-000		WITH FC BOARD WOUNTED FUSE
L9711200-000 L9704700-000	1	SERIES E-DC PUMPS

There is a KOPkit (rebuild kit) available for your pump that includes items 1, 2, 5, 7, 8, 9, 10 and a bleed valve o-ring

Model	LP	Η 7	S A	 ΡV	С	4	-	Х	Х	Х
KOPkit Number		7		ΡV	С	4				

PVCB WET END PARTS

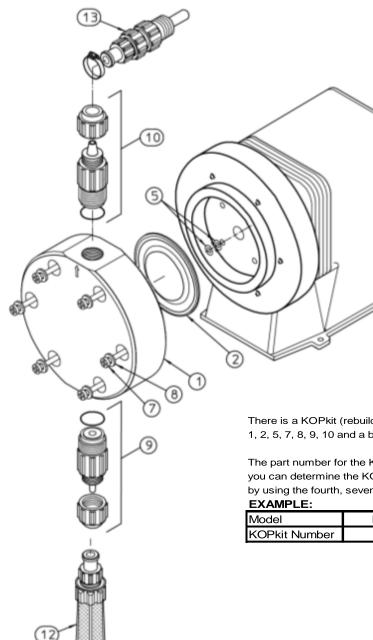
The following part numbers are the pump models with liquid end code PVCB in the model EXAMPLE: LPH8SA-PVCB-XXX

Use the fourth digit in the model number from your pump to identify the part numbers below

EXAMPLE MODEL:

Position	1	2	3	4	5	6	-	7	8	9	10	-	11	12	13
Model:	L	Ρ	Н	8	S	А	-	Ρ	V	С	В	-	Х	Х	Х
E 1.41				. /			4	~							

For example the pump head (ITEM #1) for this pump would be: Part Number: L0200800-PPL



PART NUMBER	QTY	DIGIT IN POSITION NUMBER FOUR OF THE MODEL NUMBER
ITEM NO. 1: PU	NP HE	EAD (PPL)
L0200800-PPL	1	8
ITEM NO. 2: DIA	PHRA	GM
L0301600-THY	1	8
ITEM NO. 3: DEF	FLEC	FION PLATE
NOT USED ON THE	SE MO	DDELS
ITEM NO. 5: SHI	M (0-2	2 REQUIRED)
L9901200-BRS	0-2	8
ITEM NO. 7 & 8:	PUM	P HEAD SCREWS AND WASHERS
KIT (CONTAINS	BOLT	S AND WASHERS)
L3900600-000	1	8
ITEM NO. 9: SUG		N VALVE
L3101VCB-FPP	1	8
ITEM NO. 10: DI	SCHA	RGE VALVE
L3201VCB-FPP	1	8
ITEM NO. 11: BL	EED	VALVE
NO BLEED VALVE		
ITEM NO. 12: FC	οτ ν	ALVE/STRAINER
J60561	1	8
ITEM NO. 13: IN	JECT	ION VALVE
J61484	1	8
REPLACEMENT	FUSE	S
L9707300-000	1	E+ SERIES AND E SERIES PUMPS WITH FUSE HOLDER
L9711200-000	1	A+, C, C+ AND E SERIES PUMPS WITH PC BOARD MOUNTED FUSE
L9704700-000	1	SERIES E-DC PUMPS
L9700700-250	1	SERIES MP PUMP-CIRCUIT

There is a KOPkit (rebuild kit) available for your pump that includes items 1, 2, 5, 7, 8, 9, 10 and a bleed valve o-ring

Model	LPH8	S A -	ΡV	СВ	- X	ХХ	
KOPkit Number	8		PV	СВ			= K8PVCB

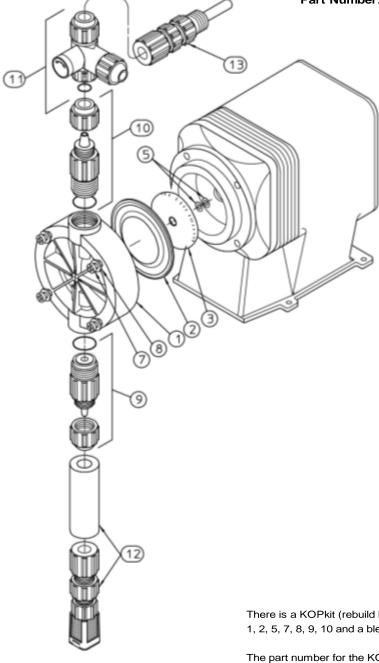
PVS3 WET END PARTS The following part numbers are the pump models with liquid end code PVS3 in the model EXAMPLE: LME4TA-PVS3-XXX

Use the fourth digit in the model number from your pump to identify the part numbers below

EXAMPLE MODEL:

Position	1	2	3	4	5	6	-	7	8	9	10	-	11	12	13
Model:	L	Μ	Е	4	Т	А	-	Ρ	V	S	3	-	Х	Х	Х

For example the pump head (ITEM #1) for this pump would be: Part Number: L0200400-FPP



PART NUMBER	οτν	DIGIT IN POSITION NUMBER
	-	FOUR OF THE MODEL NUMBER
ITEM NO. 1: PUI	MP HE	EAD (FPP)
L0200400-FPP	1	4
L0200500-FPP	1	5
L0200600-FPP	1	6
L0200700-FPP	1	7
ITEM NO. 2: DIA	PHRA	GM
L0301100-THY	1	4
L0301200-THY	1	5
L0301300-THY	1	6
L0301400-THY	1	7
ITEM NO. 3: DEI	LEC	FION PLATE
L2100400-FPP	1	4
L2100500-FPP	1	5
L2100600-FPP	1	6
L2100700-FPP	1	7
ITEM NO. 5: SHI	M (0-2	2 REQUIRED)
L9901200-BRS	0-2	ANY DIGIT
ITEM NO. 7 & 8:	PUM	P HEAD SCREWS AND WASHERS
KIT (CONTAINS	BOLT	S AND WASHERS)
L3900200-000	1	4
L3900300-000	1	5, 6 OR 7
ITEM NO. 9: SU	OITC	I VALVE
L3101VS3-FPP	1	ANY DIGIT
ITEM NO. 10: DI	SCHA	RGE VALVE
L3201VS3-FPP	1	ANY DIGIT
ITEM NO. 11: BL	EED	VALVE
L3300V03-FPP	1	ANY DIGIT
ITEM NO. 12: FC	от v	ALVE/STRAINER
J40141	1	ANY DIGIT
ITEM NO. 13: IN	JECT	ION VALVE
J41882	1	ANY DIGIT
REPLACEMENT	FUSE	S
L9707300-000	1	E+ SERIES AND E SERIES PUMPS
		WITH FUSE HOLDER
L9707300-000		
L9711200-000	1	A+, C, C+ AND E SERIES PUMPS WITH PC BOARD MOUNTED FUSE
	1	

There is a KOPkit (rebuild kit) available for your pump that includes items 1, 2, 5, 7, 8, 9, 10 and a bleed valve o-ring

Model	LME	4	Т	А	-	Ρ	V	S	3	-	Х	Х	Х
KOPkit Number		4				Ρ	V	S	3				

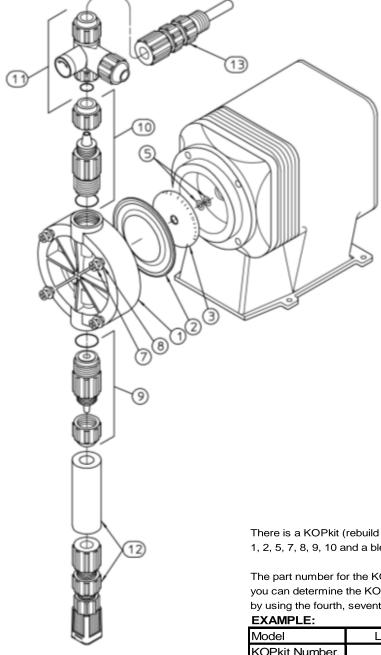
VHC1 WET END PARTS The following part numbers are the pump models with liquid end code VHC1 in the model EXAMPLE: LB64SA-VHC1-XXX

Use the fourth digit in the model number from your pump to identify the part numbers below

EXAMPLE MODEL:

Position	1	2	3	4	5	6	-	7	8	9	10	-	11	12	13
Model:	L	В	6	4	S	А	-	V	Н	С	1	-	Х	Х	Х

For example the pump head (ITEM #1) for this pump would be: Part Number: L0200400-PVC



		DIGIT IN POSITION NUMBER									
PART NUMBER	QTY	FOUR OF THE MODEL NUMBER									
ITEM NO. 1: PUI											
L0200900-PVC	1	2									
L0200300-PVC	1	3									
L0200400-PVC	1	4									
ITEM NO. 2: DIA	PHRA	GM									
L0300900-THY	1	2									
L0301000-THY	1	3									
L0301100-THY	1	4									
ITEM NO. 3: DEI	FLECT	TION PLATE									
L2100200-FPP	1	2									
L2100300-FPP	1	3									
L2100400-FPP	1	4									
ITEM NO. 5: SHI	M (0-2	2 REQUIRED)									
L9901200-BRS	0-2	ANY DIGIT									
		P HEAD SCREWS AND WASHERS									
KIT (CONTAINS	BOLT	S AND WASHERS)									
KIT (CONTAINS L3900200-000	BOLT	2, 3 OR 4									
KIT (CONTAINS L3900200-000 ITEM NO. 9: SU(BOLT 1 CTION	S AND WASHERS) 2, 3 OR 4 VALVE									
KIT (CONTAINS L3900200-000 ITEM NO. 9: SU(L3101HC1-PVC	BOLT 1 CTION 1	S AND WASHERS) 2, 3 OR 4 VALVE ANY DIGIT									
KIT (CONTAINS L3900200-000 ITEM NO. 9: SUG L3101HC1-PVC ITEM NO. 10: DI	BOLT 1 CTION 1 SCHA	S AND WASHERS) 2, 3 OR 4 N VALVE ANY DIGIT RGE VALVE									
KIT (CONTAINS L3900200-000 ITEM NO. 9: SUG L3101HC1-PVC ITEM NO. 10: DI L3201HC1-PVC	BOLT 1 CTION 1 SCHA 1	S AND WASHERS) 2, 3 OR 4 N VALVE ANY DIGIT RGE VALVE ANY DIGIT									
KIT (CONTAINS L3900200-000 ITEM NO. 9: SU0 L3101HC1-PVC ITEM NO. 10: DI L3201HC1-PVC ITEM NO. 11: BL	BOLT 1 CTION 1 SCHA 1	S AND WASHERS) 2, 3 OR 4 N VALVE ANY DIGIT RGE VALVE ANY DIGIT VALVE									
KIT (CONTAINS L3900200-000 ITEM NO. 9: SUG L3101HC1-PVC ITEM NO. 10: DI L3201HC1-PVC ITEM NO. 11: BL L3300H01-PVC	BOLT 1 CTION 1 SCHA 1 EED	S AND WASHERS) 2, 3 OR 4 N VALVE ANY DIGIT RGE VALVE ANY DIGIT VALVE ANY DIGIT									
KIT (CONTAINS L3900200-000 ITEM NO. 9: SUG L3101HC1-PVC ITEM NO. 10: DI L3201HC1-PVC ITEM NO. 11: BL L3300H01-PVC	BOLT 1 CTION 1 SCHA 1 EED	S AND WASHERS) 2, 3 OR 4 N VALVE ANY DIGIT RGE VALVE ANY DIGIT VALVE									
KIT (CONTAINS L3900200-000 ITEM NO. 9: SUG L3101HC1-PVC ITEM NO. 10: DI L3201HC1-PVC ITEM NO. 11: BL L3300H01-PVC ITEM NO. 12: FG J60717	BOLT 1 CTION 1 SCHA 1 EED 1 DOT V 1	S AND WASHERS) 2, 3 OR 4 VALVE ANY DIGIT RGE VALVE ANY DIGIT VALVE ANY DIGIT ANY DIGIT ANY DIGIT ANY DIGIT									
KIT (CONTAINS L3900200-000 ITEM NO. 9: SUG L3101HC1-PVC ITEM NO. 10: DI L3201HC1-PVC ITEM NO. 11: BL L3300H01-PVC ITEM NO. 12: FC	BOLT 1 CTION 1 SCHA 1 EED 1 DOT V 1	S AND WASHERS) 2, 3 OR 4 VALVE ANY DIGIT RGE VALVE ANY DIGIT VALVE ANY DIGIT ANY DIGIT ANY DIGIT ANY DIGIT									
KIT (CONTAINS L3900200-000 ITEM NO. 9: SUO L3101HC1-PVC ITEM NO. 10: DI L3201HC1-PVC ITEM NO. 11: BL L3300H01-PVC ITEM NO. 12: FC J60717 ITEM NO. 13: IN 41693	BOLT 1 CTION 1 SCHA 1 CEED 1 DOT V 1 JECTI 1	S AND WASHERS) 2, 3 OR 4 VALVE ANY DIGIT RGE VALVE ANY DIGIT VALVE ANY DIGIT ALVE/STRAINER ANY DIGIT ION VALVE ANY DIGIT									
KIT (CONTAINS L3900200-000 ITEM NO. 9: SUO L3101HC1-PVC ITEM NO. 10: DI L3201HC1-PVC ITEM NO. 11: BL L3300H01-PVC ITEM NO. 12: FO J60717 ITEM NO. 13: IN	BOLT 1 CTION 1 SCHA 1 CEED 1 DOT V 1 JECTI 1	S AND WASHERS) 2, 3 OR 4 VALVE ANY DIGIT RGE VALVE ANY DIGIT VALVE ANY DIGIT ALVE/STRAINER ANY DIGIT ION VALVE ANY DIGIT									
KIT (CONTAINS L3900200-000 ITEM NO. 9: SUO L3101HC1-PVC ITEM NO. 10: DI L3201HC1-PVC ITEM NO. 11: BL L3300H01-PVC ITEM NO. 12: FC J60717 ITEM NO. 13: IN 41693	BOLT 1 CTION 1 SCHA 1 CEED 1 DOT V 1 JECTI 1	S AND WASHERS) 2, 3 OR 4 VALVE ANY DIGIT RGE VALVE ANY DIGIT VALVE ANY DIGIT ALVE/STRAINER ANY DIGIT ION VALVE ANY DIGIT									
KIT (CONTAINS L3900200-000 ITEM NO. 9: SUG L3101HC1-PVC ITEM NO. 10: DI L3201HC1-PVC ITEM NO. 11: BL L3300H01-PVC ITEM NO. 12: FG J60717 ITEM NO. 13: IN 41693 REPLACEMENT	BOLT 1 CTION 1 SCHA 1 EED 1 DOT V 1 JECT 1 FUSE	S AND WASHERS) 2, 3 OR 4 VALVE ANY DIGIT RGE VALVE ANY DIGIT VALVE ANY DIGIT ALVE/STRAINER ANY DIGIT ION VALVE ANY DIGIT S E+ SERIES AND E SERIES PUMPS									
KIT (CONTAINS L3900200-000 ITEM NO. 9: SUI L3101HC1-PVC ITEM NO. 10: DI L3201HC1-PVC ITEM NO. 11: BL L3300H01-PVC ITEM NO. 12: FC J60717 ITEM NO. 13: IN 41693 REPLACEMENT L9707300-000	BOLT 1 CTION 1 SCHA 1 EED 1 DOT V 1 JECT 1 FUSE	S AND WASHERS) 2, 3 OR 4 VALVE ANY DIGIT RGE VALVE ANY DIGIT VALVE ANY DIGIT ALVE/STRAINER ANY DIGIT ION VALVE EXPRISE AND E SERIES PUMPS WITH FUSE HOLDER A+, C, C+ AND E SERIES PUMPS									

There is a KOPkit (rebuild kit) available for your pump that includes items 1, 2, 5, 7, 8, 9, 10 and a bleed valve o-ring

L B 6 4 S A - V H C 1 - X X X mber 4 V H C 1 = K					
mber 1 VHC 1	Model	L B 6 4	4 S A -	VHC 1	- X X X
	KOPkit Number	4	4	VHC 1	

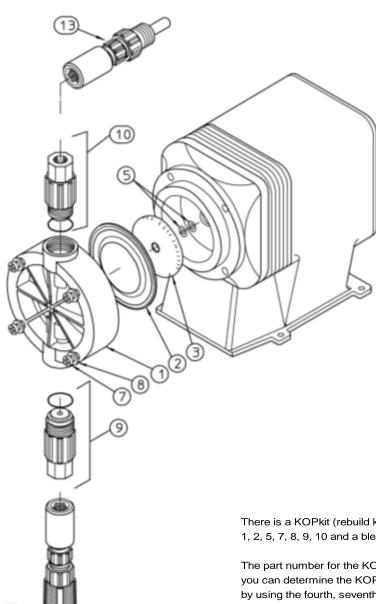
VHC2 WET END PARTS The following part numbers are the pump models with liquid end code VHC2 in the model EXAMPLE: LB64SA-VHC2-XXX

Use the fourth digit in the model number from your pump to identify the part numbers below

EXAMPLE MODEL:

Position	1	2	3	4	5	6	-	7	8	9	10	-	11	12	13
Model:	L	В	6	4	S	А	-	V	Н	С	2	-	Х	Х	Х

For example the pump head (ITEM #1) for this pump would be: Part Number: L0200400-PVC



		DIGIT IN POSITION NUMBER									
PART NUMBER	QTY	FOUR OF THE MODEL NUMBER									
ITEM NO. 1: PU											
L0200900-PVC	1	2									
L0200300-PVC	1	3									
L0200400-PVC	1	4									
ITEM NO. 2: DIA	PHRA	GM									
L0300900-THY	1	2									
L0301000-THY	1	3									
L0301100-THY	1	4									
ITEM NO. 3: DE	FLEC	TION PLATE									
L2100200-FPP	1	2									
L2100300-FPP	1	3									
L2100400-FPP	1	4									
ITEM NO. 5: SH	M (0-2	2 REQUIRED)									
L9901200-BRS	0-2	ANY DIGIT									
ITEM NO. 7 & 8:	PUM	P HEAD SCREWS AND WASHERS									
KIT (CONTAINS	BOLT	S AND WASHERS)									
L3900200-000	1	2, 3 OR 4									
ITEM NO. 9: SU	CTION	N VALVE									
L3101HC2-PVC	1	ANY DIGIT									
ITEM NO. 10: DI	SCHA	RGE VALVE									
L3201HC2-PVC	1	ANY DIGIT									
ITEM NO. 11: BL	EED	VALVE									
NO BLEED VALVE											
ITEM NO. 12: FC	оот и	ALVE/STRAINER									
J60701	1	ANY DIGIT									
ITEM NO. 13: IN	JECT	ION VALVE									
J41911	1	ANY DIGIT									
REPLACEMENT	FUSE	S									
L9707300-000	1	1 E+ SERIES AND E SERIES PUMPS WITH FUSE HOLDER									
L9711200-000	1	A+, C, C+ AND E SERIES PUMPS WITH PC BOARD MOUNTED FUSE									
L9704700-000	1	SERIES E-DC PUMPS									
L9700700-250	1	SERIES MP PUMP-CIRCUIT									
L	ı	1									

There is a KOPkit (rebuild kit) available for your pump that includes items 1, 2, 5, 7, 8, 9, 10 and a bleed valve o-ring

Model	L	В	6	4	S	А	-	V	Н	С	2	-	Х	Х	Х	
KOPkit Number				4				V	Н	С	2					= K4VHC2

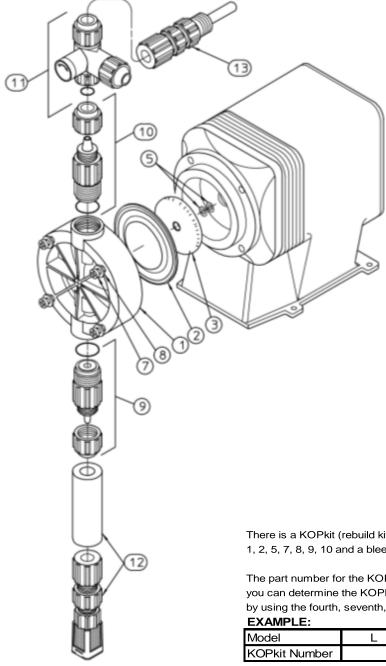
VHC3 WET END PARTS The following part numbers are the pump models with liquid end code VHC3 in the model EXAMPLE: LPH6SA-VHC3-XXX

Use the fourth digit in the model number from your pump to identify the part numbers below

EXAMPLE MODEL:

Position	1	2	3	4	5	6	-	7	8	9	10	-	11	12	13
Model:	L	Ρ	Н	6	S	А	-	V	Н	С	3	-	Х	Х	Х

For example the pump head (ITEM #1) for this pump would be: Part Number: L0200600-PVC



PART NUMBER	QTY	DIGIT IN POSITION NUMBER FOUR OF THE MODEL NUMBER									
ITEM NO. 1: PUI	NP HE	EAD (PVC)									
L0200400-PVC	1	4									
L0200500-PVC	1	5									
L0200600-PVC	1	6									
ITEM NO. 2: DIA	PHRA	GM									
L0301100-THY	1	4									
L0301200-THY	1	5									
L0301300-THY	1	6									
ITEM NO. 3: DEI	FLEC	TION PLATE									
L2100400-FPP	1	4									
L2100500-FPP	1	5									
L2100600-FPP	1	6									
ITEM NO. 5: SHI	M (0-2	2 REQUIRED)									
L9901200-BRS	0-2	ANY DIGIT									
		P HEAD SCREWS AND WASHERS S AND WASHERS)									
L3900200-000	1	4									
L3900300-000	1	5 OR 6									
ITEM NO. 9: SUG	OITC	N VALVE									
L3101HC3-PVC	1	ANY DIGIT									
ITEM NO. 10: DI	SCHA	RGE VALVE									
L3201HC3-PVC	1	ANY DIGIT									
ITEM NO. 11: BL	EED	VALVE									
L3300H03-PVC	1	ANY DIGIT									
ITEM NO. 12: FC	οτ ν	ALVE/STRAINER									
J60729	1	ANY DIGIT									
ITEM NO. 13: IN	JECT	ION VALVE									
J41694	1	ANY DIGIT									
REPLACEMENT	FUSE	S									
L9707300-000	1	1 E+ SERIES AND E SERIES PUMPS WITH FUSE HOLDER									
L9711200-000	1	A+, C, C+ AND E SERIES PUMPS WITH PC BOARD MOUNTED FUSE									
L9704700-000	1	SERIES E-DC PUMPS									
L9700700-250	1	1 SERIES MP PUMP-CIRCUIT									

There is a KOPkit (rebuild kit) available for your pump that includes items 1, 2, 5, 7, 8, 9, 10 and a bleed valve o-ring

Model	LΡ	H (6 S	6 A	-	V	Н	С	3	-	Х	Х	Х	
KOPkit Number		(6			V	Н	С	3					= K6VHC3

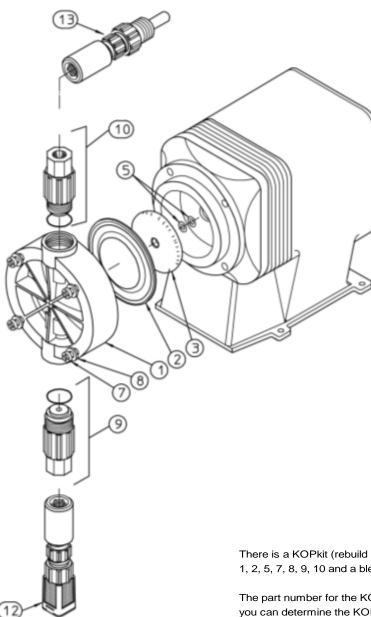
VHC4 WET END PARTS The following part numbers are the pump models with liquid end code VHC4 in the model EXAMPLE: LPH6SA-VHC4-XXX

Use the fourth digit in the model number from your pump to identify the part numbers below

EXAMPLE MODEL:

Position	1	2	3	4	5	6	-	7	8	9	10	-	11	12	13
Model:	L	Ρ	Н	6	S	А	-	V	Н	С	4	-	Х	Х	Х

For example the pump head (ITEM #1) for this pump would be: Part Number: L0200600-PVC



PART NUMBER	QTY	DIGIT IN POSITION NUMBER FOUR OF THE MODEL NUMBER									
ITEM NO. 1: PUI	ИРН	EAD (PVC)									
L0200400-PVC	1	4									
L0200500-PVC	1	5									
L0200600-PVC	1	6									
ITEM NO. 2: DIA	PHRA	GM									
L0301100-THY	1	4									
L0301200-THY	1	5									
L0301300-THY	1	6									
ITEM NO. 3: DE	LEC.	TION PLATE									
L2100400-FPP	1	4									
L2100500-FPP	1	5									
L2100600-FPP	1	6									
ITEM NO. 5: SHI	M (0-2	2 REQUIRED)									
L9901200-BRS	0-2	ANY DIGIT									
		P HEAD SCREWS AND WASHERS S AND WASHERS)									
L3900200-000	1	4									
L3900300-000	1	5 OR 6									
ITEM NO. 9: SUG	OITC	N VALVE									
L3101HC4-PVC	1	ANY DIGIT									
ITEM NO. 10: DI	SCHA	RGE VALVE									
L3201HC4-PVC	1	ANY DIGIT									
ITEM NO. 11: BL	.EED	VALVE									
NO BLEED VALVE											
ITEM NO. 12: FC	οτ ν	ALVE/STRAINER									
J60701	1	ANY DIGIT									
ITEM NO. 13: IN	JECT	ION VALVE									
J41904	1	ANY DIGIT									
REPLACEMENT	FUSE	SES									
L9707300-000	1	WITH FUSE HOLDER									
L9711200-000	1	A+, C, C+ AND E SERIES PUMPS WITH PC BOARD MOUNTED FUSE									
L9704700-000	1	SERIES E-DC PUMPS									
L9700700-250	1	SERIES MP PUMP-CIRCUIT									

There is a KOPkit (rebuild kit) available for your pump that includes items 1, 2, 5, 7, 8, 9, 10 and a bleed valve o-ring

					_
Model	LPH	6 S A -	VHC 4	- X X X	
KOPkit Number		6	V H C 4		= K6VHC4

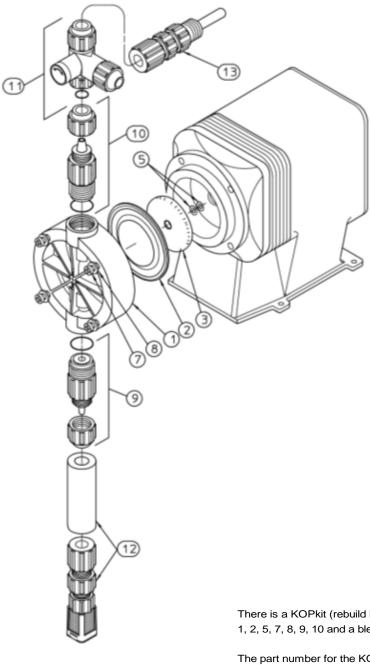
VHCA WET END PARTS The following part numbers are the pump models with liquid end code VHCA in the model EXAMPLE: LME4TA-VHCA-XXX

Use the fourth digit in the model number from your pump to identify the part numbers below

EXAMPLE MODEL:

Model: LME4TA-VHCA-XXX	Position	1	2	3	4	5	6	-	7	8	9	10	-	11	12	13
	Model:	L	М	Е	4	Т	А	-	V	Н	С	А	-	Х	Х	Х

For example the pump head (ITEM #1) for this pump would be: Part Number: L0200400-PVC



PART NUMBER	QTY	DIGIT IN POSITION NUMBER FOUR OF THE MODEL NUMBER
ITEM NO. 1: PU	MP HE	EAD (PVC)
L0200900-PVC	1	2
L0200300-PVC	1	3
L0200400-PVC	1	4
ITEM NO. 2: DIA	PHRA	GM
L0300900-THY	1	2
L0301000-THY	1	3
L0301100-THY	1	4
ITEM NO. 3: DE	FLEC	TION PLATE
L2100200-FPP	1	2
L2100300-FPP	1	3
L2100400-FPP	1	4
ITEM NO. 5: SH	IM (0-2	2 REQUIRED)
L9901200-BRS	0-2	ANY DIGIT
ITEM NO 7 9 9.	DUM	
KIT (CONTAINS	BOLT	P HEAD SCREWS AND WASHERS S AND WASHERS)
KIT (CONTAINS L3900200-000	BOLT 1	S AND WASHERS) 2, 3 OR 4
KIT (CONTAINS L3900200-000 ITEM NO. 9: SU	BOLT 1 CTION	S AND WASHERS) 2, 3 OR 4 N VALVE
KIT (CONTAINS L3900200-000 ITEM NO. 9: SU L3101HCA-PVC	BOLT 1 CTION 1	S AND WASHERS) 2, 3 OR 4 N VALVE ANY DIGIT
KIT (CONTAINS L3900200-000 ITEM NO. 9: SU L3101HCA-PVC ITEM NO. 10: DI	BOLT 1 CTION 1 SCHA	S AND WASHERS) 2, 3 OR 4 VALVE ANY DIGIT RGE VALVE
KIT (CONTAINS L3900200-000 ITEM NO. 9: SU L3101HCA-PVC ITEM NO. 10: DI L3201HCA-PVC	BOLT 1 CTION 1 SCHA 1	S AND WASHERS) 2, 3 OR 4 N VALVE ANY DIGIT RGE VALVE ANY DIGIT
KIT (CONTAINS L3900200-000 ITEM NO. 9: SU L3101HCA-PVC ITEM NO. 10: DI	BOLT 1 CTION 1 SCHA 1	S AND WASHERS) 2, 3 OR 4 N VALVE ANY DIGIT RGE VALVE ANY DIGIT VALVE
KIT (CONTAINS L3900200-000 ITEM NO. 9: SU L3101HCA-PVC ITEM NO. 10: DI L3201HCA-PVC ITEM NO. 11: BI L3300H03-PVC	BOLT 1 CTION 1 SCHA 1 -EED	S AND WASHERS) 2, 3 OR 4 VALVE ANY DIGIT RGE VALVE ANY DIGIT VALVE ANY DIGIT VALVE ANY DIGIT
KIT (CONTAINS L3900200-000 ITEM NO. 9: SU L3101HCA-PVC ITEM NO. 10: DI L3201HCA-PVC ITEM NO. 11: BI L3300H03-PVC	BOLT 1 CTION 1 SCHA 1 -EED	S AND WASHERS) 2, 3 OR 4 N VALVE ANY DIGIT RGE VALVE ANY DIGIT VALVE
KIT (CONTAINS L3900200-000 ITEM NO. 9: SU L3101HCA-PVC ITEM NO. 10: DI L3201HCA-PVC ITEM NO. 11: BI L3300H03-PVC ITEM NO. 12: FC	BOLT 1 CTION SCHA 1 -EED DOT V	S AND WASHERS) 2, 3 OR 4 VALVE ANY DIGIT RGE VALVE ANY DIGIT VALVE ANY DIGIT VALVE ANY DIGIT ALVE/STRAINER ANY DIGIT
KIT (CONTAINS L3900200-000 ITEM NO. 9: SU L3101HCA-PVC ITEM NO. 10: DI L3201HCA-PVC ITEM NO. 11: BI L3300H03-PVC ITEM NO. 12: FC J60729	BOLT 1 CTION SCHA 1 -EED DOT V	S AND WASHERS) 2, 3 OR 4 VALVE ANY DIGIT RGE VALVE ANY DIGIT VALVE ANY DIGIT VALVE ANY DIGIT ALVE/STRAINER ANY DIGIT
KIT (CONTAINS L3900200-000 ITEM NO. 9: SU L3101HCA-PVC ITEM NO. 10: DI L3201HCA-PVC ITEM NO. 11: BI L3300H03-PVC ITEM NO. 12: FC J60729 ITEM NO. 13: IN	BOLT 1 CTION 1 SCHA 1 -EED DOT V 1 JECT 1	S AND WASHERS) 2, 3 OR 4 VALVE ANY DIGIT RGE VALVE ANY DIGIT VALVE ANY DIGIT VALVE ANY DIGIT ON VALVE ANY DIGIT ION VALVE ANY DIGIT
KIT (CONTAINS L3900200-000 ITEM NO. 9: SU L3101HCA-PVC ITEM NO. 10: DI L3201HCA-PVC ITEM NO. 11: BI L3300H03-PVC ITEM NO. 12: FC J60729 ITEM NO. 13: IN J41694	BOLT 1 CTION 1 SCHA 1 -EED DOT V 1 JECT 1	S AND WASHERS) 2, 3 OR 4 VALVE ANY DIGIT RGE VALVE ANY DIGIT VALVE ANY DIGIT VALVE ANY DIGIT ON VALVE ANY DIGIT ION VALVE ANY DIGIT
KIT (CONTAINS L3900200-000 ITEM NO. 9: SU L3101HCA-PVC ITEM NO. 10: DI L3201HCA-PVC ITEM NO. 11: BI L3300H03-PVC ITEM NO. 12: FC J60729 ITEM NO. 13: IN J41694 REPLACEMENT	BOLT 1 CTION 1 SCHA 1 -EED DOT V 1 JECT 1 FUSE	S AND WASHERS) 2, 3 OR 4 VALVE ANY DIGIT RGE VALVE ANY DIGIT VALVE ANY DIGIT ANY DIGIT ION VALVE ANY DIGIT S E+ SERIES AND E SERIES PUMPS
KIT (CONTAINS L3900200-000 ITEM NO. 9: SU L3101HCA-PVC ITEM NO. 10: DI L3201HCA-PVC ITEM NO. 11: BI L3300H03-PVC ITEM NO. 12: FC J60729 ITEM NO. 13: IN J41694 REPLACEMENT L9707300-000	BOLT 1 CTION 1 SCHA 1 -EED DOT V 1 JECT 1 FUSE	S AND WASHERS) 2, 3 OR 4 VALVE ANY DIGIT RGE VALVE ANY DIGIT VALVE ANY DIGIT ANY DIGIT ION VALVE E+ SERIES AND E SERIES PUMPS WITH FUSE HOLDER A+, C, C+, AND E SERIES PUMPS

There is a KOPkit (rebuild kit) available for your pump that includes items 1, 2, 5, 7, 8, 9, 10 and a bleed valve o-ring

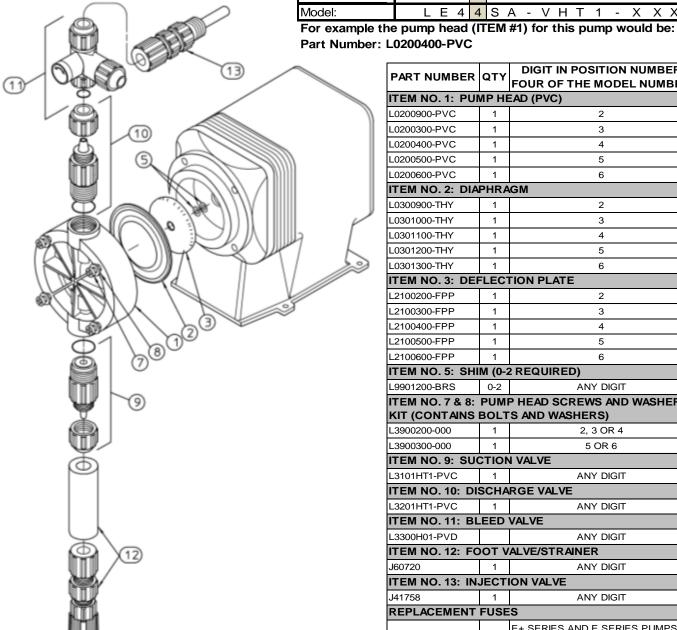
				_
Model	LME4	TA-VHC	A - X X X	
KOPkit Number	4	VHC	A	= K4VHCA

VHT1 WET END PARTS The following part numbers are the pump models with liquid end code VHT1 in the model EXAMPLE: LE44SA-VHT1-XXX

Use the fourth digit in the model number from your pump to identify the part numbers below

FXAMPL	E MODEL:

Position	1	2	3	4	5	6	-	7	8	9	10	-	11	12	13
Model:	L	Е	4	4	S	А	-	V	Н	Т	1	-	Х	Х	Х



PART NUMBER	QTY	DIGIT IN POSITION NUMBER FOUR OF THE MODEL NUMBER
ITEM NO. 1: PUI	MP HE	EAD (PVC)
L0200900-PVC	1	2
L0200300-PVC	1	3
L0200400-PVC	1	4
L0200500-PVC	1	5
L0200600-PVC	1	6
ITEM NO. 2: DIA	PHRA	GM
L0300900-THY	1	2
L0301000-THY	1	3
L0301100-THY	1	4
L0301200-THY	1	5
L0301300-THY	1	6
ITEM NO. 3: DEI	FLEC	FION PLATE
L2100200-FPP	1	2
L2100300-FPP	1	3
L2100400-FPP	1	4
L2100500-FPP	1	5
L2100600-FPP	1	6
ITEM NO. 5: SHI	M (0-2	2 REQUIRED)
L9901200-BRS	0-2	ANY DIGIT
		P HEAD SCREWS AND WASHERS S AND WASHERS)
L3900200-000	1	2, 3 OR 4
L3900300-000	1	5 OR 6
ITEM NO. 9: SUG	CTION	N VALVE
L3101HT1-PVC	1	ANY DIGIT
ITEM NO. 10: DI	SCHA	RGE VALVE
L3201HT1-PVC	1	ANY DIGIT
ITEM NO. 11: BL	EED	VALVE
L3300H01-PVD		ANY DIGIT
ITEM NO. 12: FC	от и	ALVE/STRAINER
J60720	1	ANY DIGIT
ITEM NO. 13: IN	JECT	ION VALVE
J41758	1	ANY DIGIT
REPLACEMENT	FUSE	S
L9707300-000	1	E+ SERIES AND E SERIES PUMPS WITH FUSE HOLDER
L9711200-000	1	A+, C, C+, AND E SERIES PUMPS WITH PC BOARD MOUNTED FUSE
L9704700-000	1	SERIES E-DC PUMPS
L9700700-250	1	SERIES MP PUMP-CIRCUIT

There is a KOPkit (rebuild kit) available for your pump that includes items 1, 2, 5, 7, 8, 9, 10 and a bleed valve o-ring

EXAMPLE:														-
Model	LI	E 4	4	S.	A ·	V	H	Т	1	-	Х	Х	Х	
KOPkit Number			4			V	H	Т	1					= K4VHT1

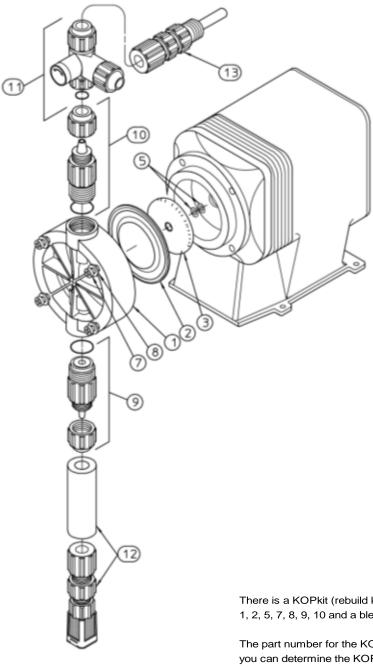
VHTA WET END PARTS The following part numbers are the pump models with liquid end code VHTA in the model EXAMPLE: LPA2MA-VHTA-XXX

Use the fourth digit in the model number from your pump to identify the part numbers below

EXA	MPLE	E MO	DEL:

Position	1	2	3	4	5	6	-	7	8	9	10	-	11	12	13
Model:	L	Ρ	Α	2	М	А	-	V	Н	Т	А	-	Х	Х	Х

For example the pump head (ITEM #1) for this pump would be: Part Number: L0200900-PVC



PART NUMBER	QTY	DIGIT IN POSITION NUMBER FOUR OF THE MODEL NUMBER
ITEM NO. 1: PUI	MP HE	EAD (PVC)
L0200900-PVC	1	2
L0200300-PVC	1	3
L0200400-PVC	1	4
ITEM NO. 2: DIA	PHRA	GM
L0300900-THY	1	2
L0301000-THY	1	3
L0301100-THY	1	4
ITEM NO. 3: DEF	FLEC	FION PLATE
L2100200-FPP	1	2
L2100300-FPP	1	3
L2100400-FPP	1	4
ITEM NO. 5: SHI	M (0-2	2 REQUIRED)
L9901200-BRS	0-2	ANY DIGIT
		P HEAD SCREWS AND WASHERS
	BOLT	S AND WASHERS)
L3900200-000	1	2, 3 OR 4
ITEM NO. 9: SUG		N VALVE
L3101HTA-PVC	1	ANY DIGIT
ITEM NO. 10: DI	SCHA	RGE VALVE
L3201HTA-PVC	1	ANY DIGIT
ITEM NO. 11: BL	EED	VALVE
L3300H03-PVC		ANY DIGIT
ITEM NO. 12: FC	οτ ν	
J60732	1	ANY DIGIT
ITEM NO. 13: IN	JECT	
J41759	1	ANY DIGIT
REPLACEMENT	FUSE	S
L9707300-000	1	E+ SERIES AND E SERIES PUMPS WITH FUSE HOLDER
L9711200-000	1	A+, C, C+, AND E SERIES PUMPS WITH PC BOARD MOUNTED FUSE
L9704700-000	1	SERIES E-DC PUMPS
L9700700-250	1	SERIES MP PUMP-CIRCUIT

There is a KOPkit (rebuild kit) available for your pump that includes items 1, 2, 5, 7, 8, 9, 10 and a bleed valve o-ring

Model	L	ΡА	2	М	А	-	V	Н	Т	А	-	Х	Х	Х	
KOPkit Number			2				V	Н	Т	А					= K2VHTA

VHCH WET END PARTS

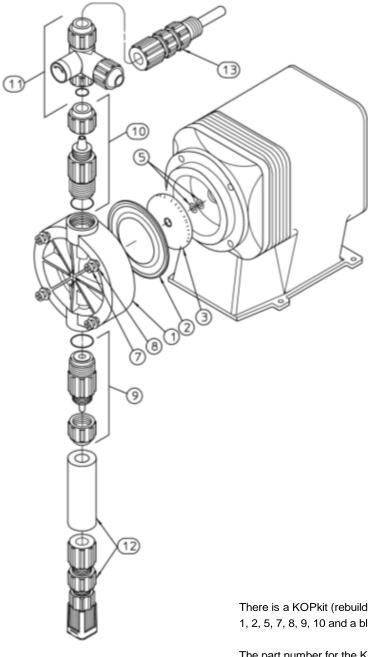
The following part numbers are the pump models with liquid end code VHCH in the model ${\sf EXAMPLE}:$ LMH6TA-VHCH-XXX

Use the fourth digit in the model number from your pump to identify the part numbers below

EXAMPLE MODEL:

Position	1	2	3	4	5	6	-	7	8	9	10	-	11	12	13
Model:	L	Μ	Н	6	Т	А	-	V	Н	С	Н	-	Х	Х	Х

For example the pump head (ITEM #1) for this pump would be: Part Number: L0200600-PVC



PART NUMBER	QTY	DIGIT IN POSITION NUMBER FOUR OF THE MODEL NUMBER
ITEM NO. 1: PUI	MP HE	EAD (PVC)
L0200400-PVC	1	4
L0200500-PVC	1	5
L0200600-PVC	1	6
L0200700-PVC	1	7
ITEM NO. 2: DIA	PHRA	GM
L0301100-THY	1	4
L0301200-THY	1	5
L0301300-THY	1	6
L0301400-THY	1	7
ITEM NO. 3: DEI	FLEC	TION PLATE
L2100400-FPP	1	4
L2100500-FPP	1	5
L2100600-FPP	1	6
L2100700-FPP	1	7
ITEM NO. 5: SHI	M (0-2	2 REQUIRED)
L9901200-BRS	0-2	ANY DIGIT
		P HEAD SCREWS AND WASHERS 'S AND WASHERS)
L3900200-000	1	4
L3900300-000	1	5, 6 OR 7
ITEM NO. 9: SU	CTION	N VALVE
L3101HCH-PVC	1	ANY DIGIT
ITEM NO. 10: DI	SCHA	RGE VALVE
L3201HCH-PVC	1	ANY DIGIT
ITEM NO. 11: BL	EED	VALVE
L3300H01-PVC		ANY DIGIT
ITEM NO. 12: FC	от и	ALVE/STRAINER
J60717	1	ANY DIGIT
ITEM NO. 13: IN	JECT	ION VALVE
J41693	1	ANY DIGIT
REPLACEMENT	FUSE	S
L9707300-000	1	E+ SERIES AND E SERIES PUMPS WITH FUSE HOLDER
L9711200-000	1	A+, C, C+, AND E SERIES PUMPS WITH PC BOARD MOUNTED FUSE
L9704700-000	1	SERIES E-DC PUMPS

There is a KOPkit (rebuild kit) available for your pump that includes items 1, 2, 5, 7, 8, 9, 10 and a bleed valve o-ring

Model	LMI	H 6 T	ТΑ-	V Н С Н	- X X X	
KOPkit Number		6		V Н С Н		= K6\

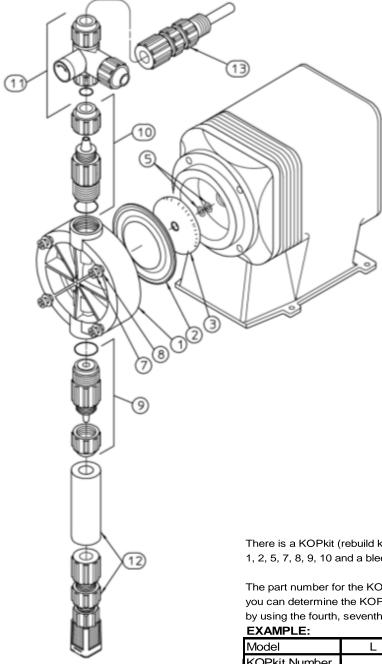
VTC1 WET END PARTS The following part numbers are the pump models with liquid end code VTC1 in the model EXAMPLE: LB64SA-VTC1-XXX

Use the fourth digit in the model number from your pump to identify the part numbers below

EXAMPLE MODEL:

Position	1	2	3	4	5	6	-	7	8	9	10	-	11	12	13
Model:	L	В	6	4	S	А	-	V	Т	С	1	-	Х	Х	Х

For example the pump head (ITEM #1) for this pump would be: Part Number: L0200400-PVC



PART NUMBER	QTY	DIGIT IN POSITION NUMBER FOUR OF THE MODEL NUMBER
ITEM NO. 1: PUI	MP HE	EAD (PVC)
L0200900-PVC	1	2
L0200300-PVC	1	3
L0200400-PVC	1	4
ITEM NO. 2: DIA	PHRA	GM
L0300900-THY	1	2
L0301000-THY	1	3
L0301100-THY	1	4
ITEM NO. 3: DEI	FLEC	TION PLATE
L2100200-FPP	1	2
L2100300-FPP	1	3
L2100400-FPP	1	4
ITEM NO. 5: SHI	M (0-2	2 REQUIRED)
L9901200-BRS	0-2	ANY DIGIT
ITEM NO. 7 & 8:	PUM	P HEAD SCREWS AND WASHERS
	BOLT	S AND WASHERS)
KIT (CONTAINS L3900200-000	1	2, 3 OR 4
KIT (CONTAINS	1	2, 3 OR 4
KIT (CONTAINS L3900200-000 ITEM NO. 9: SUO L3101TC1-PVC	1 CTION 1	2, 3 OR 4 N VALVE
KIT (CONTAINS L3900200-000 ITEM NO. 9: SU	1 CTION 1	2, 3 OR 4 N VALVE
KIT (CONTAINS L3900200-000 ITEM NO. 9: SUG L3101TC1-PVC ITEM NO. 10: DI L3201TC1-PVC	1 CTION 1 SCHA 1	2, 3 OR 4 N VALVE ANY DIGIT RGE VALVE ANY DIGIT
KIT (CONTAINS L3900200-000 ITEM NO. 9: SUG L3101TC1-PVC ITEM NO. 10: DI	1 CTION 1 SCHA 1	2, 3 OR 4 N VALVE ANY DIGIT RGE VALVE ANY DIGIT
KIT (CONTAINS L3900200-000 ITEM NO. 9: SUG L3101TC1-PVC ITEM NO. 10: DI L3201TC1-PVC ITEM NO. 11: BL L3300T01-PVC	1 CTION 1 SCHA 1 -EED 1	2, 3 OR 4 N VALVE ANY DIGIT RGE VALVE ANY DIGIT VALVE ANY DIGIT
KIT (CONTAINS L3900200-000 ITEM NO. 9: SUG L3101TC1-PVC ITEM NO. 10: DI L3201TC1-PVC ITEM NO. 11: BL L3300T01-PVC	1 CTION 1 SCHA 1 -EED 1	2, 3 OR 4 N VALVE ANY DIGIT RGE VALVE ANY DIGIT VALVE
KIT (CONTAINS L3900200-000 ITEM NO. 9: SUG L3101TC1-PVC ITEM NO. 10: DI L3201TC1-PVC ITEM NO. 11: BL L3300T01-PVC ITEM NO. 12: FG J60716	1 CTION 1 SCHA 1 EED 1 DOT V 1	2, 3 OR 4 N VALVE ANY DIGIT RGE VALVE ANY DIGIT VALVE ANY DIGIT ALVE/STRAINER ANY DIGIT
KIT (CONTAINS L3900200-000 ITEM NO. 9: SUI L3101TC1-PVC ITEM NO. 10: DI L3201TC1-PVC ITEM NO. 11: BL L3300T01-PVC ITEM NO. 12: FC	1 CTION 1 SCHA 1 EED 1 DOT V 1	2, 3 OR 4 N VALVE ANY DIGIT RGE VALVE ANY DIGIT VALVE ANY DIGIT ALVE/STRAINER ANY DIGIT
KIT (CONTAINS L3900200-000 ITEM NO. 9: SUG L3101TC1-PVC ITEM NO. 10: DI L3201TC1-PVC ITEM NO. 11: BL L3300T01-PVC ITEM NO. 12: FG J60716	1 CTION 1 SCHA 1 EED 1 DOT V 1	2, 3 OR 4 N VALVE ANY DIGIT RGE VALVE ANY DIGIT VALVE ANY DIGIT ALVE/STRAINER ANY DIGIT
KIT (CONTAINS L3900200-000 ITEM NO. 9: SUI L3101TC1-PVC ITEM NO. 10: DI L3201TC1-PVC ITEM NO. 11: BI L3300T01-PVC ITEM NO. 12: FC J60716 ITEM NO. 13: IN	1 SCHA 1 SCHA 1 SCHA 1 SCHA 1 JECT 1 1 JECT	2, 3 OR 4 N VALVE ANY DIGIT RGE VALVE ANY DIGIT VALVE ANY DIGIT VALVE/STRAINER ANY DIGIT ION VALVE ANY DIGIT
KIT (CONTAINS L3900200-000 ITEM NO. 9: SUI L3101TC1-PVC ITEM NO. 10: DI L3201TC1-PVC ITEM NO. 11: BL L3300T01-PVC ITEM NO. 12: FC J60716 ITEM NO. 13: IN J41996	1 SCHA 1 SCHA 1 SCHA 1 SCHA 1 JECT 1 1 JECT	2, 3 OR 4 N VALVE ANY DIGIT RGE VALVE ANY DIGIT VALVE ANY DIGIT VALVE/STRAINER ANY DIGIT ION VALVE ANY DIGIT
KIT (CONTAINS L3900200-000 ITEM NO. 9: SUG L3101TC1-PVC ITEM NO. 10: DI L3201TC1-PVC ITEM NO. 11: BL L3300T01-PVC ITEM NO. 12: FG J60716 ITEM NO. 13: IN J41996 REPLACEMENT	1 CTION 1 SCHA 1 EED 1 DOT V 1 JECT 1 FUSE	2, 3 OR 4 N VALVE ANY DIGIT RGE VALVE ANY DIGIT VALVE ANY DIGIT ALVE/STRAINER ANY DIGIT ION VALVE ANY DIGIT IS E+ SERIES AND E SERIES PUMPS
KIT (CONTAINS L3900200-000 ITEM NO. 9: SUG L3101TC1-PVC ITEM NO. 10: DI L3201TC1-PVC ITEM NO. 11: BL L3300T01-PVC ITEM NO. 12: FG J60716 ITEM NO. 13: IN J41996 REPLACEMENT L9707300-000	1 CTION SCHA 1 EED 1 OOT V 1 JECT 1 FUSE 1	2, 3 OR 4 N VALVE ANY DIGIT RGE VALVE ANY DIGIT VALVE ANY DIGIT ALVE/STRAINER ANY DIGIT ION VALVE ANY DIGIT ION VALVE ANY DIGIT S E+ SERIES AND E SERIES PUMPS WITH FUSE HOLDER A+, C, C+ AND E SERIES PUMPS

There is a KOPkit (rebuild kit) available for your pump that includes items 1, 2, 5, 7, 8, 9, 10 and a bleed valve o-ring

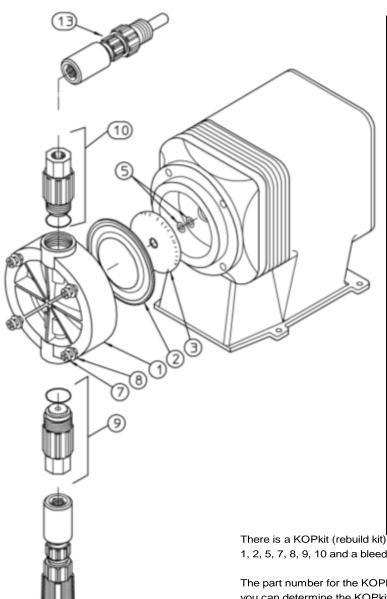
															_
Model	LB	6	4	S	А	-	V	Т	С	1	-	Х	Х	Х	
KOPkit Number			4				V	Т	С	1					= K4V

VTC2 WET END PARTS The following part numbers are the pump models with liquid end code VTC2 in the model EXAMPLE: LB64SA-VTC2-XXX

Use the fourth digit in the model number from your pump to identify the part numbers below

EXAIVIFLE IVIOD	CL.														
Position	1	2	3	4	5	6	-	7	8	9	10	-	11	12	13
Model:	L	В	6	4	S	Α	-	V	Т	С	2	-	Х	Х	Х

For example the pump head (ITEM #1) for this pump would be: Part Number: L0200400-PVC



PART NUMBER	QTY	DIGIT IN POSITION NUMBER FOUR OF THE MODEL NUMBER
ITEM NO. 1: PU	MP HE	EAD (PVC)
L0200900-PVC	1	2
L0200300-PVC	1	3
L0200400-PVC	1	4
ITEM NO. 2: DI	APHRA	GM
L0300900-THY	1	2
L0301000-THY	1	3
L0301100-THY	1	4
ITEM NO. 3: DE	FLEC	FION PLATE
L2100200-FPP	1	2
L2100300-FPP	1	3
L2100400-FPP	1	4
ITEM NO. 5: SH	IIM (0-2	2 REQUIRED)
L9901200-BRS	0-2	ANY DIGIT
		P HEAD SCREWS AND WASHERS 'S AND WASHERS)
L3900200-000	1	2, 3 OR 4
ITEM NO. 9: SU	CTION	N VALVE
L3101TC2-PVC	1	ANY DIGIT
ITEM NO. 10: D		
TEM NO. 10: D	ISCHA	RGE VALVE
	ISCHA 1	ANY DIGIT
L3201TC2-PVC	1	ANY DIGIT
L3201TC2-PVC ITEM NO. 11: B NO BLEED VALVE	1 LEED	ANY DIGIT
L3201TC2-PVC ITEM NO. 11: B NO BLEED VALVE	1 LEED	ANY DIGIT
L3201TC2-PVC ITEM NO. 11: B NO BLEED VALVE ITEM NO. 12: F J60700	1 LEED OOT V 1	ANY DIGIT VALVE ALVE/STRAINER ANY DIGIT
L3201TC2-PVC ITEM NO. 11: B NO BLEED VALVE	1 LEED OOT V 1	ANY DIGIT VALVE ALVE/STRAINER ANY DIGIT
L3201TC2-PVC ITEM NO. 11: B NO BLEED VALVE ITEM NO. 12: F J60700	1 LEED OOT V 1	ANY DIGIT VALVE ALVE/STRAINER ANY DIGIT
L3201TC2-PVC ITEM NO. 11: B NO BLEED VALVE ITEM NO. 12: F J60700 ITEM NO. 13: IN	1 LEED 00T V 1 JJECT	ANY DIGIT VALVE ALVE/STRAINER ANY DIGIT ON VALVE ANY DIGIT
L3201TC2-PVC ITEM NO. 11: B NO BLEED VALVE ITEM NO. 12: F J60700 ITEM NO. 13: IN J41908	1 LEED 00T V 1 JJECT	ANY DIGIT VALVE ALVE/STRAINER ANY DIGIT ON VALVE ANY DIGIT
L3201TC2-PVC ITEM NO. 11: B NO BLEED VALVE ITEM NO. 12: F J60700 ITEM NO. 13: IN J41908 REPLACEMENT	1 LEED 0OT V 1 JECT 1 FUSE	ANY DIGIT VALVE ALVE/STRAINER ANY DIGIT ION VALVE ANY DIGIT S E+ SERIES AND E SERIES PUMPS
L3201TC2-PVC ITEM NO. 11: B NO BLEED VALVE ITEM NO. 12: F J60700 ITEM NO. 13: IN J41908 REPLACEMENT L9707300-000	000T V 1 1 1 1 1 5 5 5 5 5 5 5 5 1 1 1 1 1	ANY DIGIT VALVE ALVE/STRAINER ANY DIGIT ON VALVE ANY DIGIT S E+ SERIES AND E SERIES PUMPS WITH FUSE HOLDER A+, C, C+ AND E SERIES PUMPS

1, 2, 5, 7, 8, 9, 10 and a bleed valve o-ring

Model	L	В	6	4	S	А	-	V	Т	С	2	-	Х	Х	Х]
KOPkit Number				4				V	Т	С	2					= K4VT

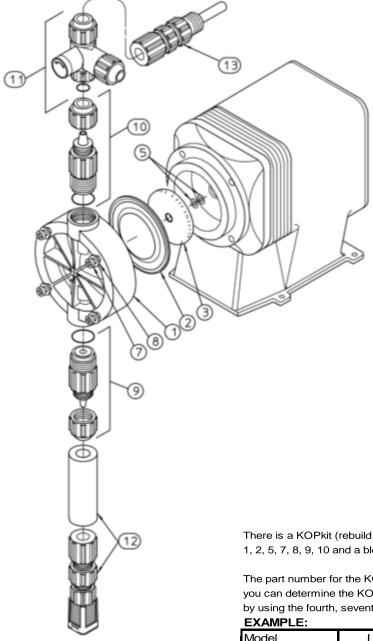
VTC3 WET END PARTS The following part numbers are the pump models with liquid end code VTC3 in the model EXAMPLE: LPH6SA-VTC3-XXX

Use the fourth digit in the model number from your pump to identify the part numbers below

EXAMPL	ΕM		FI ·
	IV	\mathbf{v}	

Position	1	2	3	4	5	6	-	7	8	9	10	-	11	12	13
Model:	L	Ρ	Н	6	S	А	-	V	Т	С	3	-	Х	Х	Х

For example the pump head (ITEM #1) for this pump would be: Part Number: L0200600-PVC



PART NUMBER	QTY	DIGIT IN POSITION NUMBER FOUR OF THE MODEL NUMBER
ITEM NO. 1: PU	NP HE	EAD (PVC)
L0200400-PVC	1	4
L0200500-PVC	1	5
L0200600-PVC	1	6
ITEM NO. 2: DIA	PHRA	AGM
L0301100-THY	1	4
L0301200-THY	1	5
L0301300-THY	1	6
ITEM NO. 3: DEF	LEC.	TION PLATE
L2100400-FPP	1	4
L2100500-FPP	1	5
L2100600-FPP	1	6
ITEM NO. 5: SHI	M (0-2	2 REQUIRED)
L9901200-BRS	0-2	ANY DIGIT
KIT (CONTAINS	BOLT	P HEAD SCREWS AND WASHERS S AND WASHERS)
L3900200-000	1	4
L3900300-000	1	5 OR 6
ITEM NO. 9: SUG		
L3101TC3-PVC	1	ANY DIGIT
ITEM NO. 10: DI		
L3201TC3-PVC	1	ANY DIGIT
ITEM NO. 11: BL	EED	VALVE
L3300T03-PVC	1	ANY DIGIT
		ALVE/STRAINER
J60728	1	ANY DIGIT
ITEM NO. 13: IN		
J41873	1	ANY DIGIT
REPLACEMENT	FUSE	S
L9707300-000	1	E+ SERIES AND E SERIES PUMPS WITH FUSE HOLDER
L9711200-000	1	A+, C, C+ AND E SERIES PUMPS WITH PC BOARD MOUNTED FUSE
L9704700-000	1	SERIES E-DC PUMPS
L9700700-250	1	SERIES MP PUMP-CIRCUIT

There is a KOPkit (rebuild kit) available for your pump that includes items 1, 2, 5, 7, 8, 9, 10 and a bleed valve o-ring

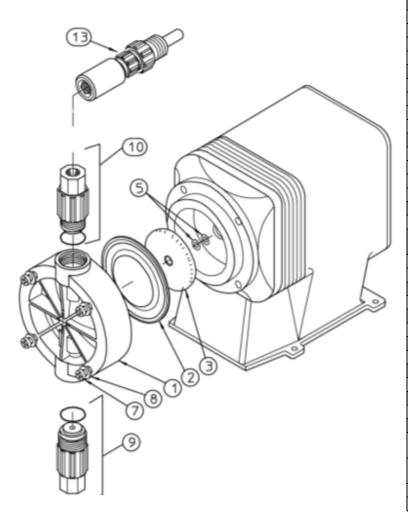
Model LPH6SA-VTC3-XXX
KOPkit Number 6 V T C 3

VTC8 WET END PARTS The following part numbers are the pump models with liquid end code VTC8 in the model EXAMPLE: LPH5SA-VTC8-XXX

Use the fourth digit in the model number from your pump to identify the part numbers below

Position				_	-						10				
Model:	L	Ρ	Н	5	S	Α	-	V	Т	С	8	-	Х	Х	Х
For exemple the		Le.		1 /17		л д	4	£	41.5	-					~ -

For example the pump head (ITEM #1) for this pump would be: Part Number: L0200900-PVC



PART NUMBER	QTY	DIGIT IN POSITION NUMBER FOUR OF THE MODEL NUMBER
ITEM NO. 1: PU	МР НЕ	EAD (PVC)
L0200900-PVC	1	2
L0200400-PVC	1	4
L0200500-PVC	1	5
L0200600-PVC	1	6
ITEM NO. 2: DIA	PHRA	GM
L0300900-THY	1	2
L0301100-THY	1	4
L0301200-THY	1	5
L0301300-THY	1	6
ITEM NO. 3: DE	FLEC	TION PLATE
L2100200-FPP	1	2
L2100400-FPP	1	4
L2100500-FPP	1	5
L2100600-FPP	1	6
ITEM NO. 5: SH	IM (0-2	2 REQUIRED)
L9901200-BRS	0-2	ANY DIGIT
		P HEAD SCREWS AND WASHERS S AND WASHERS)
L3900200-000	1	2 OR 4
L3900300-000	1	5 OR 6
ITEM NO. 9: SU	CTION	I VALVE
L3101TC8-PVC	1	ANY DIGIT
ITEM NO. 10: D	ISCHA	RGE VALVE
L3201TC8-PVC	1	ANY DIGIT
ITEM NO. 11: B	LEED	VALVE
NONE		
ITEM NO. 12: FO	ν τος	ALVE/STRAINER
NONE		
ITEM NO. 13: IN	JECT	ION VALVE
J41975	1	ANY DIGIT
REPLACEMENT	FUSE	S
L9707300-000	1	E+ SERIES AND E SERIES PUMPS WITH FUSE HOLDER
L9711200-000	1	A+, C, C+ AND E SERIES PUMPS WITH PC BOARD MOUNTED FUSE
L9704700-000	1	SERIES E-DC PUMPS
	1	SERIES MP PUMP-CIRCUIT

There is a KOPkit (rebuild kit) available for your pump that includes items 1, 2, 5, 7, 8, 9, 10 and a bleed valve o-ring

																_
Model	L	Ρ	Н	5	S	А	-	V	Т	С	8	-	Х	Х	Х	
KOPkit Number				5				V	Т	С	8					= K5VTC8


VTCH WET END PARTS The following part numbers are the pump models with liquid end code VTCH in the model EXAMPLE: LPH6SA-VTCH-XXX

Use the fourth digit in the model number from your pump to identify the part numbers below

EXAMPLE MODEL:

Position	1	2	3	4	5	6	-	7	8	9	10	-	11	12	13
Model:	L	Ρ	Н	6	S	А	-	V	Т	С	Н	-	Х	Х	Х

For example the pump head (ITEM #1) for this pump would be: Part Number: L0200600-PVC



PART NUMBER	QTY	DIGIT IN POSITION NUMBER FOUR OF THE MODEL NUMBER
ITEM NO. 1: PUI	ИРН	FOUR OF THE MODEL NOMBER
L0200400-PVC		
L0200400-PVC	1	5
L0200500-PVC	1	6
ITEM NO. 2: DIA		-
L0301100-THY		4
L0301200-THY	1	5
L0301200-THY	1	6
ITEM NO. 3: DEI	•	-
L2100400-FPP	1	4
	1	
L2100500-FPP	1	5
L2100600-FPP	•	6
ITEM NO. 5: SHI	· ·	,
L9901200-BRS	0-2	ANY DIGIT
		P HEAD SCREWS AND WASHERS 'S AND WASHERS)
L3900200-000	1	4
L3900300-000	1	5 OR 6
ITEM NO. 9: SUG	OITC	N VALVE
L3101TCH-PVC	1	ANY DIGIT
ITEM NO. 10: DI	SCHA	RGE VALVE
L3201TCH-PVC	1	ANY DIGIT
ITEM NO. 11: BL	EED	VALVE
L3300T01-PVC	1	ANY DIGIT
ITEM NO. 12: FC	ο το	ALVE/STRAINER
J60716	1	ANY DIGIT
ITEM NO. 13: IN	JECT	ION VALVE
J41996	1	ANY DIGIT
REPLACEMENT	FUSE	S
L9707300-000	1	E+ SERIES AND E SERIES PUMPS WITH FUSE HOLDER
L9711200-000	1	A+, C, C+ AND E SERIES PUMPS WITH PC BOARD MOUNTED FUSE
L9704700-000	1	SERIES E-DC PUMPS
L9700700-250	1	SERIES MP PUMP-CIRCUIT
20.00,00 200		

There is a KOPkit (rebuild kit) available for your pump that includes items 1, 2, 5, 7, 8, 9, 10 and a bleed valve o-ring

Model	L	Ρ	Н	6	S	А	-	V	Т	С	Н	-	Х	Х	Х	
KOPkit Number				6				V	Т	С	Н					= K6VTCH

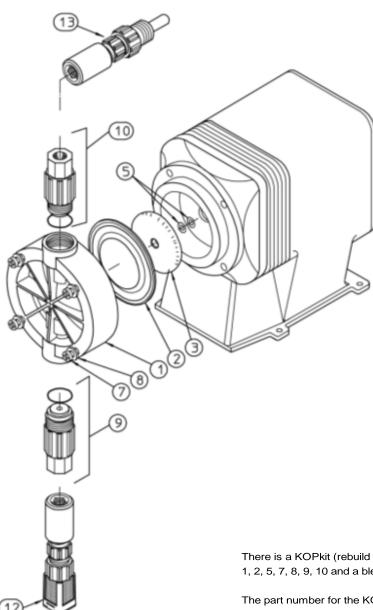
VTC4 WET END PARTS The following part numbers are the pump models with liquid end code VTC4 in the model EXAMPLE: LPH6SA-VTC4-XXX

Use the fourth digit in the model number from your pump to identify the part numbers below

EXAMPLE MODEL:

Position	1	2	3	4	5	6	-	7	8	9	10	-	11	12	13
Model:	L	Ρ	Н	6	S	А	-	V	Т	С	4	-	Х	Х	Х

For example the pump head (ITEM #1) for this pump would be: Part Number: L0200600-FPP



PART NUMBER	QTY	DIGIT IN POSITION NUMBER FOUR OF THE MODEL NUMBER
ITEM NO. 1: PU	MP HI	EAD (PVC)
L0200400-PVC	1	4
L0200500-PVC	1	5
L0200600-PVC	1	6
ITEM NO. 2: DIA	PHRA	GM
L0301100-THY	1	4
L0301200-THY	1	5
L0301300-THY	1	6
ITEM NO. 3: DE	FLEC	TION PLATE
L2100400-FPP	1	4
L2100500-FPP	1	5
L2100600-FPP	1	6
ITEM NO. 5: SH	IM (0-2	2 REQUIRED)
L9901200-BRS	0-2	ANY DIGIT
	BOLT	P HEAD SCREWS AND WASHERS S AND WASHERS)
L3900200-000	1	•
ITEM NO. 9: SU	<u> </u>	5 OR 6
L3101TC4-PVC		
ITEM NO. 10: DI		
ITEM NO. 11: B		
	LEED	VALVE
NO BLEED VALVE		ALVE/STRAINER
J60700		ANY DIGIT
ITEM NO. 13: IN	-	_
J41908		
REPLACEMENT		-
REFLACEIVIENT	FUSE	E+ SERIES AND E SERIES PUMPS
L9707300-000	1	WITH FUSE HOLDER
L9711200-000	1	A+, C, C+ AND E SERIES PUMPS WITH PC BOARD MOUNTED FUSE
L9704700-000	1	SERIES E-DC PUMPS
L9700700-250	1	SERIES MP PUMP-CIRCUIT

There is a KOPkit (rebuild kit) available for your pump that includes items 1, 2, 5, 7, 8, 9, 10 and a bleed valve o-ring

Model	L	Ρ	Н	6	S	А	-	V	Т	С	4	-	Х	Х	Х	
KOPkit Number				6				V	Т	С	4					= K6VTC4

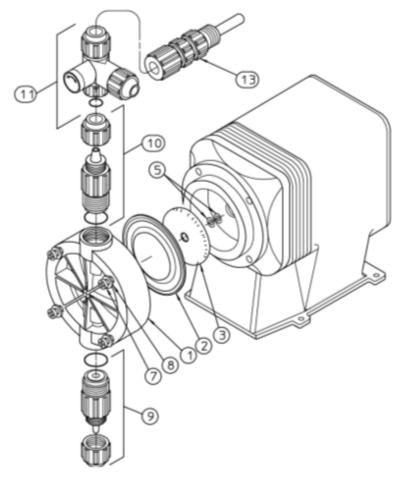
VTC5 WET END PARTS The following part numbers are the pump models with liquid end code VTC5 in the model EXAMPLE: LPH6MA-VTC5-XXX

Use the fourth digit in the model number from your pump to identify the part numbers below

EXAMPLE MODEL:

Position	1	2	3	4	5	6	-	7	8	9	10	-	11	12	13
Model:	L	Ρ	Н	6	М	Α	-	V	Т	С	5	-	Х	Х	Х
For example the pump head (ITEM #1) for this pump would be:								e:							

Por example the pump nead (ITEM #1) for this pur Part Number: L0200600-PVC



PART NUMBER	QTY	DIGIT IN POSITION NUMBER FOUR OF THE MODEL NUMBER							
ITEM NO. 1: PU									
L0200900-PVC	1	2							
L0200300-PVC	1	3							
L0200400-PVC	1	4							
L0200500-PVC	1	5							
L0200600-PVC	1	6							
ITEM NO. 2: DIA	PHRA	GM							
L0300900-THY	1	2							
L0301000-THY	1	3							
L0301100-THY	1	4							
L0301200-THY	1	5							
L0301300-THY	1	6							
ITEM NO. 3: DE	FLEC	TION PLATE							
L2100200-FPP	1	2							
L2100300-FPP	1	3							
L2100400-FPP	1	4							
L2100500-FPP	1	5							
L2100600-FPP	1	6							
ITEM NO. 5: SHI	M (0-2	2 REQUIRED)							
L9901200-BRS	0-2	ANY DIGIT							
		P HEAD SCREWS AND WASHERS S AND WASHERS)							
L3900200-000	1	2, 3 OR 4							
L3900300-000	1	5 OR 6							
ITEM NO. 9: SU	CTION	VALVE							
L3101TC7-PVC	1	ANY DIGIT							
ITEM NO. 10: DI	SCHA	RGE VALVE							
L3201TC5-PVC	1	ANY DIGIT							
ITEM NO. 11: BL	EED	VALVE							
L3300T03-PVC	1	ANY DIGIT							
L3300T03-PVC	1								
L3300T03-PVC	1 DOT V	ANY DIGIT							
L3300T03-PVC ITEM NO. 12: FC	1 DOT V STRAIN	ANY DIGIT ALVE/STRAINER ER							
L3300T03-PVC ITEM NO. 12: FC NO FOOT VALVE/S	1 DOT V STRAIN	ANY DIGIT ALVE/STRAINER ER							
L3300T03-PVC ITEM NO. 12: FC NO FOOT VALVE/S ITEM NO. 13: IN	1 DOT V STRAIN JECT 1	ANY DIGIT ALVE/STRAINER ER ION VALVE ANY DIGIT							
L3300T03-PVC ITEM NO. 12: FC NO FOOT VALVE/S ITEM NO. 13: IN J41873	1 DOT V STRAIN JECT 1	ANY DIGIT ALVE/STRAINER ER ION VALVE ANY DIGIT							
L3300T03-PVC ITEM NO. 12: FC NO FOOT VALVE/S ITEM NO. 13: IN J41873 REPLACEMENT	1 DOT V STRAIN JECT 1 FUSE	ANY DIGIT ALVE/STRAINER ER ION VALVE ANY DIGIT S E+ SERIES AND E SERIES PUMPS							
L3300T03-PVC ITEM NO. 12: FC NO FOOT VALVE/S ITEM NO. 13: IN J41873 REPLACEMENT L9707300-000	1 DOT V TRAIN JECTI 1 FUSE 1	ANY DIGIT ALVE/STRAINER ER ION VALVE ANY DIGIT S E+ SERIES AND E SERIES PUMPS WITH FUSE HOLDER A+, C, C+ AND E SERIES PUMPS							

There is a KOPkit (rebuild kit) available for your pump that includes items 1, 2, 5, 7, 8, 9, 10 and a bleed valve o-ring

					_
Model	LPH	6 M A -	VTC 5	- X X X	
KOPkit Number		6	VTC 5		= K6VTC5

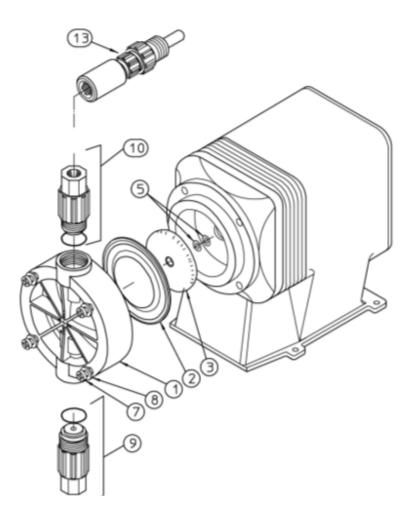
VTC6 WET END PARTS The following part numbers are the pump models with liquid end code VTC6 in the model EXAMPLE: LPH6SA-VTC6-XXX

Use the fourth digit in the model number from your pump to identify the part numbers below

EXAMPLE	MODEL:
---------	--------

Position	1	2	3	4	5	6	-	7	8	9	10	-	11	12	13
Model:	L	Ρ	Н	6	S	А	-	V	Т	С	6	-	Х	Х	Х
For example the nump, head (ITEM #1) for this nump would be															

For example the pump head (ITEM #1) for this pump would be: Part Number: L0200600-PVC



PART NUMBER	QTY	DIGIT IN POSITION NUMBER							
		FOUR OF THE MODEL NUMBER							
ITEM NO. 1: PUN		, , 							
L0200300-PVC	1	3							
L0200400-PVC	1	4							
L0200500-PVC	1	5							
L0200600-PVC	1	6							
ITEM NO. 2: DIA	PHRA	GM							
L0301000-THY	1	3							
L0301100-THY	1	4							
L0301200-THY	1	5							
L0301300-THY	1	6							
ITEM NO. 3: DEF	FLEC	FION PLATE							
L2100300-FPP	1	3							
L2100400-FPP	1	4							
L2100500-FPP	1	5							
L2100600-FPP	1	6							
ITEM NO. 5: SHI	M (0-2	2 REQUIRED)							
L9901200-BRS	0-2	ANY DIGIT							
		P HEAD SCREWS AND WASHERS S AND WASHERS)							
L3900200-000		3 OR 4							
L3900200-000	1	5 OR 6							
ITEM NO. 9: SUC									
L3101TC6-PVC									
ITEM NO. 10: DI		-							
L3201TC6-PVC									
ITEM NO. 11: BL	-	-							
		VALVE							
NO BLEED VALVE									
ITEM NO. 12: FO									
ITEM NO. 13: IN.	JECT								
J41908		ANY DIGIT							
J41908 REPLACEMENT	-	S							
	-								
REPLACEMENT	FUSE	E+ SERIES AND E SERIES PUMPS							
REPLACEMENT L9707300-000	FUSE	S E+ SERIES AND E SERIES PUMPS WITH FUSE HOLDER A+, C, C+ AND E SERIES PUMPS							

There is a KOPkit (rebuild kit) available for your pump that includes items 1, 2, 5, 7, 8, 9, 10 and a bleed valve o-ring

																_
Model	L	Ρ	Н	6	S	А	-	V	Т	С	6	-	Х	Х	Х	
KOPkit Number				6				V	Т	С	6					= K6VTC6

VTCF WET END PARTS

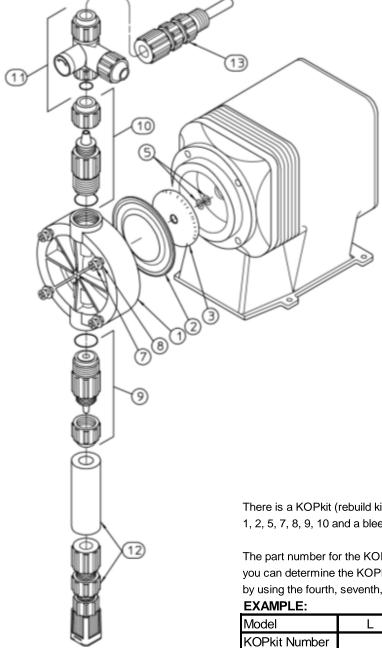
The following part numbers are the pump models with liquid end code VTCF in the model ${\sf EXAMPLE}: {\sf LPH6SA-VTCF-XXX}$

Use the fourth digit in the model number from your pump to identify the part numbers below

EXAMPLE MODEL:

Model:	L	Ρ	Н	6	S	A	-	•	T	<u> </u>	F	-	7.	<u>X</u>	Х
Position	1	2	3	4	5	6	-	7	-	-	10	-	11	12	13

For example the pump head (ITEM #1) for this pump would be: Part Number: L0200600-PVC



		DIGIT IN POSITION NUMBER
PART NUMBER	QTY	FOUR OF THE MODEL NUMBER
ITEM NO. 1: PUI	MP HE	EAD (PVC)
L0200600-PVC	1	6
ITEM NO. 2: DIA	PHRA	GM
L0301300-THY	1	6
ITEM NO. 3: DEI	FLEC	FION PLATE
L2100600-FPP	1	6
ITEM NO. 5: SHI	M (0-2	2 REQUIRED)
L9901200-BRS	0-2	ANY DIGIT
ITEM NO. 7 & 8:	PUM	P HEAD SCREWS AND WASHERS
KIT (CONTAINS	BOLT	S AND WASHERS)
L3900300-000	1	6
ITEM NO. 9: SUG	CTION	N VALVE
L3101TC6-PVC	1	ANY DIGIT
ITEM NO. 10: DI	SCHA	RGE VALVE
L3201TC6-PVC	1	ANY DIGIT
ITEM NO. 11: BL	EED	VALVE
L3300T03-PVC	1	ANY DIGIT
ITEM NO. 12: FC	от и	ALVE/STRAINER
J60728	1	ANY DIGIT
ITEM NO. 13: IN	JECT	ION VALVE
J41873	1	ANY DIGIT
REPLACEMENT	FUSE	S
L9707300-000	1	E+ SERIES AND E SERIES PUMPS WITH FUSE HOLDER
L9711200-000	1	A+, C, C+ AND E SERIES PUMPS WITH PC BOARD MOUNTED FUSE
L9704700-000	1	SERIES E-DC PUMPS
L9700700-250	1	SERIES MP PUMP-CIRCUIT

There is a KOPkit (rebuild kit) available for your pump that includes items 1, 2, 5, 7, 8, 9, 10 and a bleed valve o-ring

Model LPH6SA-VTCF-XXX	el L	РН <mark>6</mark> SA -	VTCF	- X X X
KOPkit Number 6 V T C F	kit Number	6	VTCF	

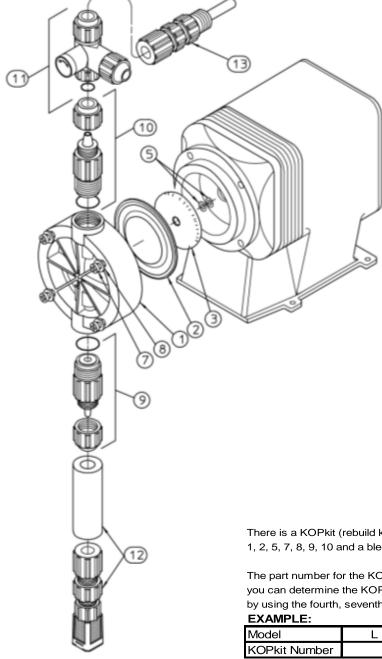
VTS3 WET END PARTS The following part numbers are the pump models with liquid end code VTS3 in the model EXAMPLE: LPH6SA-VTS3-XXX

Use the fourth digit in the model number from your pump to identify the part numbers below

EXAMPLE MODEL:

Position	1	2	3	4	5	6	-	7	8	9	10	-	11	12	13
Model:	L	Ρ	Н	6	S	А	-	V	Т	S	3	-	Х	Х	Х

For example the pump head (ITEM #1) for this pump would be: Part Number: L0200600-PVC



PART NUMBER	QTY	DIGIT IN POSITION NUMBER FOUR OF THE MODEL NUMBER
ITEM NO. 1: PUI	MP HE	EAD (PVC)
L0200400-PVC	1	4
L0200500-PVC	1	5
L0200600-PVC	1	6
ITEM NO. 2: DIA	PHRA	GM
L0301100-THY	1	4
L0301200-THY	1	5
L0301300-THY	1	6
ITEM NO. 3: DEI	FLEC	TION PLATE
L2100400-FPP	1	4
L2100500-FPP	1	5
L2100600-FPP	1	6
ITEM NO. 5: SHI	M (0-2	2 REQUIRED)
L9901200-BRS	0-2	ANY DIGIT
		P HEAD SCREWS AND WASHERS 'S AND WASHERS)
L3900200-000	1	4
L3900300-000	1	5 OR 6
ITEM NO. 9: SU	CTION	N VALVE
L3101TS3-PVC	1	ANY DIGIT
ITEM NO. 10: DI	SCHA	RGE VALVE
L3201TS3-PVC	1	ANY DIGIT
ITEM NO. 11: BL	EED	VALVE
L3300T03-PVC	1	ANY DIGIT
ITEM NO. 12: FC	от и	ALVE/STRAINER
J60734	1	ANY DIGIT
ITEM NO. 13: IN	JECT	ION VALVE
J41881	1	ANY DIGIT
REPLACEMENT	FUSE	S
L9707300-000	1	E+ SERIES AND E SERIES PUMPS WITH FUSE HOLDER
L9711200-000	1	A+, C, C+ AND E SERIES PUMPS WITH PC BOARD MOUNTED FUSE
L9704700-000	1	SERIES E-DC PUMPS
L9700700-250	1	SERIES MP PUMP-CIRCUIT

There is a KOPkit (rebuild kit) available for your pump that includes items 1, 2, 5, 7, 8, 9, 10 and a bleed valve o-ring

Model	L	Ρ	Н	6	S	А	-	V	Т	S	3	-	Х	Х	Х	
KOPkit Number				6				V	Т	S	3					= K6VTS3

VTS5 WET END PARTS

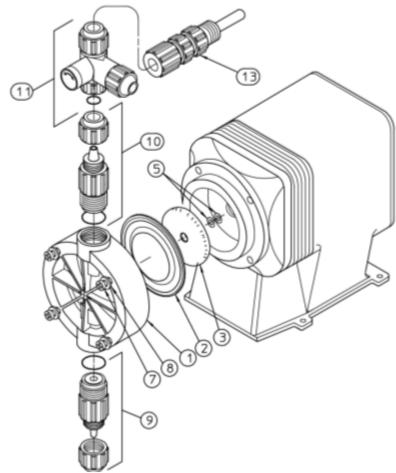
The following part numbers are the pump models with liquid end code VTS5 in the model EXAMPLE: LPA3SA-VTS5-XXX

Use the fourth digit in the model number from your pump to identify the part numbers below

EXAMP			
EXAIVIP	ᇉᇉᄢ	IUDE	L.:

Position	1	2	3	4	5	6	-	7	8	9	10	-	11	12	13
Model:	L	Ρ	А	3	S	А	-	V	Т	S	5	-	Х	Х	Х

For example the pump head (ITEM #1) for this pump would be: Part Number: L0200300-PVC



PART NUMBER	QTY	DIGIT IN POSITION NUMBER FOUR OF THE MODEL NUMBER
TEM NO. 1: PUI	ИР НЕ	EAD (FPP)
L0200900-PVC	1	2
L0200300-PVC	1	3
L0200400-PVC	1	4
L0200500-PVC	1	5
L0200600-PVC	1	6
ITEM NO. 2: DIA	PHRA	GM
L0300900-THY	1	2
L0301000-THY	1	3
L0301100-THY	1	4
L0301200-THY	1	5
L0301300-THY	1	6
ITEM NO. 3: DEI	-LEC	FION PLATE
L2100200-FPP	1	2
L2100300-FPP	1	3
L2100400-FPP	1	4
L2100500-FPP	1	5
L2100600-FPP	1	6
ITEM NO. 5: SHI	M (0-2	2 REQUIRED)
L9901200-BRS	0-2	ANY DIGIT
ITEM NO. 7 & 8:	PUMI	P HEAD SCREWS AND WASHERS
KIT (CONTAINS	BOLT	S AND WASHERS)
L3900200-000	1	2, 3 OR 4
L3900300-000	1	5 OR 6
ITEM NO. 9: SUG		
		VALVE
L3101TS7-PVC	1	ANY DIGIT
L3101TS7-PVC ITEM NO. 10: DI	1	ANY DIGIT
	1	ANY DIGIT
ITEM NO. 10: DI	1 SCHA 1	ANY DIGIT RGE VALVE ANY DIGIT
ITEM NO. 10: DI L3201TS5-PVC	1 SCHA 1	ANY DIGIT RGE VALVE ANY DIGIT
ITEM NO. 10: DI L3201TS5-PVC ITEM NO. 11: BL L3300T03-PVC	1 SCHA 1 .EED	ANY DIGIT RGE VALVE ANY DIGIT VALVE
ITEM NO. 10: DI L3201TS5-PVC ITEM NO. 11: BL L3300T03-PVC	1 SCHA 1 .EED	ANY DIGIT RGE VALVE ANY DIGIT VALVE ANY DIGIT
ITEM NO. 10: DI L3201TS5-PVC ITEM NO. 11: BL L3300T03-PVC ITEM NO. 12: FC	1 SCHA 1 .EED 1 OOT V	ANY DIGIT RGE VALVE ANY DIGIT VALVE ANY DIGIT ALVE/STRAINER
ITEM NO. 10: DI L3201TS5-PVC ITEM NO. 11: BL L3300T03-PVC ITEM NO. 12: FC NO FOOT VALVE	1 SCHA 1 .EED 1 OOT V	ANY DIGIT RGE VALVE ANY DIGIT VALVE ANY DIGIT ALVE/STRAINER
ITEM NO. 10: DI L3201TS5-PVC ITEM NO. 11: BL L3300T03-PVC ITEM NO. 12: FC NO FOOT VALVE ITEM NO. 13: IN	1 SCHA 1 EED 1 DOT V JECTI	ANY DIGIT RGE VALVE ANY DIGIT VALVE ANY DIGIT ALVE/STRAINER ON VALVE ANY DIGIT
ITEM NO. 10: DI L3201TS5-PVC ITEM NO. 11: BL L3300T03-PVC ITEM NO. 12: FC NO FOOT VALVE ITEM NO. 13: IN J41881	1 SCHA 1 EED 1 DOT V JECTI	ANY DIGIT RGE VALVE ANY DIGIT VALVE ANY DIGIT ALVE/STRAINER ON VALVE ANY DIGIT
ITEM NO. 10: DI L3201TS5-PVC ITEM NO. 11: BL L3300T03-PVC ITEM NO. 12: FC NO FOOT VALVE ITEM NO. 13: IN J41881 REPLACEMENT	1 SCHA 1 EED 1 DOT V JECTI 1 FUSE	ANY DIGIT RGE VALVE ANY DIGIT VALVE ANY DIGIT ALVE/STRAINER ON VALVE ANY DIGIT S E+ SERIES AND E SERIES PUMPS
ITEM NO. 10: DI L3201TS5-PVC ITEM NO. 11: BL L3300T03-PVC ITEM NO. 12: FC NO FOOT VALVE ITEM NO. 13: IN J41881 REPLACEMENT L9707300-000	1 SCHA 1 EED 1 90T V JECTI 1 FUSE 1	ANY DIGIT RGE VALVE ANY DIGIT VALVE ANY DIGIT ALVE/STRAINER ON VALVE ANY DIGIT S E+ SERIES AND E SERIES PUMPS WITH FUSE HOLDER A+, C, C+ AND E SERIES PUMPS
ITEM NO. 10: DI L3201TS5-PVC ITEM NO. 11: BL L3300T03-PVC ITEM NO. 12: FC NO FOOT VALVE ITEM NO. 13: IN J41881 REPLACEMENT L9707300-000 L9711200-000	1 SCHA 1 EED 1 DOT V JECTI 1 FUSE 1 1	ANY DIGIT RGE VALVE ANY DIGIT VALVE ANY DIGIT ALVE/STRAINER ON VALVE ON VALVE E+ SERIES AND E SERIES PUMPS WITH FUSE HOLDER A+, C, C+ AND E SERIES PUMPS WITH PC BOARD MOUNTED FUSE

There is a KOPkit (rebuild kit) available for your pump that includes items 1, 2, 5, 7, 8, 9, 10 and a bleed valve o-ring

The part number for the KOPkit can be found on your pump data label or you can determine the KOPkit part number from your pump model

number by using the fourth, seventh, eigth, ninth and tenth positions for the model string **EXAMPLE:**

Model	L	Ρ	А	3	S	А	-	V	Т	S	5	-	Х	Х	Х
KOPkit Number				3				V	Т	S	5				

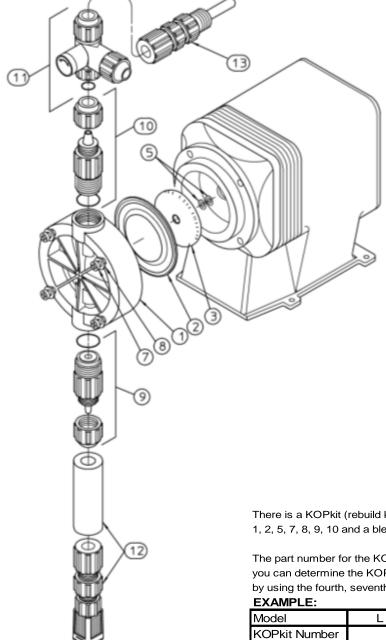
VTTA WET END PARTS The following part numbers are the pump models with liquid end code VTTA in the model EXAMPLE: LPA3SA-VTTA-XXX

Use the fourth digit in the model number from your pump to identify the part numbers below

EXAMPLE MODEL:

Position	1	2	3	4	5	6	-	7	8	9	10	-	11	12	13
Model:	L	Ρ	А	3	S	А	-	V	Т	Т	А	-	Х	Х	Х

For example the pump head (ITEM #1) for this pump would be: Part Number: L0200300-PVC



PART NUMBER	QTY	DIGIT IN POSITION NUMBER FOUR OF THE MODEL NUMBER
ITEM NO. 1: PU	MP HE	EAD (PVC)
L0200900-PVC	1	2
L0200300-PVC	1	3
L0200400-PVC	1	4
ITEM NO. 2: DIA	PHRA	GM
L0300900-THY	1	2
L0301000-THY	1	3
L0301100-THY	1	4
ITEM NO. 3: DE	FLEC	TION PLATE
L2100200-FPP	1	2
L2100300-FPP	1	3
L2100400-FPP	1	4
ITEM NO. 5: SH	і М (0- 2	2 REQUIRED)
L9901200-BRS	0-2	ANY DIGIT
		P HEAD SCREWS AND WASHERS
KII (CONTAINS	BOLT	S AND WASHERS)
KIT (CONTAINS L3900200-000	BOLT 1	2, 3 OR 4
•	1	2, 3 OR 4
L3900200-000	1	2, 3 OR 4
L3900200-000	1 CTION 1	2, 3 OR 4 N VALVE
L3900200-000 ITEM NO. 9: SU L3101TTA-PVC	1 CTION 1	2, 3 OR 4 N VALVE
L3900200-000 ITEM NO. 9: SU L3101TTA-PVC ITEM NO. 10: DI	1 CTION 1 SCHA 1	2, 3 OR 4 N VALVE ANY DIGIT RGE VALVE ANY DIGIT
L3900200-000 ITEM NO. 9: SU L3101TTA-PVC ITEM NO. 10: DI L3201TTA-PVC	1 CTION 1 SCHA 1	2, 3 OR 4 N VALVE ANY DIGIT RGE VALVE ANY DIGIT
L3900200-000 ITEM NO. 9: SU L3101TTA-PVC ITEM NO. 10: DI L3201TTA-PVC ITEM NO. 11: BI L3300T03-PVC	1 CTION 1 SCHA 1 -EED 1	2, 3 OR 4 N VALVE ANY DIGIT RGE VALVE ANY DIGIT VALVE
L3900200-000 ITEM NO. 9: SU L3101TTA-PVC ITEM NO. 10: DI L3201TTA-PVC ITEM NO. 11: BI L3300T03-PVC	1 CTION 1 SCHA 1 -EED 1	2, 3 OR 4 N VALVE ANY DIGIT RGE VALVE ANY DIGIT VALVE ANY DIGIT
L3900200-000 ITEM NO. 9: SU L3101TTA-PVC ITEM NO. 10: DI L3201TTA-PVC ITEM NO. 11: BI L3300T03-PVC ITEM NO. 12: FC	1 CTION 1 SCHA 1 LEED 1 DOT V 1	2, 3 OR 4 N VALVE ANY DIGIT RGE VALVE ANY DIGIT VALVE ANY DIGIT ALVE/STRAINER ANY DIGIT
L3900200-000 ITEM NO. 9: SU L3101TTA-PVC ITEM NO. 10: DI L3201TTA-PVC ITEM NO. 11: BI L3300T03-PVC ITEM NO. 12: FC J60731	1 CTION 1 SCHA 1 LEED 1 DOT V 1	2, 3 OR 4 N VALVE ANY DIGIT RGE VALVE ANY DIGIT VALVE ANY DIGIT ALVE/STRAINER ANY DIGIT
L3900200-000 ITEM NO. 9: SU L3101TTA-PVC ITEM NO. 10: DI L3201TTA-PVC ITEM NO. 11: BI L3300T03-PVC ITEM NO. 12: FC J60731 ITEM NO. 13: IN	1 CTION 1 SCHA 1 -EED 1 OOT V 1 JECTI 1	2, 3 OR 4 N VALVE ANY DIGIT RGE VALVE ANY DIGIT VALVE ANY DIGIT ANY DIGIT ION VALVE ANY DIGIT
L3900200-000 ITEM NO. 9: SU L3101TTA-PVC ITEM NO. 10: DI L3201TTA-PVC ITEM NO. 11: BI L3300T03-PVC ITEM NO. 12: FC J60731 ITEM NO. 13: IN J41877	1 CTION 1 SCHA 1 -EED 1 OOT V 1 JECTI 1	2, 3 OR 4 N VALVE ANY DIGIT RGE VALVE ANY DIGIT VALVE ANY DIGIT ANY DIGIT ION VALVE ANY DIGIT
L3900200-000 ITEM NO. 9: SU L3101TTA-PVC ITEM NO. 10: DI L3201TTA-PVC ITEM NO. 11: BI L3300T03-PVC ITEM NO. 12: FC J60731 ITEM NO. 13: IN J41877 REPLACEMENT	1 CTION 1 SCHA 1 -EED 1 DOT V 1 JECT 1 FUSE	2, 3 OR 4 N VALVE ANY DIGIT RGE VALVE ANY DIGIT VALVE ANY DIGIT ALVE/STRAINER ANY DIGIT ION VALVE ANY DIGIT IS E+ SERIES AND E SERIES PUMPS
L3900200-000 ITEM NO. 9: SU L3101TTA-PVC ITEM NO. 10: DI L3201TTA-PVC ITEM NO. 11: BI L3300T03-PVC ITEM NO. 12: FC J60731 ITEM NO. 13: IN J41877 REPLACEMENT L9707300-000	1 CTION SCHA 1 EED 1 DOT V 1 JECTI 1 FUSE 1	2, 3 OR 4 VALVE ANY DIGIT RGE VALVE ANY DIGIT VALVE ANY DIGIT ALVE/STRAINER ANY DIGIT ION VALVE ANY DIGIT ION VALVE E+ SERIES AND E SERIES PUMPS WITH FUSE HOLDER A+, C, C+ AND E SERIES PUMPS

There is a KOPkit (rebuild kit) available for your pump that includes items 1, 2, 5, 7, 8, 9, 10 and a bleed valve o-ring

Model	L	Ρ	А	3	S	А	-	V	Т	Т	А	-	Х	Х	Х	
KOPkit Number				3				V	Т	Т	А					= K3VTTA

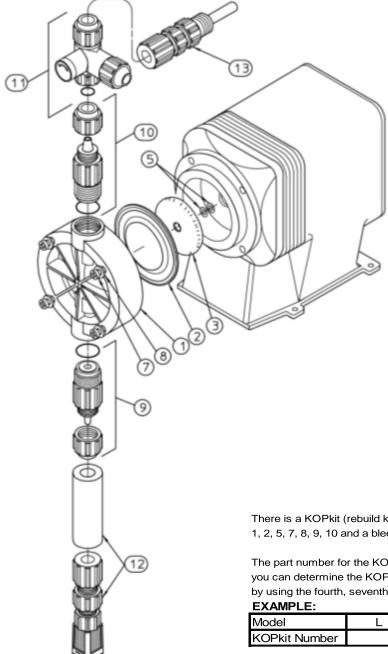
VTT1 WET END PARTS The following part numbers are the pump models with liquid end code VTT1 in the model EXAMPLE: LD54SA-VTT1-XXX

Use the fourth digit in the model number from your pump to identify the part numbers below

EXAMPLE MODEL:

Position	1	2	3	4	5	6	-	7	8	9	10	-	11	12	13
Model:	L	Ρ	D	4	Μ	А	-	V	V	Т	1	-	Х	Х	Х

For example the pump head (ITEM #1) for this pump would be: Part Number: L0200400-PVC



PART NUMBER	QTY	DIGIT IN POSITION NUMBER FOUR OF THE MODEL NUMBER
ITEM NO. 1: PU	MP HE	EAD (PVC)
L0200900-PVC	1	2
L0200300-PVC	1	3
L0200400-PVC	1	4
ITEM NO. 2: DIA	PHRA	GM
L0300900-THY	1	2
L0301000-THY	1	3
L0301100-THY	1	4
ITEM NO. 3: DE	FLEC	
L2100200-FPP	1	2
L2100300-FPP	1	3
L2100400-FPP	1	4
ITEM NO. 5: SH	M (0-2	2 REQUIRED)
L9901200-BRS	0-2	ANY DIGIT
		P HEAD SCREWS AND WASHERS 'S AND WASHERS)
L3900200-000	1	2, 3 OR 4
ITEM NO. 9: SU	CTION	VALVE
L3101VT1-PVC	1	ANY DIGIT
ITEM NO. 10: DI	SCHA	RGE VALVE
L3201VT1-PVC	1	ANY DIGIT
ITEM NO. 11: BL		
	EED	VALVE
L3300V01-PVC	1	ANY DIGIT
L3300V01-PVC	1	
L3300V01-PVC ITEM NO. 12: FC J60721	1 DOT V 1	ANY DIGIT ALVE/STRAINER ANY DIGIT
L3300V01-PVC ITEM NO. 12: FC	1 DOT V 1	ANY DIGIT ALVE/STRAINER ANY DIGIT
L3300V01-PVC ITEM NO. 12: FC J60721 ITEM NO. 13: IN J41760	1 OOT V 1 JECT 1	ANY DIGIT ALVE/STRAINER ANY DIGIT ION VALVE ANY DIGIT
L3300V01-PVC ITEM NO. 12: FC J60721 ITEM NO. 13: IN	1 OOT V 1 JECT 1	ANY DIGIT ALVE/STRAINER ANY DIGIT ION VALVE ANY DIGIT
L3300V01-PVC ITEM NO. 12: FC J60721 ITEM NO. 13: IN J41760	1 OOT V 1 JECT 1	ANY DIGIT ALVE/STRAINER ANY DIGIT ION VALVE ANY DIGIT
L3300V01-PVC ITEM NO. 12: FC J60721 ITEM NO. 13: IN J41760 REPLACEMENT	1 JECT 1 FUSE	ANY DIGIT ALVE/STRAINER ANY DIGIT ION VALVE ANY DIGIT S E+ SERIES AND E SERIES PUMPS
L3300V01-PVC ITEM NO. 12: FC J60721 ITEM NO. 13: IN J41760 REPLACEMENT L9707300-000	1 DOT V JECT 1 FUSE 1	ANY DIGIT ALVE/STRAINER ANY DIGIT ION VALVE ANY DIGIT S E+ SERIES AND E SERIES PUMPS WITH FUSE HOLDER A+, C, C+ AND E SERIES PUMPS

There is a KOPkit (rebuild kit) available for your pump that includes items 1, 2, 5, 7, 8, 9, 10 and a bleed valve o-ring

Model	LP	D	4	ΜА	-	V	V	Т	1	-	Х	Х	Х	
KOPkit Number			4			V	V	Т	1					= K4VV1

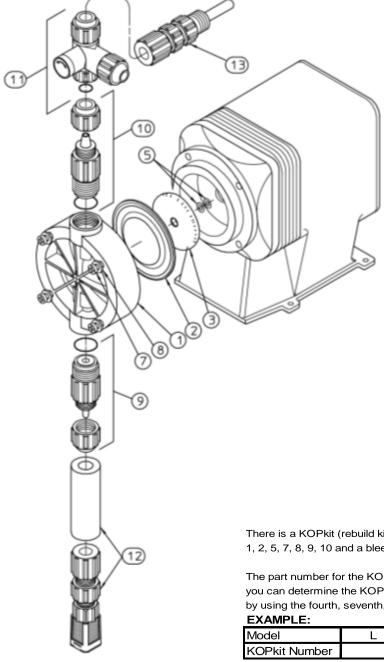
VTT3 WET END PARTS The following part numbers are the pump models with liquid end code VTT3 in the model EXAMPLE: LMG5TA-VTT3-XXX

Use the fourth digit in the model number from your pump to identify the part numbers below

EXAN	1PI F	MO	DFI ·

Position	1	2	3	4	5	6	-	7	8	9	10	-	11	12	13
Model:	L	Μ	G	5	Г	А	-	V	Т	Т	3	-	Х	Х	Х

For example the pump head (ITEM #1) for this pump would be: Part Number: L0200500-PVC



PART NUMBER	OTV	DIGIT IN POSITION NUMBER							
		FOUR OF THE MODEL NUMBER							
ITEM NO. 1: PUN	NP HE	EAD (PVC)							
L0200400-PVC	1	4							
L0200500-PVC	1	5							
L0200600-PVC	1	6							
ITEM NO. 2: DIA	PHRA	GM							
L0301100-THY	1	4							
L0301200-THY	1	5							
L0301300-THY	1	6							
ITEM NO. 3: DEF	FLEC	TION PLATE							
L2100400-FPP	1	4							
L2100500-FPP	1	5							
L2100600-FPP	1	6							
ITEM NO. 5: SHI	M (0-2	2 REQUIRED)							
L9901200-BRS	0-2	ANY DIGIT							
ITEM NO. 7 & 8:	PUM	P HEAD SCREWS AND WASHERS							
KIT (CONTAINS	BOLT	S AND WASHERS)							
L3900200-000	1 4								
L3900300-000	1	5 OR 6							
ITEM NO. 9: SUG		N VALVE							
L3101TT3-PVC	1	ANY DIGIT							
ITEM NO. 10: DI	SCHA	RGE VALVE							
L3201TT3-PVC	1	ANY DIGIT							
ITEM NO. 11: BL	EED	VALVE							
L3300T03-PVC	1	ANY DIGIT							
ITEM NO. 12: FC	οτ ν	ALVE/STRAINER							
J60731	1	ANY DIGIT							
ITEM NO. 13: IN	JECT	ION VALVE							
J41877	1	ANY DIGIT							
REPLACEMENT	FUSE	S							
L9707300-000	1	E+ SERIES AND E SERIES PUMPS WITH FUSE HOLDER							
L9711200-000	1	A+, C, C+ AND E SERIES PUMPS WITH PC BOARD MOUNTED FUSE							
L9704700-000	1	SERIES E-DC PUMPS							
L9700700-250	1 SERIES MP PUMP-CIRCUIT								

There is a KOPkit (rebuild kit) available for your pump that includes items 1, 2, 5, 7, 8, 9, 10 and a bleed valve o-ring

Model	L	M	G 5	Т	А	-	V	Т	Т	3	-	Х	Х	Х
KOPkit Number			5				V	Т	Т	3				

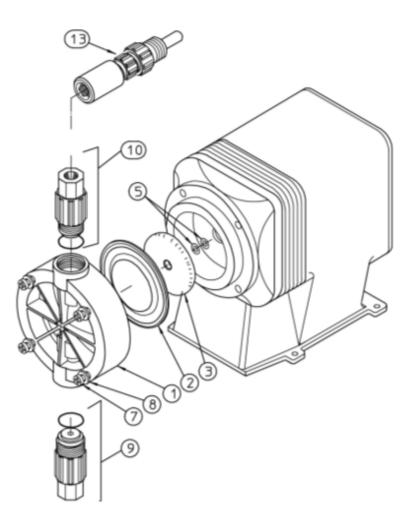
VTSK WET END PARTS

The following part numbers are the pump models with liquid end code VTSK in the model EXAMPLE: LVG4MA-VTSK-XXX

Use the fourth digit in the model number from your pump to identify the part numbers below

Position	1	2	3	4	5	6	-	7	8	9	10	-	11	12	13
Model:	L	V	G	4	Μ	А	-	V	Т	S	Κ	-	Х	Х	Х

For example the pump head (ITEM #1) for this pump would be: Part Number: L0200400-PVC



PART NUMBER		DIGIT IN POSITION NUMBER			
	QIY	FOUR OF THE MODEL NUMBER			
ITEM NO. 1: PU	MP HE	EAD (PVC)			
L0200400-PVC	1	4			
L0200500-PVC	1	5			
ITEM NO. 2: DIA	PHRA	GM			
L0301100-THY	1	4			
L0301200-THY	1	5			
ITEM NO. 3: DE	FLEC	TION PLATE			
L2100400-FPP	1	4			
L2100500-FPP	1	5			
ITEM NO. 5: SH	IM (0-2	2 REQUIRED)			
L9901200-BRS	0-2	ANY DIGIT			
ITEM NO. 7 & 8:	PUM	P HEAD SCREWS AND WASHERS			
KIT (CONTAINS	BOLT	S AND WASHERS)			
L3900200-000	1	4			
L3900300-000	1	5			
ITEM NO. 9: SU	CTION	N VALVE			
L3101TS7-PVC	1	ANY DIGIT			
ITEM NO. 10: DI	SCHA	RGE VALVE			
L3201TSK-PVC	1	ANY DIGIT			
ITEM NO. 11: BI	EED	VALVE			
NO BLEED VALVE					
ITEM NO. 12: FO	ν τος	ALVE/STRAINER			
NO FOOT VALVE /	STRAI	NER			
ITEM NO. 13: IN	JECT	ION VALVE			
J61485	1	ANY DIGIT			
REPLACEMENT	CEMENT FUSES				
L9707300-000	1	E+ SERIES AND E SERIES PUMPS WITH FUSE HOLDER			
L9711200-000	1	A+, C, C+ AND E SERIES PUMPS WITH PC BOARD MOUNTED FUSE			
L9704700-000	1	SERIES E-DC PUMPS			
L9700700-250	1	SERIES MP PUMP-CIRCUIT			

There is a KOPkit (rebuild kit) available for your pump that includes items 1, 2, 5, 7, 8, 9, 10 and a bleed valve o-ring

Model	L	V	G	4	Μ	А	-	V	Т	S	Κ	-	Х	Х	Х	
KOPkit Number				4				V	Т	S	Κ					= K4VTSK

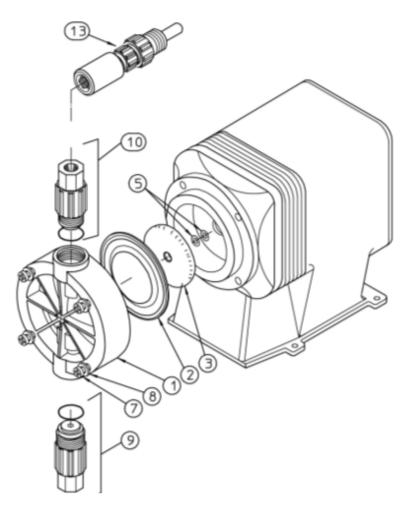
PTSK WET END PARTS The following part numbers are the pump models with liquid end code PTSK in the model EXAMPLE: LVG5SA-PTSK-XXX

Use the fourth digit in the model number from your pump to identify the part numbers below

EXAMPLE MODEL:

Model: LVG5SA-PTSK-XX>	Position	1	2	3	4	5	6	-	7	8	9	10	-	11	12	13
	Model:	L	V	G	5	S	А	-	Ρ	Т	S	Κ	-	Х	Х	Х

For example the pump head (ITEM #1) for this pump would be: Part Number: L0200500-FPP



	1	·							
PART NUMBER	QTY	DIGIT IN POSITION NUMBER FOUR OF THE MODEL NUMBER							
ITEM NO. 1: PUI	ИРН								
L0200400-FPP	1								
L0200400-FPP	1	5							
L0200300-FPP	1	7							
L0200700-PPL	1	8							
ITEM NO. 2: DIA		-							
L0301100-THY	1	4							
L0301200-THY	1	5							
L0301200-THY	1	7							
L0301400-THY	1	8							
ITEM NO. 3: DEI	•	÷							
L2100400-FPP	1	4							
L2100400-FPP	1	5							
L2100300-FPP	1	7							
NONE	1	8							
ITEM NO. 5: SHI	M (0-1	_							
L9901200-BRS	0-2	ANY DIGIT							
		P HEAD SCREWS AND WASHERS							
		'S AND WASHERS)							
L3900200-000	1	4							
L3900300-000	1	5 OR 7							
L3900600-000	1	8							
ITEM NO. 9: SUG	OITC	N VALVE							
L3101TS7-FPP	1	ANY DIGIT							
ITEM NO. 10: DI	SCHA	RGE VALVE							
L3201TSK-FPP	1	ANY DIGIT							
ITEM NO. 11: BL	EED	VALVE							
NO BLEED VALVE									
ITEM NO. 12: FC	ο το	ALVE/STRAINER							
NO FOOT VALVE /	STRAI	NER							
ITEM NO. 13: IN	JECT	ION VALVE							
J61486	1	ANY DIGIT							
REPLACEMENT	FUSE	S							
	1	E+ SERIES AND E SERIES PUMPS WITH FUSE HOLDER							
L9707300-000		WITH USE HOLDER							
L9707300-000 L9711200-000	1	A+, C, C+ AND E SERIES PUMPS WITH PC BOARD MOUNTED FUSE							
	1	A+, C, C+ AND E SERIES PUMPS							

There is a KOPkit (rebuild kit) available for your pump that includes items 1, 2, 5, 7, 8, 9, 10 and a bleed valve o-ring

Model LVG5SA-PTSK-XXX
KOPkit Number 5 PTSK

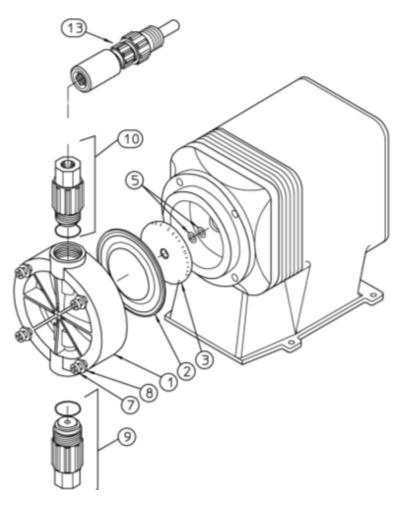
VTT5 WET END PARTS The following part numbers are the pump models with liquid end code VTT5 in the model EXAMPLE: LVB3MA-VTT5-XXX

Use the fourth digit in the model number from your pump to identify the part numbers below

EXAN		DEI
	-	DEI

EXAMPLE MOD	EL:														
Position	1	2	3	4	5	6	-	7	8	9	10	-	11	12	13
Model:	L	V	В	3	Μ	А	-	V	Т	Т	5	-	Х	Х	Х

For example the pump head (ITEM #1) for this pump would be: Part Number: L0200300-PVC



1												
PART NUMBER	QTY	DIGIT IN POSITION NUMBER FOUR OF THE MODEL NUMBER										
ITEM NO. 1: PUI	ИРН											
L0200300-PVC	1	3										
L0200400-PVC	1	4										
L0200500-PVC	1	5										
ITEM NO. 2: DIA	PHRA	AGM										
L0301000-THY	1	3										
L0301100-THY	1	4										
L0301200-THY	1	5										
ITEM NO. 3: DEI	-LEC	TION PLATE										
L2100300-FPP	1	3										
L2100400-FPP	1	4										
L2100500-FPP	1	5										
ITEM NO. 5: SHI	M (0-2	2 REQUIRED)										
L9901200-BRS	0-2	ANY DIGIT										
ITEM NO. 7 & 8:	PUM	P HEAD SCREWS AND WASHERS										
KIT (CONTAINS	KIT (CONTAINS BOLTS AND WASHERS)											
L3900200-000	1	3 OR 4										
L3900300-000	1	5										
ITEM NO. 9: SU												
L3101TT7-PVC	1	ANY DIGIT										
ITEM NO. 10: DI		-										
L3201TT5-PVC	1	ANY DIGIT										
ITEM NO. 11: BL	.EED	VALVE										
NO BLEED VALVE												
	-											
NO FOOT VALVE /	-											
ITEM NO. 13: IN												
		ANY DIGIT										
REPLACEMENT	FUSE											
L9707300-000	1	E+ SERIES AND E SERIES PUMPS WITH FUSE HOLDER										
L9711200-000	1	A+, C, C+ AND E SERIES PUMPS WITH PC BOARD MOUNTED FUSE										
L9704700-000	1	SERIES E-DC PUMPS										
L9700700-250	1	SERIES MP PUMP-CIRCUIT										

There is a KOPkit (rebuild kit) available for your pump that includes items 1, 2, 5, 7, 8, 9, 10 and a bleed valve o-ring

Model LVB3MA-VTT5-XX	Х
KOPkit Number 3 V T T 5	

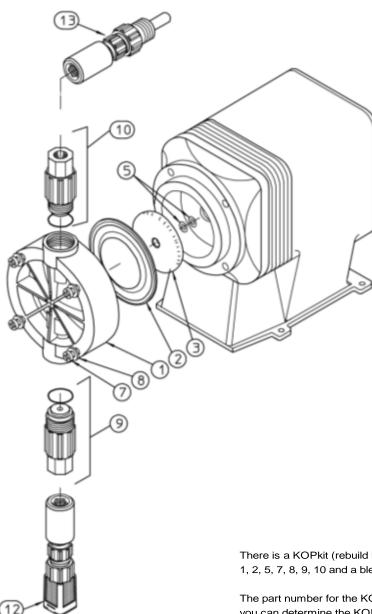
VTT4 WET END PARTS The following part numbers are the pump models with liquid end code VTT4 in the model EXAMPLE: LPH6MA-VTT4-XXX

Use the fourth digit in the model number from your pump to identify the part numbers below

EXAMPLE MODEL:

Position	1	2	3	4	5	6	-	7	8	9	10	-	11	12	13
Model:	L	Ρ	Н	6	Μ	А	-	V	Т	Т	4	-	Х	Х	Х

For example the pump head (ITEM #1) for this pump would be: Part Number: L0200600-FPP



PART NUMBER	QTY	DIGIT IN POSITION NUMBER FOUR OF THE MODEL NUMBER
ITEM NO. 1: PU	MP HE	
L0200400-PVC	1	4
L0200500-PVC	1	5
L0200600-PVC	1	6
ITEM NO. 2: DIA	PHRA	AGM
L0301100-THY	1	4
L0301200-THY	1	5
L0301300-THY	1	6
ITEM NO. 3: DE	FLEC	TION PLATE
L2100400-FPP	1	4
L2100500-FPP	1	5
L2100600-FPP	1	6
ITEM NO. 5: SH	IM (0-2	2 REQUIRED)
L9901200-BRS	0-2	ANY DIGIT
		P HEAD SCREWS AND WASHERS 'S AND WASHERS)
L3900200-000	1	4
L3900300-000	1	5 OR 6
ITEM NO. 9: SU	CTION	N VALVE
L3101TT4-PVC	1	ANY DIGIT
ITEM NO. 10: D	ISCHA	RGE VALVE
L3201TT4-PVC	1	ANY DIGIT
ITEM NO. 11: B	LEED	VALVE
NO BLEED VALVE		
ITEM NO. 12: F	оот и	ALVE/STRAINER
J60703	1	ANY DIGIT
ITEM NO. 13: IN	IJECT	ION VALVE
J41948	1	ANY DIGIT
REPLACEMENT	FUSE	S
L9707300-000	1	E+ SERIES AND E SERIES PUMPS WITH FUSE HOLDER
L9711200-000	1	A+, C, C+ AND E SERIES PUMPS WITH PC BOARD MOUNTED FUSE
L9704700-000	1	SERIES E-DC PUMPS
L9700700-250	1	SERIES MP PUMP-CIRCUIT

There is a KOPkit (rebuild kit) available for your pump that includes items 1, 2, 5, 7, 8, 9, 10 and a bleed valve o-ring

Model	L	Ρ	Н	6	Μ	А	-	V	Т	Т	4	-	Х	Х	Х	
KOPkit Number				6				V	Т	Т	4					= K6V

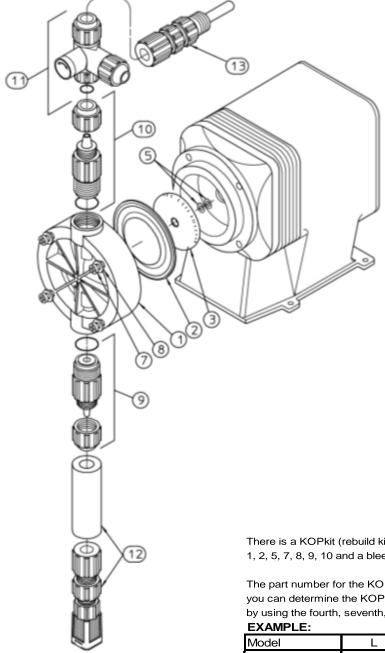
VTCJ WET END PARTS The following part numbers are the pump models with liquid end code VTCJ in the model EXAMPLE: LPK3SA-VTCJ-XXX

Use the fourth digit in the model number from your pump to identify the part numbers below

EXAMPLE MODEL:

Position	1	2	3	4	5	6	-	7	8	9	10	-	11	12	13
Model:	L	Ρ	Κ	3	S	А	-	V	Т	С	J	-	Х	Х	Х

For example the pump head (ITEM #1) for this pump would be: Part Number: L0200900-PVC



PART NUMBER	QTY	DIGIT IN POSITION NUMBER FOUR OF THE MODEL NUMBER
ITEM NO. 1: PU	MP HE	EAD (PVD)
L0200900-PVC	1	2
L0201000-PVC	1	3
L0200400-PVC	1	4
ITEM NO. 2: DIA	PHRA	AGM
L0300900-THY	1	2
L0301000-THY	1	3
L0301100-THY	1	4
ITEM NO. 3: DE	FLEC	TION PLATE
L2100200-FPP	1	2
L2100300-FPP	1	3
L2100400-FPP	1	4
ITEM NO. 5: SH	IM (0-2	2 REQUIRED)
L9901200-BRS	0-2	ANY DIGIT
		P HEAD SCREWS AND WASHERS
KIT (CONTAINS	BOLT	S AND WASHERS)
L3900200-000	1	2, 3 OR 4
	1	2, 3 OR 4
L3900200-000 ITEM NO. 9: SU L3101TCJ-PVC	1 CTION 1	2, 3 OR 4 N VALVE
L3900200-000	1 CTION 1	2, 3 OR 4 N VALVE
L3900200-000 ITEM NO. 9: SU L3101TCJ-PVC ITEM NO. 10: D L3201TCJ-PVC	1 CTION 1 ISCHA 1	2, 3 OR 4 N VALVE ANY DIGIT RGE VALVE ANY DIGIT
L3900200-000 ITEM NO. 9: SU L3101TCJ-PVC ITEM NO. 10: D	1 CTION 1 ISCHA 1	2, 3 OR 4 N VALVE ANY DIGIT RGE VALVE ANY DIGIT
L3900200-000 ITEM NO. 9: SU L3101TCJ-PVC ITEM NO. 10: D L3201TCJ-PVC ITEM NO. 11: B L3300T0J-PVC	1 CTION 1 ISCHA 1 LEED 1	2, 3 OR 4 N VALVE ANY DIGIT RGE VALVE ANY DIGIT VALVE ANY DIGIT
L3900200-000 ITEM NO. 9: SU L3101TCJ-PVC ITEM NO. 10: D L3201TCJ-PVC ITEM NO. 11: B L3300T0J-PVC	1 CTION 1 ISCHA 1 LEED 1	2, 3 OR 4 N VALVE ANY DIGIT RGE VALVE ANY DIGIT VALVE
L3900200-000 ITEM NO. 9: SU L3101TCJ-PVC ITEM NO. 10: D L3201TCJ-PVC ITEM NO. 11: B L3300T0J-PVC ITEM NO. 12: F0 J60716	1 CTION 1 ISCHA 1 LEED 1 OOT V 1	2, 3 OR 4 N VALVE ANY DIGIT RGE VALVE ANY DIGIT VALVE ANY DIGIT ANY DIGIT ANY DIGIT
L3900200-000 ITEM NO. 9: SU L3101TCJ-PVC ITEM NO. 10: D L3201TCJ-PVC ITEM NO. 11: B L3300T0J-PVC ITEM NO. 12: F	1 CTION 1 ISCHA 1 LEED 1 OOT V 1	2, 3 OR 4 N VALVE ANY DIGIT RGE VALVE ANY DIGIT VALVE ANY DIGIT ANY DIGIT ANY DIGIT
L3900200-000 ITEM NO. 9: SU L3101TCJ-PVC ITEM NO. 10: D L3201TCJ-PVC ITEM NO. 11: B L3300T0J-PVC ITEM NO. 12: F0 J60716 ITEM NO. 13: IN J41996	1 CTION 1 ISCHA ISCHA ISCHA ISCHA ISCHA ISCHA ISCHA ISCHA ISCHA	2, 3 OR 4 N VALVE ANY DIGIT RGE VALVE ANY DIGIT VALVE ANY DIGIT VALVE/STRAINER ANY DIGIT ION VALVE ANY DIGIT
L3900200-000 ITEM NO. 9: SU L3101TCJ-PVC ITEM NO. 10: D L3201TCJ-PVC ITEM NO. 11: B L3300T0J-PVC ITEM NO. 12: F0 J60716 ITEM NO. 13: IN	1 CTION 1 ISCHA ISCHA ISCHA ISCHA ISCHA ISCHA ISCHA ISCHA ISCHA	2, 3 OR 4 N VALVE ANY DIGIT RGE VALVE ANY DIGIT VALVE ANY DIGIT VALVE/STRAINER ANY DIGIT ION VALVE ANY DIGIT
L3900200-000 ITEM NO. 9: SU L3101TCJ-PVC ITEM NO. 10: D L3201TCJ-PVC ITEM NO. 11: B L3300T0J-PVC ITEM NO. 12: F0 J60716 ITEM NO. 13: IN J41996	1 CTION 1 ISCHA ISCHA ISCHA ISCHA ISCHA ISCHA ISCHA ISCHA ISCHA	2, 3 OR 4 N VALVE ANY DIGIT RGE VALVE ANY DIGIT VALVE ANY DIGIT VALVE/STRAINER ANY DIGIT ION VALVE ANY DIGIT
L3900200-000 ITEM NO. 9: SU L3101TCJ-PVC ITEM NO. 10: D L3201TCJ-PVC ITEM NO. 11: B L3300T0J-PVC ITEM NO. 12: F0 J60716 ITEM NO. 13: IN J41996 REPLACEMENT	1 CTION 1 ISCHA 1 LEED 1 DOT V 1 JJECT 1 FUSE	2, 3 OR 4 N VALVE ANY DIGIT RGE VALVE ANY DIGIT VALVE ANY DIGIT VALVE/STRAINER ANY DIGIT ION VALVE ANY DIGIT ES E+ SERIES AND E SERIES PUMPS
L3900200-000 ITEM NO. 9: SU L3101TCJ-PVC ITEM NO. 10: D L3201TCJ-PVC ITEM NO. 11: B L3300T0J-PVC ITEM NO. 12: F0 J60716 ITEM NO. 13: IN J41996 REPLACEMENT L9707300-000	1 CTION 1 ISCHA 1	2, 3 OR 4 N VALVE ANY DIGIT RGE VALVE ANY DIGIT VALVE ANY DIGIT VALVE ANY DIGIT ION VALVE ANY DIGIT E+ SERIES AND E SERIES PUMPS WITH FUSE HOLDER A+, C, C+ AND E SERIES PUMPS

There is a KOPkit (rebuild kit) available for your pump that includes items 1, 2, 5, 7, 8, 9, 10 and a bleed valve o-ring

Model	L	Ρ	Κ	3	S	А	-	V	Т	С	J	-	Х	Х	Х	J
KOPkit Number				3				V	Т	С	J					= K3VTCJ

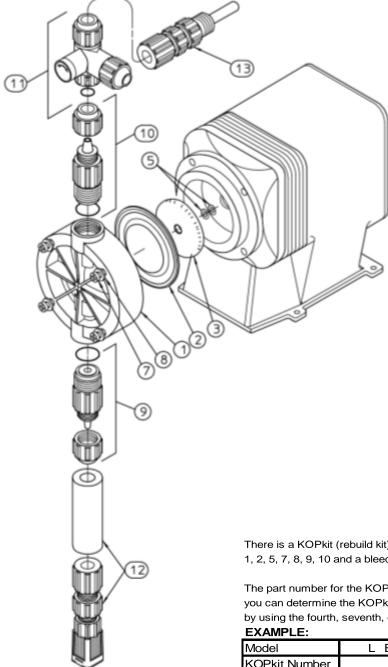
VTCA WET END PARTS The following part numbers are the pump models with liquid end code VTCA in the model EXAMPLE: LB64SA-VTCA-XXX

Use the fourth digit in the model number from your pump to identify the part numbers below

EXAMPLE MODEL:

Position	1	2	3	4	5	6	-	7	8	9	10	-	11	12	13
Model:	L	В	6	4	S	А	-	V	Т	С	Α	-	Х	Х	Х

For example the pump head (ITEM #1) for this pump would be: Part Number: L0200400-PVC



PART NUMBER Q ITEM NO. 1: PUMP L0200900-PVC L0200300-PVC L0200400-PVC ITEM NO. 2: DIAPH L0300900-THY L0301000-THY L0301100-THY ITEM NO. 3: DEFL L2100200-FPP L2100300-FPP L2100300-FPP L2100400-FPP	P HE 1 1 1 HRAA 1 1 1 1 1 1 1 1 1	FOUR OF THE MODEL NUMBER EAD (PVC) 2 3 4 GM 2 3 4 3 4
L0200900-PVC L0200300-PVC ITEM NO. 2: DIAPH L0300900-THY L0301000-THY ITEM NO. 3: DEFL L2100200-FPP L2100300-FPP	1 1 1 1 1 1 1 ECT 1 1 1	EAD (PVC) 2 3 4 GM 2 3 4 FION PLATE 2 3 5 5 5 5 5 5 5 5 5 5 5 5 5 5 5 5 5
L0200900-PVC L0200300-PVC ITEM NO. 2: DIAPH L0300900-THY L0301000-THY ITEM NO. 3: DEFL L2100200-FPP L2100300-FPP	1 1 1 1 1 1 1 ECT 1 1 1	2 3 4 GM 2 3 4 TION PLATE 2 3
L0200400-PVC ITEM NO. 2: DIAPH L0300900-THY L0301000-THY ITEM NO. 3: DEFL L2100200-FPP L2100300-FPP	1 1 1 1 EC1 1 1 1	4 GM 2 3 4 TION PLATE 2 3
ITEM NO. 2: DIAPH L0300900-THY L0301000-THY L0301100-THY ITEM NO. 3: DEFL L2100200-FPP L2100300-FPP	IRA 1 1 1 1 EC1 1 1 1 1 1 1 1 1 1 1 1 1 1 1 1 1 1 1	GM 2 3 4 TION PLATE 2 3
L0300900-THY L0301000-THY L0301100-THY ITEM NO. 3: DEFL L2100200-FPP L2100300-FPP	1 1 1 ECT 1 1 1	2 3 4 FION PLATE 2 3
L0301000-THY L0301100-THY ITEM NO. 3: DEFL L2100200-FPP L2100300-FPP	1 1 ECT 1 1 1	3 4 FION PLATE 2 3
L0301100-THY ITEM NO. 3: DEFL L2100200-FPP L2100300-FPP	1 ECT 1 1	4 FION PLATE 2 3
ITEM NO. 3: DEFL L2100200-FPP L2100300-FPP	ECT 1 1	2 3
L2100200-FPP L2100300-FPP	1 1 1	2 3
L2100300-FPP	1 1	3
	1	-
1 2100400 EPP		4
L2100400-FFF	(0-2	-
ITEM NO. 5: SHIM	1	2 REQUIRED)
L9901200-BRS (0-2	ANY DIGIT
		P HEAD SCREWS AND WASHERS
KIT (CONTAINS BO	OLT	S AND WASHERS)
L3900200-000	1	2, 3 OR 4
ITEM NO. 9: SUCT		VALVE
L3101TCA-PVC	1	ANY DIGIT
ITEM NO. 10: DISC	СНА	RGE VALVE
L3201TCA-PVC	1	ANY DIGIT
ITEM NO. 11: BLE	ED '	VALVE
L3300T03-PVC	1	ANY DIGIT
ITEM NO. 12: FOO	DT V	ALVE/STRAINER
J60728	1	ANY DIGIT
ITEM NO. 13: INJE	СТІ	ON VALVE
J41873	1	ANY DIGIT
REPLACEMENT FU	JSE	S
L9707300-000	1	E+ SERIES AND E SERIES PUMPS WITH FUSE HOLDER
L9711200-000	1	A+, C, C+ AND E SERIES PUMPS WITH PC BOARD MOUNTED FUSE
L9704700-000	1	SERIES E-DC PUMPS
L9700700-250	1	SERIES MP PUMP-CIRCUIT

There is a KOPkit (rebuild kit) available for your pump that includes items 1, 2, 5, 7, 8, 9, 10 and a bleed valve o-ring

Model	L	В	6	4	S	А	-	V	Т	С	А	-	Х	Х	Х	
KOPkit Number			_	4				V	Т	С	А					= K4VTCA

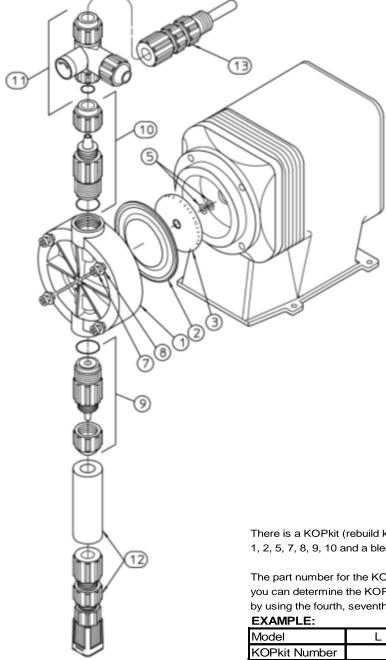
VVC1 WET END PARTS The following part numbers are the pump models with liquid end code VVC1 in the model EXAMPLE: LB64SA-VVC1-XXX

Use the fourth digit in the model number from your pump to identify the part numbers below

EXAMPLE MODEL:

Position	1	2	3	4	5	6	-	7	8	9	10	-	11	12	13
Model:	L	В	6	4	S	А	-	V	V	С	1	-	Х	Х	Х

For example the pump head (ITEM #1) for this pump would be: Part Number: L0200400-PVC



PART NUMBER	QTY	DIGIT IN POSITION NUMBER FOUR OF THE MODEL NUMBER
ITEM NO. 1: PUI	MP HE	EAD (PVC)
L0200900-PVC	1	2
L0200300-PVC	1	3
L0200400-PVC	1	4
ITEM NO. 2: DIA	PHRA	GM
L0300900-THY	1	2
L0301000-THY	1	3
L0301100-THY	1	4
ITEM NO. 3: DEI	FLEC	FION PLATE
L2100200-FPP	1	2
L2100300-FPP	1	3
L2100400-FPP	1	4
ITEM NO. 5: SHI	M (0-2	2 REQUIRED)
L9901200-BRS	0-2	ANY DIGIT
ITEM NO. 7 & 8: KIT (CONTAINS		P HEAD SCREWS AND WASHERS
	DOLI	S AND WASHERS)
L3900200-000	1	2, 3 OR 4
	1	2, 3 OR 4
L3900200-000 ITEM NO. 9: SU L3101VC1-PVC	1 CTION 1	2, 3 OR 4 N VALVE
L3900200-000	1 CTION 1	2, 3 OR 4 N VALVE
L3900200-000 ITEM NO. 9: SU L3101VC1-PVC	1 CTION 1	2, 3 OR 4 N VALVE
L3900200-000 ITEM NO. 9: SU L3101VC1-PVC ITEM NO. 10: DI	1 CTION 1 SCHA 1	2, 3 OR 4 N VALVE ANY DIGIT RGE VALVE ANY DIGIT
L3900200-000 ITEM NO. 9: SUG L3101VC1-PVC ITEM NO. 10: DI L3201VC1-PVC ITEM NO. 11: BL L3300V01-PVC	1 CTION 1 SCHA 1 EED 1	2, 3 OR 4 N VALVE ANY DIGIT RGE VALVE ANY DIGIT VALVE ANY DIGIT
L3900200-000 ITEM NO. 9: SUG L3101VC1-PVC ITEM NO. 10: DI L3201VC1-PVC ITEM NO. 11: BL L3300V01-PVC	1 CTION 1 SCHA 1 EED 1	2, 3 OR 4 N VALVE ANY DIGIT RGE VALVE ANY DIGIT VALVE
L3900200-000 ITEM NO. 9: SU(L3101VC1-PVC ITEM NO. 10: DI L3201VC1-PVC ITEM NO. 11: BL L3300V01-PVC ITEM NO. 12: FC J60718	1 CTION 1 SCHA 1 EED 1 DOT V 1	2, 3 OR 4 N VALVE ANY DIGIT RGE VALVE ANY DIGIT VALVE ANY DIGIT ALVE/STRAINER ANY DIGIT
L3900200-000 ITEM NO. 9: SU(L3101VC1-PVC ITEM NO. 10: DI L3201VC1-PVC ITEM NO. 11: BL L3300V01-PVC ITEM NO. 12: FC	1 CTION 1 SCHA 1 EED 1 DOT V 1	2, 3 OR 4 N VALVE ANY DIGIT RGE VALVE ANY DIGIT VALVE ANY DIGIT ALVE/STRAINER ANY DIGIT
L3900200-000 ITEM NO. 9: SU(L3101VC1-PVC ITEM NO. 10: DI L3201VC1-PVC ITEM NO. 11: BL L3300V01-PVC ITEM NO. 12: FC J60718	1 CTION 1 SCHA 1 EED 1 DOT V 1	2, 3 OR 4 N VALVE ANY DIGIT RGE VALVE ANY DIGIT VALVE ANY DIGIT ALVE/STRAINER ANY DIGIT
L3900200-000 ITEM NO. 9: SU(L3101VC1-PVC ITEM NO. 10: DI L3201VC1-PVC ITEM NO. 11: BL L3300V01-PVC ITEM NO. 12: FC J60718 ITEM NO. 13: IN	1 CTION 1 SCHA 1 EED 1 DOT V 1 JECT 1	2, 3 OR 4 N VALVE ANY DIGIT RGE VALVE ANY DIGIT VALVE ANY DIGIT ALVE/STRAINER ANY DIGIT ION VALVE ANY DIGIT
L3900200-000 ITEM NO. 9: SU(L3101VC1-PVC ITEM NO. 10: DI L3201VC1-PVC ITEM NO. 11: BL L3300V01-PVC ITEM NO. 12: FC J60718 ITEM NO. 13: IN J61237	1 CTION 1 SCHA 1 EED 1 DOT V 1 JECT 1	2, 3 OR 4 N VALVE ANY DIGIT RGE VALVE ANY DIGIT VALVE ANY DIGIT ALVE/STRAINER ANY DIGIT ION VALVE ANY DIGIT
L3900200-000 ITEM NO. 9: SUG L3101VC1-PVC ITEM NO. 10: DI L3201VC1-PVC ITEM NO. 11: BL L3300V01-PVC ITEM NO. 12: FC J60718 ITEM NO. 13: IN J61237 REPLACEMENT	1 SCHA 1 SCHA 1 SCHA 1 SCHA 1 JECT 1 JECT 1 FUSE	2, 3 OR 4 N VALVE ANY DIGIT RGE VALVE ANY DIGIT VALVE ANY DIGIT ALVE/STRAINER ANY DIGIT ION VALVE ANY DIGIT IS E+ SERIES AND E SERIES PUMPS
L3900200-000 ITEM NO. 9: SU(L3101VC1-PVC ITEM NO. 10: DI L3201VC1-PVC ITEM NO. 11: BL L3300V01-PVC ITEM NO. 12: FC J60718 ITEM NO. 13: IN J61237 REPLACEMENT L9707300-000	1 CTION 1 SCHA 1 EED 1 DOT V 1 JECT 1 FUSE 1	2, 3 OR 4 VALVE ANY DIGIT RGE VALVE ANY DIGIT VALVE ANY DIGIT ALVE/STRAINER ANY DIGIT ION VALVE ANY DIGIT ION VALVE E+ SERIES AND E SERIES PUMPS WITH FUSE HOLDER A+, C, C+ AND E SERIES PUMPS

There is a KOPkit (rebuild kit) available for your pump that includes items 1, 2, 5, 7, 8, 9, 10 and a bleed valve o-ring

Model	L	В	6	4	S	А	-	V	V	С	1	-	Х	Х	Х	
KOPkit Number				4				V	V	С	1					= K4VVC1

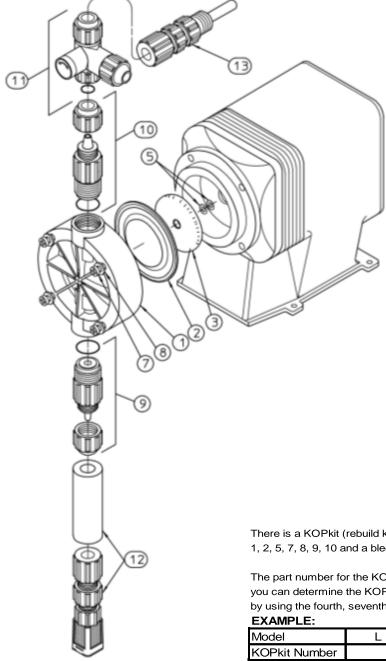
VVCA WET END PARTS The following part numbers are the pump models with liquid end code VVCA in the model EXAMPLE: LTB3SA-VVCA-XXX

Use the fourth digit in the model number from your pump to identify the part numbers below

EXAMPL	E 1	мог	
	!	VIOL	

Position	1	2	3	4	5	6	-	7	8	9	10	-	11	12	13
Model:	L	Т	В	3	S	А	-	V	V	С	А	-	Х	Х	Х

For example the pump head (ITEM #1) for this pump would be: Part Number: L0200300-PVC



PART NUMBER	QTY	DIGIT IN POSITION NUMBER FOUR OF THE MODEL NUMBER
ITEM NO. 1: PU	MP H	EAD (PVC)
L0200900-PVC	1	2
L0200300-PVC	1	3
L0200400-PVC	1	4
ITEM NO. 2: DIA	PHRA	ĞМ
L0300900-THY	1	2
L0301000-THY	1	3
L0301100-THY	1	4
ITEM NO. 3: DEF	FLEC	TION PLATE
L2100200-FPP	1	2
L2100300-FPP	1	3
L2100400-FPP	1	4
ITEM NO. 5: SHI	M (0-2	2 REQUIRED)
L9901200-BRS	0-2	ANY DIGIT
ITEM NO 7 & 8	PUM	P HEAD SCREWS AND WASHERS
	BOLT	S AND WASHERS)
	BOLT	2, 3 OR 4
KIT (CONTAINS	1	2, 3 OR 4
KIT (CONTAINS L3900200-000	1	2, 3 OR 4
KIT (CONTAINS L3900200-000 ITEM NO. 9: SUO	1 C TION 1	2, 3 OR 4 N VALVE ANY DIGIT
KIT (CONTAINS L3900200-000 ITEM NO. 9: SU(L3101VCA-PVC	1 C TION 1	2, 3 OR 4 N VALVE ANY DIGIT
KIT (CONTAINS L3900200-000 ITEM NO. 9: SUO L3101VCA-PVC ITEM NO. 10: DIS	1 CTION 1 SCHA 1	2, 3 OR 4 N VALVE ANY DIGIT RGE VALVE ANY DIGIT
KIT (CONTAINS L3900200-000 ITEM NO. 9: SU(L3101VCA-PVC ITEM NO. 10: DIS L3201VCA-PVC	1 CTION 1 SCHA 1	2, 3 OR 4 N VALVE ANY DIGIT RGE VALVE ANY DIGIT
KIT (CONTAINS L3900200-000 ITEM NO. 9: SUC L3101VCA-PVC ITEM NO. 10: DI L3201VCA-PVC ITEM NO. 11: BL L3300V03-PVC	1 CTION 1 SCHA 1 EED 1	2, 3 OR 4 N VALVE ANY DIGIT RGE VALVE ANY DIGIT VALVE
KIT (CONTAINS L3900200-000 ITEM NO. 9: SUC L3101VCA-PVC ITEM NO. 10: DI L3201VCA-PVC ITEM NO. 11: BL L3300V03-PVC	1 CTION 1 SCHA 1 EED 1	2, 3 OR 4 N VALVE ANY DIGIT RGE VALVE ANY DIGIT VALVE ANY DIGIT
KIT (CONTAINS L3900200-000 ITEM NO. 9: SUG L3101VCA-PVC ITEM NO. 10: DIS L3201VCA-PVC ITEM NO. 11: BL L3300V03-PVC ITEM NO. 12: FC	1 CTION 1 SCHA 1 EED 1 DOT V 1	2, 3 OR 4 N VALVE ANY DIGIT RGE VALVE ANY DIGIT VALVE ANY DIGIT ALVE/STRAINER ANY DIGIT
KIT (CONTAINS L3900200-000 ITEM NO. 9: SU(L3101VCA-PVC ITEM NO. 10: DI L3201VCA-PVC ITEM NO. 11: BL L3300V03-PVC ITEM NO. 12: FC J60730	1 CTION 1 SCHA 1 EED 1 DOT V 1	2, 3 OR 4 N VALVE ANY DIGIT RGE VALVE ANY DIGIT VALVE ANY DIGIT ALVE/STRAINER ANY DIGIT
KIT (CONTAINS L3900200-000 ITEM NO. 9: SUG L3101VCA-PVC ITEM NO. 10: DIS L3201VCA-PVC ITEM NO. 11: BL L3300V03-PVC ITEM NO. 12: FC J60730 ITEM NO. 13: IN	1 CTION 1 SCHA 1 EED 1 DOT V 1 JECT 1	2, 3 OR 4 N VALVE ANY DIGIT RGE VALVE ANY DIGIT VALVE ANY DIGIT ALVE/STRAINER ANY DIGIT ION VALVE ANY DIGIT
KIT (CONTAINS) L3900200-000 ITEM NO. 9: SUG L3101VCA-PVC ITEM NO. 10: DIS L3201VCA-PVC ITEM NO. 11: BL L3300V03-PVC ITEM NO. 12: FC J60730 ITEM NO. 13: IN J41714	1 CTION 1 SCHA 1 EED 1 DOT V 1 JECT 1	2, 3 OR 4 N VALVE ANY DIGIT RGE VALVE ANY DIGIT VALVE ANY DIGIT ALVE/STRAINER ANY DIGIT ION VALVE ANY DIGIT
KIT (CONTAINS L3900200-000 ITEM NO. 9: SUC L3101VCA-PVC ITEM NO. 10: DIS L3201VCA-PVC ITEM NO. 11: BL L3300V03-PVC ITEM NO. 12: FC J60730 ITEM NO. 13: IN J41714 REPLACEMENT	1 SCHA 1 EED 1 DOT V 1 JECT 1 FUSE	2, 3 OR 4 N VALVE ANY DIGIT RGE VALVE ANY DIGIT VALVE ANY DIGIT ALVE/STRAINER ANY DIGIT ION VALVE ANY DIGIT S E+ SERIES AND E SERIES PUMPS
KIT (CONTAINS L3900200-000 ITEM NO. 9: SUC L3101VCA-PVC ITEM NO. 10: DI L3201VCA-PVC ITEM NO. 11: BL L3300V03-PVC ITEM NO. 12: FC J60730 ITEM NO. 13: IN J41714 REPLACEMENT L9707300-000	1 CTION 1 SCHA 1 EED 1 DOT V 1 JECT 1 FUSE	2, 3 OR 4 N VALVE ANY DIGIT RGE VALVE ANY DIGIT VALVE ANY DIGIT ALVE/STRAINER ANY DIGIT ION VALVE ANY DIGIT ION VALVE E+ SERIES AND E SERIES PUMPS WITH FUSE HOLDER A+, C, C+ AND E SERIES PUMPS

There is a KOPkit (rebuild kit) available for your pump that includes items 1, 2, 5, 7, 8, 9, 10 and a bleed valve o-ring

Model	L	Т	В	3	S	А	-	V	V	С	А	-	Х	Х	Х	
KOPkit Number				3				V	V	С	А					= K3VVCA

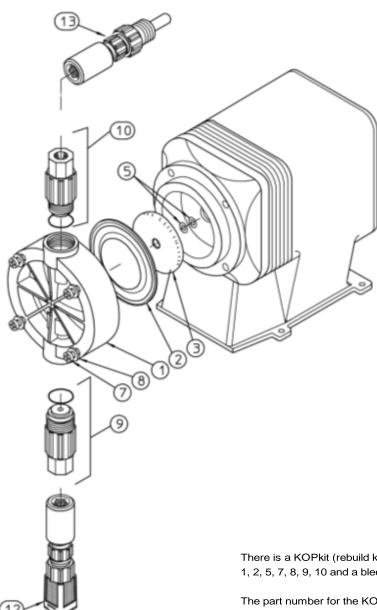
VVC2 WET END PARTS The following part numbers are the pump models with liquid end code VVC2 in the model EXAMPLE: LB64SA-VVC2-XXX

Use the fourth digit in the model number from your pump to identify the part numbers below

EXAMPLE MODEL:

Position	1	2	3	4	5	6	-	7	8	9	10	-	11	12	13
Model:	L	В	6	4	S	А	-	V	V	С	2	-	Х	Х	Х

For example the pump head (ITEM #1) for this pump would be: Part Number: L0200400-PVC



PART NUMBER	QTY	DIGIT IN POSITION NUMBER FOUR OF THE MODEL NUMBER
ITEM NO. 1: PUI	MP HE	EAD (PVC)
L0200900-PVC	1	2
L0200300-PVC	1	3
L0200400-PVC	1	4
ITEM NO. 2: DIA	PHRA	GM
L0300900-THY	1	2
L0301000-THY	1	3
L0301100-THY	1	4
ITEM NO. 3: DEI	FLEC	FION PLATE
L2100200-FPP	1	2
L2100300-FPP	1	3
L2100400-FPP	1	4
ITEM NO. 5: SHI	M (0-2	2 REQUIRED)
L9901200-BRS	0-2	ANY DIGIT
KIT (CONTAINS	BOLT	P HEAD SCREWS AND WASHERS S AND WASHERS)
L3900200-000	1	2, 3 OR 4
ITEM NO. 9: SU		
		ANY DIGIT
L3101VC2-PVC	1	
ITEM NO. 10: DI	SCHA	RGE VALVE
ITEM NO. 10: DI L3201VC2-PVC	SCHA	RGE VALVE ANY DIGIT
ITEM NO. 10: DI L3201VC2-PVC ITEM NO. 11: BL	SCHA	RGE VALVE ANY DIGIT
ITEM NO. 10: DI L3201VC2-PVC ITEM NO. 11: BL NO BLEED VALVE	SCHA 1 .EED	RGE VALVE ANY DIGIT VALVE
ITEM NO. 10: DI L3201VC2-PVC ITEM NO. 11: BL NO BLEED VALVE ITEM NO. 12: FC	SCHA 1 .EED	RGE VALVE ANY DIGIT VALVE ALVE/STRAINER
ITEM NO. 10: DI L3201VC2-PVC ITEM NO. 11: BL NO BLEED VALVE ITEM NO. 12: FC J60702	SCHA 1 EED OOT V	ANY DIGIT ANY DIGIT VALVE ALVE/STRAINER ANY DIGIT
ITEM NO. 10: DI L3201VC2-PVC ITEM NO. 11: BL NO BLEED VALVE ITEM NO. 12: FC J60702 ITEM NO. 13: IN	SCHA 1 EED OOT V	RGE VALVE ANY DIGIT VALVE ALVE/STRAINER ANY DIGIT ON VALVE
ITEM NO. 10: DI L3201VC2-PVC ITEM NO. 11: BL NO BLEED VALVE ITEM NO. 12: FC J60702 ITEM NO. 13: IN J41858	SCHA 1 EED OOT V 1 JECTI 1	RGE VALVE ANY DIGIT VALVE ANY DIGIT ANY DIGIT ON VALVE ANY DIGIT
ITEM NO. 10: DI L3201VC2-PVC ITEM NO. 11: BL NO BLEED VALVE ITEM NO. 12: FC J60702 ITEM NO. 13: IN	SCHA 1 EED OOT V 1 JECTI 1	RGE VALVE ANY DIGIT VALVE ANY DIGIT ANY DIGIT ON VALVE ANY DIGIT
ITEM NO. 10: DI L3201VC2-PVC ITEM NO. 11: BL NO BLEED VALVE ITEM NO. 12: FC J60702 ITEM NO. 13: IN J41858	SCHA 1 EED OOT V 1 JECTI 1	RGE VALVE ANY DIGIT VALVE ANY DIGIT ANY DIGIT ON VALVE ANY DIGIT
ITEM NO. 10: DI L3201VC2-PVC ITEM NO. 11: BL NO BLEED VALVE ITEM NO. 12: FC J60702 ITEM NO. 13: IN J41858 REPLACEMENT	SCHA 1 EED OOT V 1 JECT 1 FUSE	RGE VALVE ANY DIGIT VALVE ANY DIGIT ON VALVE ANY DIGIT S E+ SERIES AND E SERIES PUMPS
ITEM NO. 10: DI L3201VC2-PVC ITEM NO. 11: BL NO BLEED VALVE ITEM NO. 12: FC J60702 ITEM NO. 13: IN J41858 REPLACEMENT L9707300-000	SCHA 1 EED DOT V 1 JECT 1 FUSE 1	RGE VALVE ANY DIGIT VALVE ALVE/STRAINER ANY DIGIT ON VALVE ANY DIGIT S E+ SERIES AND E SERIES PUMPS WITH FUSE HOLDER A+, C, C+ AND E SERIES PUMPS

There is a KOPkit (rebuild kit) available for your pump that includes items 1, 2, 5, 7, 8, 9, 10 and a bleed valve o-ring

Model	L	В	6	4	S	А	-	V	V	С	2	-	Х	Х	Х	
KOPkit Number				4				V	V	С	2					= K4VVC2

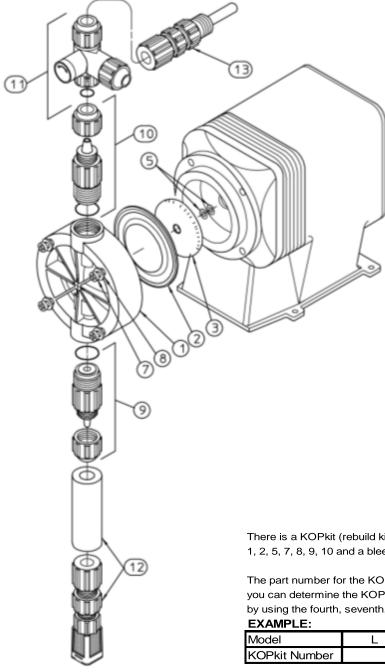
VVC3 WET END PARTS The following part numbers are the pump models with liquid end code VVC3 in the model EXAMPLE: LPH6SA-VVC3-XXX

Use the fourth digit in the model number from your pump to identify the part numbers below

EXAMPI	E MODEL:

Position	1	2	3	4	5	6	-	7	8	9	10	-	11	12	13
Model:	L	Ρ	Н	6	S	Α	-	V	V	С	3	-	Х	Х	Х

For example the pump head (ITEM #1) for this pump would be: Part Number: L0200600-PVC



PART NUMBER	QTY	DIGIT IN POSITION NUMBER FOUR OF THE MODEL NUMBER
ITEM NO. 1: PUI	MP HE	EAD (PVC)
L0200400-PVC	1	4
L0200500-PVC	1	5
L0200600-PVC	1	6
ITEM NO. 2: DIA	PHRA	GM
L0301100-THY	1	4
L0301200-THY	1	5
L0301300-THY	1	6
ITEM NO. 3: DEI	FLEC	TION PLATE
L2100400-FPP	1	4
L2100500-FPP	1	5
	1	6
ITEM NO. 5: SHI	M (0-2	2 REQUIRED)
L9901200-BRS	0-2	ANY DIGIT
KIT (CONTAINS	BOLT	P HEAD SCREWS AND WASHERS S AND WASHERS)
L3900200-000	1	4
L3900300-000	1	5 OR 6
ITEM NO. 9: SU		
L3101VC3-PVC	1	ANY DIGIT
ITEM NO. 10: DI	r	
L3201VC3-PVC	1	ANY DIGIT
ITEM NO. 11: BL	r	
L3300V03-PVC		
	-	
J60730		
		-
J41714 REPLACEMENT		ANY DIGIT
REPLACEMIENT	FUSE	
L9707300-000	1	E+ SERIES AND E SERIES PUMPS WITH FUSE HOLDER
L9711200-000	1	A+, C, C+ AND E SERIES PUMPS WITH PC BOARD MOUNTED FUSE
L9704700-000	1	SERIES E-DC PUMPS
L9700700-250	1	SERIES MP PUMP-CIRCUIT

There is a KOPkit (rebuild kit) available for your pump that includes items 1, 2, 5, 7, 8, 9, 10 and a bleed valve o-ring

					_
Model	LPI	H 6 S A	- V V C 3	- X X X	
KOPkit Number		6	V V C 3		= K6VVC3

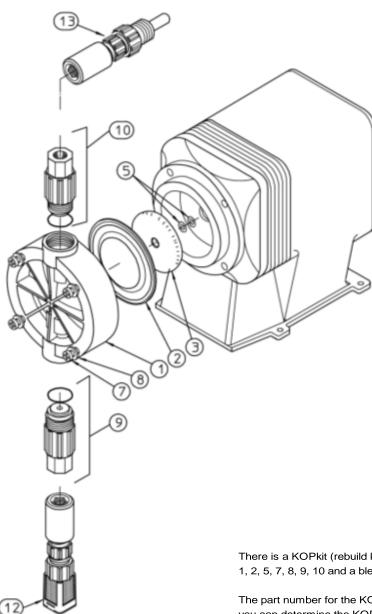
VVC4 WET END PARTS The following part numbers are the pump models with liquid end code VVC4 in the model EXAMPLE: LPH6SA-VVC4-XXX

Use the fourth digit in the model number from your pump to identify the part numbers below

EXAMPLE MODEL:

Position	1	2	3	4	5	6	-	7	8	9	10	-	11	12	13
Model:	L	Ρ	Н	6	S	А	-	V	V	С	4	-	Х	Х	Х

For example the pump head (ITEM #1) for this pump would be: Part Number: L0200600-FPP



PART NUMBER	QTY	DIGIT IN POSITION NUMBER FOUR OF THE MODEL NUMBER
ITEM NO. 1: PUI	MP HE	EAD (PVC)
L0200400-PVC	1	4
L0200500-PVC	1	5
L0200600-PVC	1	6
ITEM NO. 2: DIA	PHRA	AGM
L0301100-THY	1	4
L0301200-THY	1	5
L0301300-THY	1	6
ITEM NO. 3: DEI	FLEC	TION PLATE
L2100400-FPP	1	4
L2100500-FPP	1	5
L2100600-FPP	1	6
ITEM NO. 5: SHI	M (0-2	2 REQUIRED)
L9901200-BRS	0-2	ANY DIGIT
		P HEAD SCREWS AND WASHERS S AND WASHERS)
L3900300-000	1	5 OR 6
ITEM NO. 9: SU		
L3101VC4-PVC	1	ANY DIGIT
ITEM NO. 10: DI		
L3201VC4-PVC	1	ANY DIGIT
ITEM NO. 11: BL	EED	VALVE
NO BLEED VALVE		
ITEM NO. 12: FC	ο το	ALVE/STRAINER
J60702	1	ANY DIGIT
ITEM NO. 13: IN	JECT	ION VALVE
J41858	1	ANY DIGIT
REPLACEMENT	FUSE	S
L9707300-000	1	E+ SERIES AND E SERIES PUMPS WITH FUSE HOLDER
L9711200-000	1	A+, C, C+ AND E SERIES PUMPS WITH PC BOARD MOUNTED FUSE
L9704700-000	1	SERIES E-DC PUMPS
L9700700-250	1	SERIES MP PUMP-CIRCUIT

There is a KOPkit (rebuild kit) available for your pump that includes items 1, 2, 5, 7, 8, 9, 10 and a bleed valve o-ring

					_
Model	LPH	6 S A	V V C 4	- X X X	
KOPkit Number		6	V V C 4		= K6VVC4

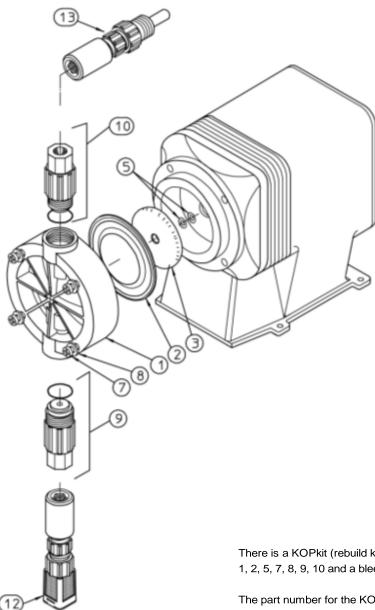
VVS4 WET END PARTS The following part numbers are the pump models with liquid end code VVS4 in the model EXAMPLE: LPH6SA-VVS4-XXX

Use the fourth digit in the model number from your pump to identify the part numbers below

EΧ	AMPLE MOD	EL:			
			~	~	

Position	1	2	3	4	5	6	-	7	8	9	10	-	11	12	13
Model:	L	Ρ	Н	6	S	А	-	V	V	S	4	-	Х	Х	Х

For example the pump head (ITEM #1) for this pump would be: Part Number: L0200600-FPP



PART NUMBER	QTY	DIGIT IN POSITION NUMBER FOUR OF THE MODEL NUMBER
ITEM NO. 1: PUI	MP HE	EAD (PVC)
L0200500-PVC	1	5
L0200600-PVC	1	6
ITEM NO. 2: DIA	PHRA	GM
L0301200-THY	1	5
L0301300-THY	1	6
ITEM NO. 3: DEI	FLEC	FION PLATE
L2100500-FPP	1	5
L2100600-FPP	1	6
ITEM NO. 5: SHI	M (0-2	2 REQUIRED)
L9901200-BRS	0-2	ANY DIGIT
		P HEAD SCREWS AND WASHERS
KIT (CONTAINS	BOLT	S AND WASHERS)
L3900300-000	1	5 OR 6
ITEM NO. 9: SU	OITC	N VALVE
L3101VS4-PVC	1	ANY DIGIT
ITEM NO. 10: DI	SCHA	RGE VALVE
L3201VS4-PVC	1	ANY DIGIT
ITEM NO. 11: BL	EED	VALVE
NO BLEED VALVE		
ITEM NO. 12: FC	от и	ALVE/STRAINER
J60708	1	ANY DIGIT
ITEM NO. 13: IN	JECT	ION VALVE
J61014	1	ANY DIGIT
REPLACEMENT	FUSE	S
L9707300-000	1	E+ SERIES AND E SERIES PUMPS WITH FUSE HOLDER
L9711200-000	1	A+, C, C+ AND E SERIES PUMPS WITH PC BOARD MOUNTED FUSE
L9704700-000	1	SERIES E-DC PUMPS
L9700700-250	1	SERIES MP PUMP-CIRCUIT

There is a KOPkit (rebuild kit) available for your pump that includes items 1, 2, 5, 7, 8, 9, 10 and a bleed valve o-ring

Model LPH 6 SA - VVS 4 - XXX
KOPkit Number 6 V V S 4

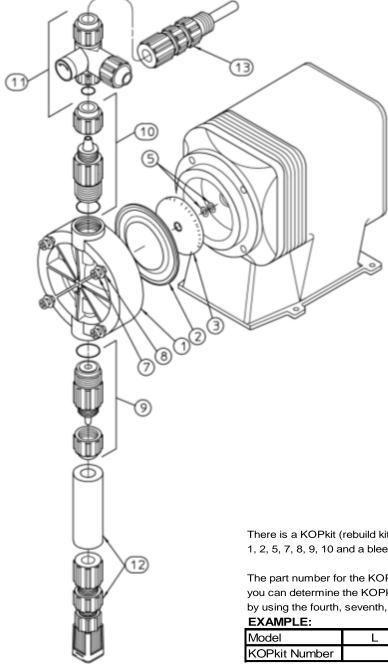
WTC1 WET END PARTS The following part numbers are the pump models with liquid end code WTC1 in the model EXAMPLE: LPK2SA-WTC1-XXX

Use the fourth digit in the model number from your pump to identify the part numbers below

EXAMPLE MODEL:

Position	1	2	3	4	5	6	-	7	8	9	10	-	11	12	13
Model:	L	Ρ	Κ	2	S	А	-	W	Т	С	1	-	Х	Х	Х

For example the pump head (ITEM #1) for this pump would be: Part Number: L0202400-HPV



PART NUMBER	QTY	DIGIT IN POSITION NUMBER FOUR OF THE MODEL NUMBER
ITEM NO. 1: PUI	MP HE	EAD (PVC)
L0202400-HPV	1	2
L0202500-HPV	1	3
L0200400-HPV	1	4
ITEM NO. 2: DIA	PHRA	GM
L0300900-THY	1	2
L0301000-THY	1	3
L0301100-THY	1	4
ITEM NO. 3: DEF	-LEC	TION PLATE
L2100200-FPP	1	2
L2100300-FPP	1	3
L2100400-FPP	1	4
ITEM NO. 5: SHI	M (0-2	2 REQUIRED)
L9901200-BRS	0-2	ANY DIGIT
		P HEAD SCREWS AND WASHERS S AND WASHERS)
L3900200-000	1	2, 3 OR 4
ITEM NO. 9: SUG	OITC	N VALVE
L3101TC1-HPV	1	ANY DIGIT
ITEM NO. 10: DI	SCHA	RGE VALVE
L3201TC1-HPV	1	ANY DIGIT
ITEM NO. 11: BL	EED	VALVE
L3300T01-PVC	1	ANY DIGIT
ITEM NO. 12: FC	от и	ALVE/STRAINER
J60716	1	ANY DIGIT
ITEM NO. 13: IN	JECT	ION VALVE
J41996	1	ANY DIGIT
REPLACEMENT	FUSE	S
L9707300-000	1	E+ SERIES AND E SERIES PUMPS WITH FUSE HOLDER
L9711200-000	1	A+, C, C+ AND E SERIES PUMPS WITH PC BOARD MOUNTED FUSE
L9704700-000	1	SERIES E-DC PUMPS
L9700700-250	1	SERIES MP PUMP-CIRCUIT
L9700700-250	1	SERIES MP PUMP-CIRCUI

There is a KOPkit (rebuild kit) available for your pump that includes items 1, 2, 5, 7, 8, 9, 10 and a bleed valve o-ring

										_
Model	LΡ	K 2	SΑ	- W T C	1	-	Х	Х	Х	
KOPkit Number		2		WTC	1					= K2WTC1

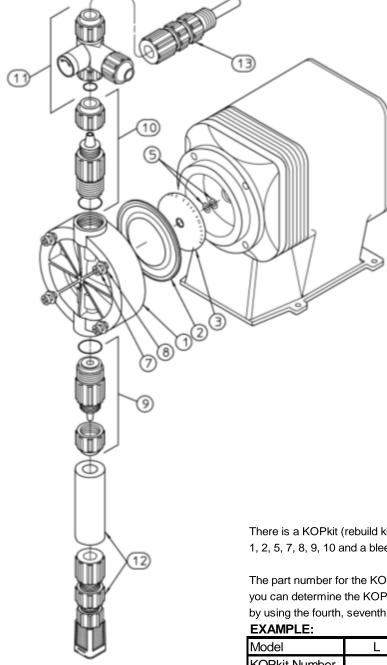
WTCH WET END PARTS The following part numbers are the pump models with liquid end code WTCH in the model EXAMPLE: LMH7TA-WTCH-XXX

Use the fourth digit in the model number from your pump to identify the part numbers below

EXAMPLE MODEL:

Position	1	2	3	4	5	6	-	7	8	9	10	-	11	12	13
Model:	L	М	Н	7	Т	А	-	W	Т	С	Н	-	Х	Х	Х

For example the pump head (ITEM #1) for this pump would be: Part Number: L0200700-HPV



PART NUMBER	QTY	DIGIT IN POSITION NUMBER FOUR OF THE MODEL NUMBER
ITEM NO. 1: PUI	MP HE	EAD (PVC)
L0200700-HPV	1	7
ITEM NO. 2: DIA	PHRA	GM
L0301400-THY	1	7
ITEM NO. 3: DEI	FLEC	TION PLATE
L2100200-FPP	1	7
ITEM NO. 5: SHI	M (0-2	2 REQUIRED)
L9901200-BRS	0-2	ANY DIGIT
		P HEAD SCREWS AND WASHERS
_ `	BOLT	S AND WASHERS)
L3900200-000	1	7
ITEM NO. 9: SU	CTION	N VALVE
L3101TCH-HPV	1	ANY DIGIT
ITEM NO. 10: DI	SCHA	RGE VALVE
L3201TCH-HPV	1	ANY DIGIT
ITEM NO. 11: BL	EED	VALVE
L3300T01-PVC	1	ANY DIGIT
ITEM NO. 12: FC	от и	ALVE/STRAINER
J60716	1	ANY DIGIT
ITEM NO. 13: IN	JECT	ON VALVE
J41996	1	ANY DIGIT
REPLACEMENT	FUSE	S
L9707300-000	1	E+ SERIES AND E SERIES PUMPS WITH FUSE HOLDER
L9711200-000	1	A+, C, C+ AND E SERIES PUMPS WITH PC BOARD MOUNTED FUSE
L9704700-000	1	SERIES E-DC PUMPS
L9700700-250	1	SERIES MP PUMP-CIRCUIT

There is a KOPkit (rebuild kit) available for your pump that includes items 1, 2, 5, 7, 8, 9, 10 and a bleed valve o-ring

Model	LM	Η 7	ΤА	-	W	Т	С	Н	-	Х	Х	Х	
KOPkit Number		7			W	Т	С	Н					= K7WTCH

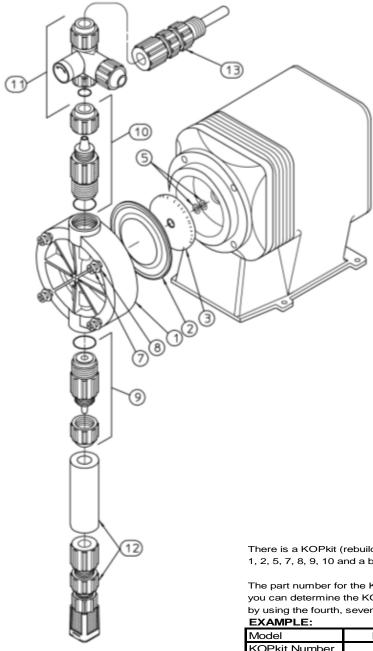
VVT1 WET END PARTS The following part numbers are the pump models with liquid end code VVT1 in the model EXAMPLE: LPD4MA-VVT1-XXX

Use the fourth digit in the model number from your pump to identify the part numbers below

EXAMPLE MOD	EL:						
Position		1	2	2	4	Б	6

Position	1	2	3	4	5	6	-	7	8	9	10	-	11	12	13
Model:	L	Ρ	D	4	Μ	А	-	V	V	Т	1	-	Х	Х	Х

For example the pump head (ITEM #1) for this pump would be: Part Number: L0200400-PVC



PART NUMBER	QTY	DIGIT IN POSITION NUMBER FOUR OF THE MODEL NUMBER
ITEM NO. 1: PU	MP HI	EAD (PVC)
L0200900-PVC	1	2
L0200300-PVC	1	3
L0200400-PVC	1	4
ITEM NO. 2: DIA	PHRA	AGM
L0300900-THY	1	2
L0301000-THY	1	3
L0301100-THY	1	4
ITEM NO. 3: DE	FLEC	TION PLATE
L2100200-FPP	1	2
L2100300-FPP	1	3
L2100400-FPP	1	4
ITEM NO. 5: SH	IM (0-2	2 REQUIRED)
L9901200-BRS	0-2	ANY DIGIT
KIT (CONTAINS	BOLT	P HEAD SCREWS AND WASHERS S AND WASHERS)
KIT (CONTAINS L3900200-000	BOLT 1	2, 3 OR 4
KIT (CONTAINS L3900200-000 ITEM NO. 9: SU	BOLT 1 CTION	S AND WASHERS) 2, 3 OR 4 N VALVE
KIT (CONTAINS L3900200-000 ITEM NO. 9: SU L3101VT1-PVC	BOLT 1 CTION 1	S AND WASHERS) 2, 3 OR 4 N VALVE ANY DIGIT
KIT (CONTAINS L3900200-000 ITEM NO. 9: SU L3101VT1-PVC ITEM NO. 10: DI	BOLT 1 CTION 1 SCHA	S AND WASHERS) 2, 3 OR 4 N VALVE ANY DIGIT RGE VALVE
KIT (CONTAINS L3900200-000 ITEM NO. 9: SU L3101VT1-PVC ITEM NO. 10: DI L3201VT1-PVC	BOLT 1 CTION 1 SCHA 1	S AND WASHERS) 2, 3 OR 4 N VALVE ANY DIGIT RGE VALVE ANY DIGIT
KIT (CONTAINS L3900200-000 ITEM NO. 9: SU L3101VT1-PVC ITEM NO. 10: DI L3201VT1-PVC ITEM NO. 11: BI	BOLT 1 CTION 1 SCHA 1 LEED	S AND WASHERS) 2, 3 OR 4 VALVE ANY DIGIT RGE VALVE ANY DIGIT VALVE
KIT (CONTAINS L3900200-000 ITEM NO. 9: SU L3101VT1-PVC ITEM NO. 10: DI L3201VT1-PVC ITEM NO. 11: BI L3300V01-PVC	BOLT 1 CTION 1 SCHA 1 LEED 1	S AND WASHERS) 2, 3 OR 4 VALVE ANY DIGIT RGE VALVE ANY DIGIT VALVE ANY DIGIT
KIT (CONTAINS L3900200-000 ITEM NO. 9: SU L3101VT1-PVC ITEM NO. 10: DI L3201VT1-PVC ITEM NO. 11: BI L3300V01-PVC ITEM NO. 12: FG	BOLT 1 CTION SCHA 1 LEED 1 DOT V	S AND WASHERS) 2, 3 OR 4 VALVE ANY DIGIT RGE VALVE ANY DIGIT VALVE ANY DIGIT ANY DIGIT ANY DIGIT ANY DIGIT
KIT (CONTAINS L3900200-000 ITEM NO. 9: SU L3101VT1-PVC ITEM NO. 10: DI L3201VT1-PVC ITEM NO. 11: BI L3300V01-PVC ITEM NO. 12: FG J60721	BOLT 1 CTION SCHA 1 LEED 1 DOT V 1	S AND WASHERS) 2, 3 OR 4 VALVE ANY DIGIT RGE VALVE ANY DIGIT VALVE ANY DIGIT ANY DIGIT ANY DIGIT ANY DIGIT
KIT (CONTAINS L3900200-000 ITEM NO. 9: SU L3101VT1-PVC ITEM NO. 10: DI L3201VT1-PVC ITEM NO. 11: BI L3300V01-PVC ITEM NO. 12: FC J60721 ITEM NO. 13: IN	BOLT 1 CTION 1 SCHA 1 LEED 1 DOT V 1 JECT	S AND WASHERS) 2, 3 OR 4 VALVE ANY DIGIT RGE VALVE ANY DIGIT VALVE ANY DIGIT ANY DIGIT ION VALVE
KIT (CONTAINS L3900200-000 ITEM NO. 9: SU L3101VT1-PVC ITEM NO. 10: DI L3201VT1-PVC ITEM NO. 11: BI L3300V01-PVC ITEM NO. 12: FC J60721 ITEM NO. 13: IN 41760	BOLT 1 CTION 1 SCHA 1 SCHA 1 SCHA 1 SCHA 1 SCHA 1 SCHA 1 JECT 1 JECT 1	S AND WASHERS) 2, 3 OR 4 VALVE ANY DIGIT RGE VALVE ANY DIGIT VALVE ANY DIGIT VALVE ANY DIGIT ION VALVE ANY DIGIT
KIT (CONTAINS L3900200-000 ITEM NO. 9: SU L3101VT1-PVC ITEM NO. 10: DI L3201VT1-PVC ITEM NO. 11: BI L3300V01-PVC ITEM NO. 12: FC J60721 ITEM NO. 13: IN	BOLT 1 CTION 1 SCHA 1 SCHA 1 SCHA 1 SCHA 1 SCHA 1 SCHA 1 JECT 1 JECT 1	S AND WASHERS)
KIT (CONTAINS L3900200-000 ITEM NO. 9: SU L3101VT1-PVC ITEM NO. 10: DI L3201VT1-PVC ITEM NO. 11: BI L3300V01-PVC ITEM NO. 12: FC J60721 ITEM NO. 13: IN 41760	BOLT 1 CTION 1 SCHA 1 SCHA 1 SCHA 1 SCHA 1 SCHA 1 SCHA 1 JECT 1 JECT 1	S AND WASHERS) 2, 3 OR 4 VALVE ANY DIGIT RGE VALVE ANY DIGIT VALVE ANY DIGIT VALVE ANY DIGIT ION VALVE ANY DIGIT
KIT (CONTAINS L3900200-000 ITEM NO. 9: SU L3101VT1-PVC ITEM NO. 10: DI L3201VT1-PVC ITEM NO. 11: BI L3300V01-PVC ITEM NO. 12: FC J60721 ITEM NO. 13: IN 41760 REPLACEMENT	BOLT CTION 1 SCHA 1 LEED 1 DOT V 1 JECT 1 FUSE	S AND WASHERS) 2, 3 OR 4 VALVE ANY DIGIT RGE VALVE ANY DIGIT VALVE ANY DIGIT ANY DIGIT ION VALVE ANY DIGIT ES E+ SERIES AND E SERIES PUMPS
KIT (CONTAINS L3900200-000 ITEM NO. 9: SU L3101VT1-PVC ITEM NO. 10: DI L3201VT1-PVC ITEM NO. 11: BI L3300V01-PVC ITEM NO. 12: FC J60721 ITEM NO. 13: IN 41760 REPLACEMENT L9707300-000	BOLT 1 CTION SCHA 1 JECT 1 FUSE 1	S AND WASHERS) 2, 3 OR 4 VALVE ANY DIGIT RGE VALVE ANY DIGIT VALVE ANY DIGIT ANY DIGIT ION VALVE EXTRAINER EXTRAINER EXTRAINER EXTRAINER ANY DIGIT S EXTRAINER EXTRAINER ANY DIGIT ANY DIGIT ANY DIGIT ANY DIGIT ANY DIGIT ANY DIGIT ANY DIGIT ANY DIGIT ANY DIGIT ANY DIGIT ANY DIGIT ANY DIGIT ANY DIGIT ANY DIGIT ANY DIGIT ANY DIGIT ANY

There is a KOPkit (rebuild kit) available for your pump that includes items 1, 2, 5, 7, 8, 9, 10 and a bleed valve o-ring

Model	LPD	4 M A -	V V T 1	- X X X	
KOPkit Number		4	V V T 1		= K4VVT1

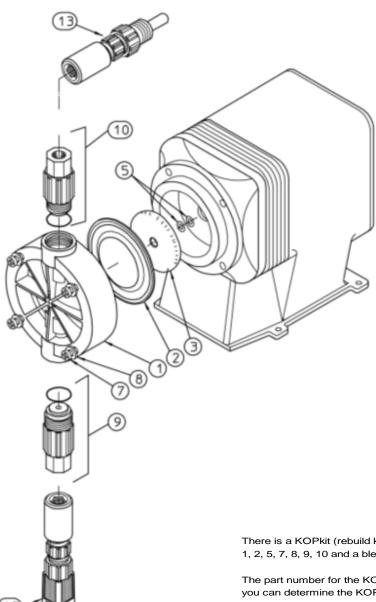
VVT2 WET END PARTS The following part numbers are the pump models with liquid end code VVT2 in the model EXAMPLE: LPB3EA-VVT2-XXX

Use the fourth digit in the model number from your pump to identify the part numbers below

EXAMF		MO		
	'LC		VEL:	

Position	1	2	3	4	5	6	-	7	8	9	10	-	11	12	13
Model:	L	Ρ	В	3	Е	Α	-	V	V	Т	2	-	Х	Х	Х

For example the pump head (ITEM #1) for this pump would be: Part Number: L0200300-PVC



PART NUMBER	QTY	DIGIT IN POSITION NUMBER
ITEM NO. 1: PUI		FOUR OF THE MODEL NUMBER
L0200300-PVC		3
L0200300-PVC	1	4
ITEM NO. 2: DIA	· ·	•
L0301000-THY	1	3
L0301100-THY	1	4
ITEM NO. 3: DEI		
L2100300-FPP	1	3
L2100400-FPP	1	4
ITEM NO. 5: SHI	M (0-2	2 REQUIRED)
L9901200-BRS	0-2	ANY DIGIT
		P HEAD SCREWS AND WASHERS
		'S AND WASHERS)
L3900200-000	1	3 OR 4
ITEM NO. 9: SUG		N VALVE
L3101VT2-PVC	1	ANY DIGIT
ITEM NO. 10: DI	SCHA	RGE VALVE
L3201VT2-PVC	1	ANY DIGIT
ITEM NO. 11: BL	EED	VALVE
NO BLEED VALVE		
ITEM NO. 12: FC	οτ ν	ALVE/STRAINER
J60705	1	ANY DIGIT
ITEM NO. 13: IN	JECT	ION VALVE
J41915	1	ANY DIGIT
REPLACEMENT	FUSE	S
L9707300-000	1	E+ SERIES AND E SERIES PUMPS WITH FUSE HOLDER
L9711200-000	1	A+, C, C+ AND E SERIES PUMPS WITH PC BOARD MOUNTED FUSE
L9704700-000	1	SERIES E-DC PUMPS
L9700700-250	1	SERIES MP PUMP-CIRCUIT

There is a KOPkit (rebuild kit) available for your pump that includes items 1, 2, 5, 7, 8, 9, 10 and a bleed valve o-ring

															_
Model	LI	ΡВ	3	Е	А	-	V	V	Т	2	-	Х	Х	Х	
KOPkit Number			3				V	V	Т	2					= K3VVT2

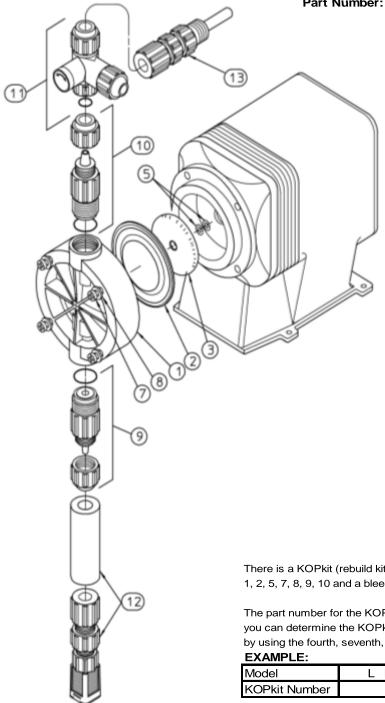
WTH1 WET END PARTS The following part numbers are the pump models with liquid end code WTH1 in the model EXAMPLE: LPB2MA-WTH1-XXX

Use the fourth digit in the model number from your pump to identify the part numbers below

EXAMPLE MODEL:

Position	1	2	3	4	5	6	-	7	8	9	10	-	11	12	13
Model:	L	Ρ	В	2	Μ	А	-	W	Т	Н	1	-	Х	Х	Х

For example the pump head (ITEM #1) for this pump would be: Part Number: L0202400-HPV



PART NUMBER	QTY	DIGIT IN POSITION NUMBER FOUR OF THE MODEL NUMBER
ITEM NO. 1: PU	ИР Н	EAD (PVC)
L0202400-HPV	1	2
L0202500-HPV	1	3
L0200400-HPV	1	4
ITEM NO. 2: DIA	PHRA	GM
L0300900-THY	1	2
L0301000-THY	1	3
L0301100-THY	1	4
ITEM NO. 3: DEF	LEC	TION PLATE
L2100200-FPP	1	2
L2100300-FPP	1	3
L2100400-FPP	1	4
ITEM NO. 5: SHI	M (0-2	2 REQUIRED)
L9901200-BRS	0-2	ANY DIGIT
		P HEAD SCREWS AND WASHERS S AND WASHERS)
L3900200-000	1	2, 3 OR 4
ITEM NO. 9: SUG	IOITC	N VALVE
L3101TH1-HPV	1	ANY DIGIT
ITEM NO. 10: DI		
	SCHA	RGE VALVE
L3201TH1-HPV	SCHA 1	RGE VALVE ANY DIGIT
	1	ANY DIGIT
L3201TH1-HPV	1	ANY DIGIT
L3201TH1-HPV ITEM NO. 11: BL L3300T01-PVC	1 .EED 1	ANY DIGIT VALVE
L3201TH1-HPV ITEM NO. 11: BL L3300T01-PVC	1 .EED 1	ANY DIGIT VALVE ANY DIGIT
L3201TH1-HPV ITEM NO. 11: BL L3300T01-PVC ITEM NO. 12: FC	1 .EED 1 OOT V 1	ANY DIGIT VALVE ANY DIGIT ALVE/STRAINER ANY DIGIT
L3201TH1-HPV ITEM NO. 11: BL L3300T01-PVC ITEM NO. 12: FC J60725	1 .EED 1 OOT V 1	ANY DIGIT VALVE ANY DIGIT ALVE/STRAINER ANY DIGIT
L3201TH1-HPV ITEM NO. 11: BL L3300T01-PVC ITEM NO. 12: FC J60725 ITEM NO. 13: IN	1 EED 1 OOT V 1 JECT 1	ANY DIGIT VALVE ANY DIGIT ALVE/STRAINER ANY DIGIT ION VALVE ANY DIGIT
L3201TH1-HPV ITEM NO. 11: BL L3300T01-PVC ITEM NO. 12: FC J60725 ITEM NO. 13: IN J41900	1 EED 1 OOT V 1 JECT 1	ANY DIGIT VALVE ANY DIGIT ALVE/STRAINER ANY DIGIT ION VALVE ANY DIGIT
L3201TH1-HPV ITEM NO. 11: BL L3300T01-PVC ITEM NO. 12: FC J60725 ITEM NO. 13: IN J41900 REPLACEMENT	1 .EED 1 0OT V 1 JECT 1 FUSE	ANY DIGIT VALVE ANY DIGIT VALVE/STRAINER ANY DIGIT ION VALVE ANY DIGIT S E+ SERIES AND E SERIES PUMPS
L3201TH1-HPV ITEM NO. 11: BL L3300T01-PVC ITEM NO. 12: FC J60725 ITEM NO. 13: IN J41900 REPLACEMENT L9707300-000	1 EED 1 OOT V 1 JECT 1 FUSE 1	ANY DIGIT VALVE ANY DIGIT ALVE/STRAINER ANY DIGIT ION VALVE ANY DIGIT S E+ SERIES AND E SERIES PUMPS WITH FUSE HOLDER A+, C, C+ AND E SERIES PUMPS

There is a KOPkit (rebuild kit) available for your pump that includes items 1, 2, 5, 7, 8, 9, 10 and a bleed valve o-ring

Model	LPB	2 M A -	W T H 1	- X X X	
KOPkit Number		2	WTH1		= K2WTH1

WHC3 WET END PARTS

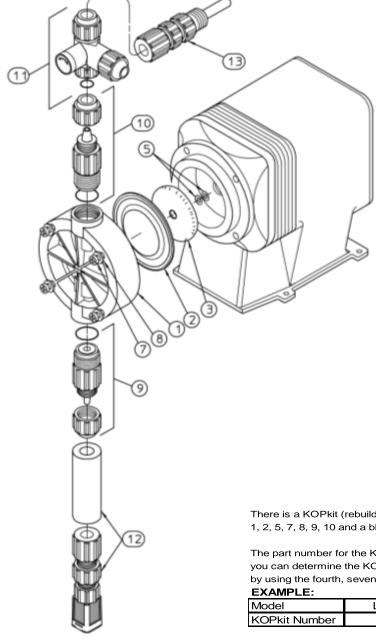
The following part numbers are the pump models with liquid end code WHC3 in the model EXAMPLE: LMH7TA-WHC3-XXX

Use the fourth digit in the model number from your pump to identify the part numbers below

EXAMPLE MODEL:

Position	1	2	3	4	5	6	-	7	8	9	10	-	11	12	13
Model:	L	Μ	Н	7	Т	А	-	W	Н	С	3	-	Х	Х	Х

For example the pump head (ITEM #1) for this pump would be: Part Number: L0200700-HPV



PART NUMBER	-	FOUR OF THE MODEL NUMBER
ITEM NO. 1: PUR	MP HE	EAD (PVC)
L0200400-HPV	1	4
L0200700-HPV	1	7
ITEM NO. 2: DIA	PHRA	AG M
L0301100-THY	1	4
L0301400-THY	1	7
ITEM NO. 3: DEF	FLEC	TION PLATE
L2100400-FPP	1	4
L2100700-FPP	1	7
ITEM NO. 5: SHI	M (0-2	2 REQUIRED)
L9901200-BRS	0-2	ANY DIGIT
		P HEAD SCREWS AND WASHERS 'S AND WASHERS)
L3900200-000	1	4
L3900300-000	1	7
ITEM NO. 9: SUG	OITC	N VALVE
L3101HC3-PVC	1	ANY DIGIT
ITEM NO. 10: DI	SCHA	RGE VALVE
L3201HC3-PVC	1	ANY DIGIT
ITEM NO. 11: BL	.EED	VALVE
L3300H03-PVC	1	ANY DIGIT
ITEM NO. 12: FC	от и	ALVE/STRAINER
J60729	1	ANY DIGIT
ITEM NO. 13: IN	JECT	ION VALVE
J41694	1	ANY DIGIT
REPLACEMENT	FUSE	S
L9707300-000	1	E+ SERIES AND E SERIES PUMPS WITH FUSE HOLDER
L9711200-000	1	A+, C, C+ AND E SERIES PUMPS WITH PC BOARD MOUNTED FUSE
L9704700-000	1	SERIES E-DC PUMPS
L9700700-250	1	SERIES MP PUMP-CIRCUIT BREAKER

There is a KOPkit (rebuild kit) available for your pump that includes items 1, 2, 5, 7, 8, 9, 10 and a bleed valve o-ring

				-
Model	L M H 7 T A	- W H C 3	- X X X	
KOPkit Number	7	WHC 3		= K7WHC3

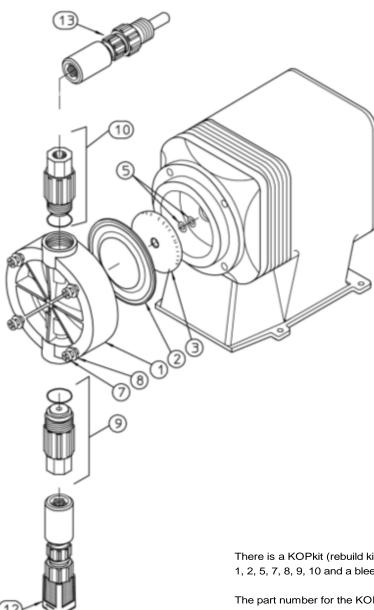
WTC2 WET END PARTS The following part numbers are the pump models with liquid end code WTC2 in the model EXAMPLE: LPH4SA-WTC2-XXX

Use the fourth digit in the model number from your pump to identify the part numbers below

EXA	MPL	.EN	1OD	EL:

Position	1	2	3	4	5	6	-	7	8	9	10	-	11	12	13
Model:	L	Ρ	Н	4	S	А	-	W	Т	С	2	-	Х	Х	Х

For example the pump head (ITEM #1) for this pump would be: Part Number: L0200400-HPV



PART NUMBER	οτγ	DIGIT IN POSITION NUMBER
		FOUR OF THE MODEL NUMBER
ITEM NO. 1: PU	MP HI	EAD (PVC)
L0202400-HPV	1	2
L0202500-HPV	1	3
L0200400-HPV	1	4
ITEM NO. 2: DIA	PHRA	AGM
L0300900-THY	1	2
L0301000-THY	1	3
L0301100-THY	1	4
ITEM NO. 3: DE	FLEC	TION PLATE
L2100200-FPP	1	2
L2100300-FPP	1	3
L2100400-FPP	1	4
ITEM NO. 5: SH	IM (0-2	2 REQUIRED)
L9901200-BRS	0-2	ANY DIGIT
ITEM NO. 7 & 8:	PUM	P HEAD SCREWS AND WASHERS
KIT (CONTAINS	BOLT	S AND WASHERS)
L3900200-000	1	2, 3 OR 4
ITEM NO. 9: SU	стю	N VALVE
L3101TC2-HPV	1	ANY DIGIT
ITEM NO. 10: DI	SCHA	RGEVALVE
L3201TC2-HPV	1	ANY DIGIT
ITEM NO. 11: BI	EED	VALVE
NO BLEED VALVE		
ITEM NO. 12: FO	оот и	ALVE/STRAINER
J60700	1	ANY DIGIT
ITEM NO. 13: IN	JECT	ION VALVE
J41908	1	ANY DIGIT
REPLACEMENT	FUSE	S
L9707300-000	1	E+ SERIES AND E SERIES PUMPS WITH FUSE HOLDER
L9711200-000	1	A+, C, C+ AND E SERIES PUMPS WITH PC BOARD MOUNTED FUSE
L9704700-000	1	SERIES E-DC PUMPS
L9700700-250	1	SERIES MP PUMP-CIRCUIT
	1	I · · ·

There is a KOPkit (rebuild kit) available for your pump that includes items 1, 2, 5, 7, 8, 9, 10 and a bleed valve o-ring

Model	L P H <mark>4</mark> S A - <mark>W T C 2</mark> - X X X	
KOPkit Number	4 W T C 2 = K4V	NTC2

WTSA WET END PARTS

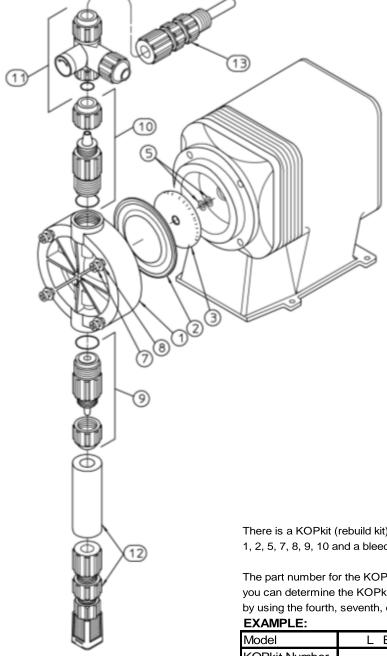
The following part numbers are the pump models with liquid end code WTSA in the model EXAMPLE: LE12SA-WTSA-XXX

Use the fourth digit in the model number from your pump to identify the part numbers below

EXAMPLE MODEL:

Position	1	2	3	4	5	6	-	7	8	9	10	-	11	12	13
Model:	L	Е	1	2	S	А	-	W	Т	S	А	-	Х	Х	Х

For example the pump head (ITEM #1) for this pump would be: Part Number: L0202400-HPV



PART NUMBER	QTY	DIGIT IN POSITION NUMBER FOUR OF THE MODEL NUMBER
ITEM NO. 1: PUI	MP HE	EAD (PVC)
L0202400-HPV	1	2
L0200400-HPV	1	4
ITEM NO. 2: DIA	PHRA	GМ
L0300900-THY	1	2
L0301100-THY	1	4
ITEM NO. 3: DEF	FLEC	TION PLATE
L2100200-FPP	1	2
L2100400-FPP	1	4
ITEM NO. 5: SHI	M (0-2	2 REQUIRED)
L9901200-BRS	0-2	ANY DIGIT
		P HEAD SCREWS AND WASHERS 'S AND WASHERS)
L3900200-000	1	2 OR 4
ITEM NO. 9: SUG	OITC	N VALVE
L3101TSA-HPV	1	ANY DIGIT
ITEM NO. 10: DI	SCHA	RGE VALVE
L3201TSA-HPV	1	ANY DIGIT
ITEM NO. 11: BL	EED	VALVE
L3300T03-PVC	1	ANY DIGIT
ITEM NO. 12: FC	οτ ν	ALVE/STRAINER
J60734	1	ANY DIGIT
ITEM NO. 13: IN	JECT	ION VALVE
J41881	1	ANY DIGIT
REPLACEMENT	FUSE	S
L9707300-000	1	E+ SERIES AND E SERIES PUMPS WITH FUSE HOLDER
L9711200-000	1	A+, C, C+ AND E SERIES PUMPS WITH PC BOARD MOUNTED FUSE
L9704700-000	1	SERIES E-DC PUMPS
L9700700-250	1	SERIES MP PUMP-CIRCUIT

There is a KOPkit (rebuild kit) available for your pump that includes items 1, 2, 5, 7, 8, 9, 10 and a bleed valve o-ring

Model	L	Е	1	2	S	А	-	W	Т	S	А	-	Х	Х	Х	
KOPkit Number				2				W	Т	S	А					= K2WTSA

WTC3 WET END PARTS

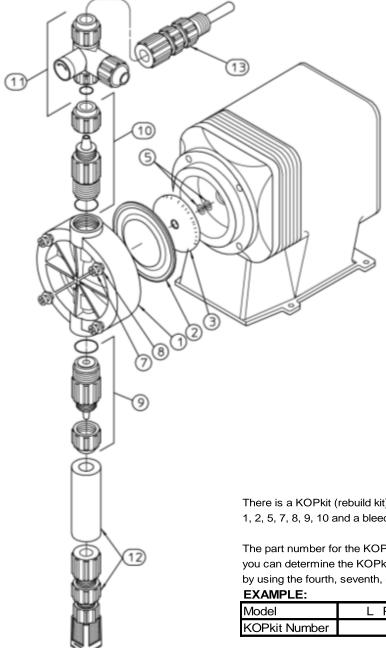
The following part numbers are the pump models with liquid end code WTC3 in the model EXAMPLE: LPH7SA-WTC3-XXX

Use the fourth digit in the model number from your pump to identify the part numbers below

EXAMPL	DEL:

Position	1	2	3	4	5	6	-	7	8	9	10	-	11	12	13
Model:	L	Ρ	Н	7	S	Α	-	W	Т	С	3	-	Х	Х	Х

For example the pump head (ITEM #1) for this pump would be: Part Number: L0200700-HPV



	0T Y	DIGIT IN POSITION NUMBER					
PART NUMBER	QIY	FOUR OF THE MODEL NUMBER					
ITEM NO. 1: PU	MP HE	EAD (PVC)					
L0200400-HPV	1	4					
L0200700-HPV	1	7					
ITEM NO. 2: DIA	PHRA	GM					
L0301100-THY	1	4					
L0301400-THY	1	7					
ITEM NO. 3: DE	FLEC	FION PLATE					
L2100400-FPP	1	4					
L2100700-FPP	1	7					
ITEM NO. 5: SH	IM (0-2	2 REQUIRED)					
L9901200-BRS	0-2	ANY DIGIT					
ITEM NO. 7 & 8:	PUM	P HEAD SCREWS AND WASHERS					
KIT (CONTAINS	BOLT	S AND WASHERS)					
L3900200-000	1	4					
L3900300-000	1	7					
ITEM NO. 9: SUCTION VALVE							
L3101TC3-PVC	1	ANY DIGIT					
ITEM NO. 10: D	SCHA	RGE VALVE					
L3201TC3-PVC	1	ANY DIGIT					
ITEM NO. 11: B	LEED	VALVE					
L3300T03-PVC	1	ANY DIGIT					
ITEM NO. 12: FO	оот и	ALVE/STRAINER					
J60728	1	ANY DIGIT					
ITEM NO. 13: IN	JECT	ION VALVE					
J41873	1	ANY DIGIT					
REPLACEMENT	FUSE	S					
L9707300-000	1	E+ SERIES AND E SERIES PUMPS WITH FUSE HOLDER					
L9711200-000	1	A+, C, C+ AND E SERIES PUMPS WITH PC BOARD MOUNTED FUSE					
L9704700-000	1	SERIES E-DC PUMPS					
L9700700-250	1	SERIES MP PUMP-CIRCUIT					

There is a KOPkit (rebuild kit) available for your pump that includes items 1, 2, 5, 7, 8, 9, 10 and a bleed valve o-ring

																_
Model	L	Ρ	Н	7	S	А	-	W	Т	С	3	-	Х	Х	Х	
KOPkit Number				7				W	Т	С	3					= K7WTC3

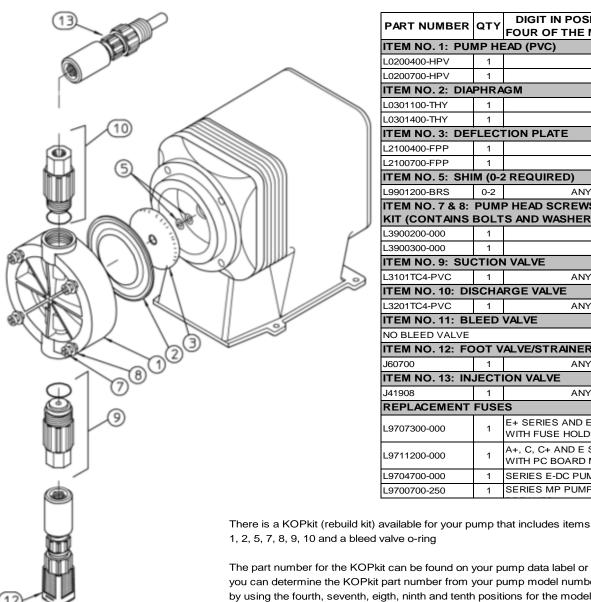
WTC4 WET END PARTS The following part numbers are the pump models with liquid end code WTC4 in the model EXAMPLE: LPH7SA-WTC4-XXX

Use the fourth digit in the model number from your pump to identify the part numbers below

EXAMP	LE	MO	DEL:

Position	1	2	3	4	5	6	-	7	8	9	10	-	11	12	13
Model:	L	Ρ	Н	7	S	А	-	W	Т	С	4	-	Х	Х	Х

For example the pump head (ITEM #1) for this pump would be: Part Number: L0200700-HPV



12

The part number for the KOPkit can be found on your pump data label or
you can determine the KOPkit part number from your pump model number
by using the fourth, seventh, eigth, ninth and tenth positions for the model string
EXAMPLE:

Model	LPH	7 S A	WTC4	- X X X]
KOPkit Number		7	WTC4		= K7WTC4

PART NUMBER	QTY	DIGIT IN POSITION NUMBER FOUR OF THE MODEL NUMBER
ITEM NO. 1: PU	MP H	EAD (PVC)
L0200400-HPV	1	4
L0200700-HPV	1	7
ITEM NO. 2: DI	APHR A	AGM
L0301100-THY	1	4
L0301400-THY	1	7
ITEM NO. 3: DE	FLEC	TION PLATE
L2100400-FPP	1	4
L2100700-FPP	1	7
ITEM NO. 5: SH	IM (0-	2 REQUIRED)
L9901200-BRS	0-2	ANY DIGIT
		P HEAD SCREWS AND WASHERS
L3900200-000	1	4
L3900300-000	1	7
ITEM NO. 9: SU	стю	N VALVE
L3101TC4-PVC	1	ANY DIGIT
ITEM NO. 10: D	ISCHA	RGEVALVE
L3201TC4-PVC	1	ANY DIGIT
ITEM NO. 11: B	LEED	VALVE
NO BLEED VALVE		
ITEM NO. 12: F	οοτ ν	ALVE/STRAINER
J60700	1	ANY DIGIT
ITEM NO. 13: IN	IJECT	ION VALVE
J41908	1	ANY DIGIT
REPLACEMENT	FUSE	S
L9707300-000	1	E+ SERIES AND E SERIES PUMPS WITH FUSE HOLDER
L9711200-000	1	A+, C, C+ AND E SERIES PUMPS WITH PC BOARD MOUNTED FUSE
L9704700-000	1	SERIES E-DC PUMPS
L9700700-250	1	SERIES MP PUMP-CIRCUIT

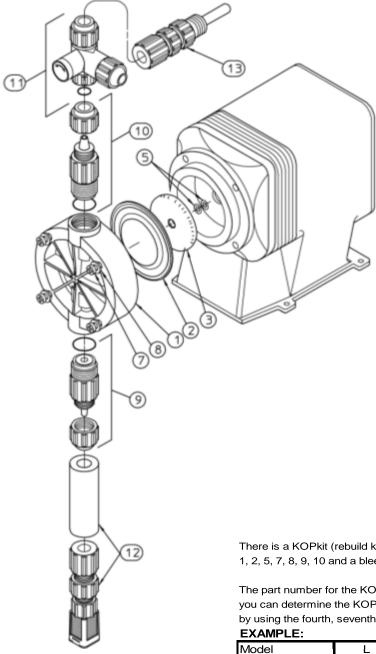
WTCA WET END PARTS The following part numbers are the pump models with liquid end code WTCA in the model EXAMPLE: LPB2SA-WTCA-XXX

Use the fourth digit in the model number from your pump to identify the part numbers below

EXAMPLE MODEL:

Position	1	2	3	4	5	6	-	7	8	9	10	-	11	12	13
Model:	L	Ρ	В	2	S	А	-	W	Т	С	Α	-	Х	Х	Х

For example the pump head (ITEM #1) for this pump would be: Part Number: L0202400-HPV



PART NUMBER	QTY	DIGIT IN POSITION NUMBER FOUR OF THE MODEL NUMBER
ITEM NO. 1: PUR	MP HE	EAD (PVC)
L0202400-HPV	1	2
L0202500-HPV	1	3
L0200400-HPV	1	4
ITEM NO. 2: DIA	PHRA	GM
L0300900-THY	1	2
L0301000-THY	1	3
L0301100-THY	1	4
ITEM NO. 3: DEF	FLEC	FION PLATE
L2100200-FPP	1	2
L2100300-FPP	1	3
L2100400-FPP	1	4
ITEM NO. 5: SHI	M (0-2	2 REQUIRED)
L9901200-BRS	0-2	ANY DIGIT
KIT (CONTAINS	BOLT	P HEAD SCREWS AND WASHERS 'S AND WASHERS)
L3900200-000	1	2, 3 OR 4
ITEM NO. 9: SUG		
L3101TCA-HPV	1	ANY DIGIT
ITEM NO. 10: DI	1	
L3201TCA-HPV	1	ANY DIGIT
ITEM NO. 11: BL	EED	
L3300T03-PVC	1	ANY DIGIT
ITEM NO. 12: FC		
J60728	1	ANY DIGIT
ITEM NO. 13: IN		
J41873	1	ANY DIGIT
REPLACEMENT	FUSE	-
L9707300-000	1	E+ SERIES AND E SERIES PUMPS WITH FUSE HOLDER
L9711200-000	1	A+, C, C+ AND E SERIES PUMPS WITH PC BOARD MOUNTED FUSE
L9704700-000	1	SERIES E-DC PUMPS
L9700700-250	1	SERIES MP PUMP-CIRCUIT

There is a KOPkit (rebuild kit) available for your pump that includes items 1, 2, 5, 7, 8, 9, 10 and a bleed valve o-ring

Model	LPB2	SA-WTCA	- X X X
KOPkit Number	2	WTCA	= K2WTCA

WHCC WET END PARTS

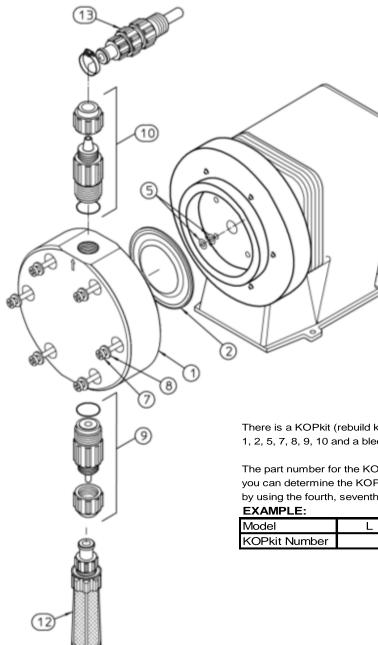
The following part numbers are the pump models with liquid end code WHCC in the model EXAMPLE: LPH8SA-WHCC-XXX

Use the fourth digit in the model number from your pump to identify the part numbers below

EXAMPLE MODEL:

Position	1	2	3	4	5	6	-	7	8	9	10	-	11	12	13
Model:	L	Ρ	Н	8	S	А	-	W	Н	С	С	-	Х	Х	Х
Con exemple the		.		1 /1-		м. н.	4 \	£	4 4						

For example the pump head (ITEM #1) for this pump would be: Part Number: L0200800-HPV



PART NUMBER	QTY	DIGIT IN POSITION NUMBER FOUR OF THE MODEL NUMBER							
ITEM NO. 1: PUI	MP H	EAD (PVC)							
L0200800-HPV	1	8							
ITEM NO. 2: DIA	PHRA	GM							
L0301600-THY	1	8							
ITEM NO. 3: DEI	FLEC	TION PLATE							
NOT USED ON THE	SE MO	DDELS							
ITEM NO. 5: SHI	M (0-2	2 REQUIRED)							
L9901200-BRS	0-2	8							
ITEM NO. 7 & 8:	PUM	P HEAD SCREWS AND WASHERS							
KIT (CONTAINS	BOLT	S AND WASHERS)							
L3900600-000	1	8							
ITEM NO. 9: SU	CTION	N VALVE							
L3101HCC-PVC	1	8							
ITEM NO. 10: DISCHARGE VALVE									
L3201HCC-PVC	1	8							
ITEM NO. 11: BL	EED	VALVE							
NO BLEED VLAVE									
ITEM NO. 12: FC	от и	ALVE/STRAINER							
J60503	1	8							
ITEM NO. 13: IN	JECT	ION VALVE							
J41101	1	8							
REPLACEMENT	FUSE	S							
L9707300-000	1	E+ SERIES AND E SERIES PUMPS WITH FUSE HOLDER							
L9711200-000	1	A+, C, C+ AND E SERIES PUMPS WITH PC BOARD MOUNTED FUSE							
L9704700-000	1	1 SERIES E-DC PUMPS							
L9700700-250	1	SERIES MP PUMP-CIRCUIT							

There is a KOPkit (rebuild kit) available for your pump that includes items 1, 2, 5, 7, 8, 9, 10 and a bleed valve o-ring

Model	L	Ρ	Н	8	S	А	-	W	Н	С	С	-	Х	Х	Х	
KOPkit Number				8				W	Н	С	С					= K8WHCC

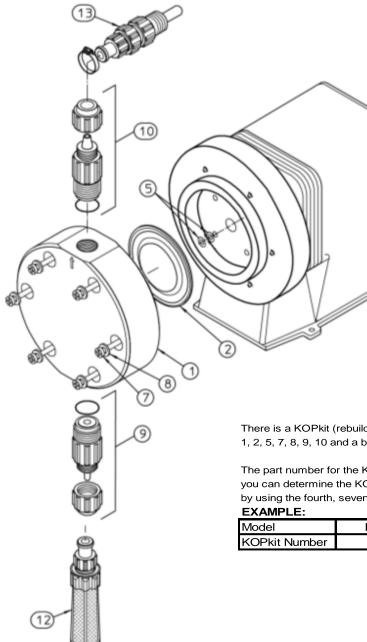
WTCB WET END PARTS The following part numbers are the pump models with liquid end code WTCB in the model EXAMPLE: LPH8SA-WTCB-XXX

Use the fourth digit in the model number from your pump to identify the part numbers below

EXAMPLE MODEL:

Position	1	2	3	4	5	6	-	7	8	9	10	-	11	12	13
Model:	L	Ρ	Н	8	S	А	-	W	Т	С	В	-	Х	Х	Х

For example the pump head (ITEM #1) for this pump would be: Part Number: L0200800-HPV



PART NUMBER	QTY	DIGIT IN POSITION NUMBER FOUR OF THE MODEL NUMBER
ITEM NO. 1: PUR	MP HE	EAD (PVC)
L0200800-HPV	1	8
ITEM NO. 2: DIA	PHRA	GM
L0301600-THY	1	8
ITEM NO. 3: DEF	FLEC	FION PLATE
NOT USED ON THE	SE MO	DDELS
ITEM NO. 5: SHI	M (0-2	2 REQUIRED)
L9901200-BRS	0-2	8
ITEM NO. 7 & 8:	PUM	P HEAD SCREWS AND WASHERS
KIT (CONTAINS	BOLT	S AND WASHERS)
L3900600-000	1	8
ITEM NO. 9: SUG		N VALVE
L3101TCB-PVC	1	8
ITEM NO. 10: DI	SCHA	RGE VALVE
L3201TCB-PVC	1	8
ITEM NO. 11: BL	EED	VALVE
NO BLEED VLAVE		
ITEM NO. 12: FC	οτ ν	ALVE/STRAINER
J60561	1	8
ITEM NO. 13: IN	JECT	ION VALVE
J61479	1	8
REPLACEMENT	FUSE	S
L9707300-000	1	E+ SERIES AND E SERIES PUMPS WITH FUSE HOLDER
L9711200-000	1	A+, C, C+ AND E SERIES PUMPS WITH PC BOARD MOUNTED FUSE
L9704700-000	1	SERIES E-DC PUMPS
L9700700-250	1	SERIES MP PUMP-CIRCUIT

There is a KOPkit (rebuild kit) available for your pump that includes items 1, 2, 5, 7, 8, 9, 10 and a bleed valve o-ring

														-
Model	L	ΡН	8	S	Α-	W	Т	С	В	-	Х	Х	Х	
KOPkit Number			8			W	Т	С	В					= K8WTCB

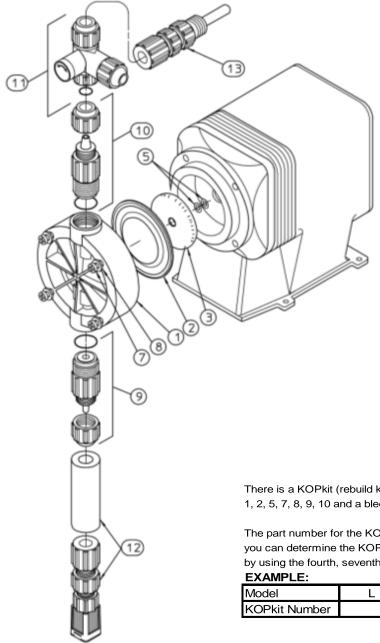
WTCJ WET END PARTS The following part numbers are the pump models with liquid end code WTCJ in the model EXAMPLE: LBC2SA-WTCJ-XXX

Use the fourth digit in the model number from your pump to identify the part numbers below

EXAMP		
	IUDE	

Position	1	2	3	4	5	6	-	7	8	9	10	-	11	12	13
Model:	L	В	С	2	S	А	-	W	Т	С	J	-	Х	Х	Х

For example the pump head (ITEM #1) for this pump would be: Part Number: L0202400-HPV



PART NUMBER	QTY	DIGIT IN POSITION NUMBER FOUR OF THE MODEL NUMBER					
ITEM NO. 1: PUI	MP HE	EAD (PVD)					
L0202400-HPV	1	2					
L0202500-HPV	1	3					
ITEM NO. 2: DIA	PHRA	GM					
L0300900-THY	1	2					
L0301000-THY	1	3					
ITEM NO. 3: DEI	FLEC	TION PLATE					
L2100200-FPP	1	2					
L2100300-FPP	1	3					
ITEM NO. 5: SHI	M (0-2	2 REQUIRED)					
L9901200-BRS	0-2	ANY DIGIT					
ITEM NO. 7 & 8:	PUM	P HEAD SCREWS AND WASHERS					
KIT (CONTAINS	BOLT	S AND WASHERS)					
L3900200-000	1	2 OR 3					
ITEM NO. 9: SUG	OITC	N VALVE					
L3101TCJ-HPV	1	ANY DIGIT					
ITEM NO. 10: DI	SCHA	RGE VALVE					
L3201TCJ-HPV	1	ANY DIGIT					
ITEM NO. 11: BL	.EED	VALVE					
L3300T01-PVC	1	ANY DIGIT					
ITEM NO. 12: FC	οτ ν	ALVE/STRAINER					
J60716	1	ANY DIGIT					
ITEM NO. 13: IN	JECT	ION VALVE					
J41996	1	ANY DIGIT					
REPLACEMENT	FUSE	S					
L9707300-000	1	E+ SERIES AND E SERIES PUMPS WITH FUSE HOLDER					
L9711200-000	1	A+, C, C+ AND E SERIES PUMPS WITH PC BOARD MOUNTED FUSE					
L9704700-000	1	SERIES E-DC PUMPS					
L9700700-250	1	1 SERIES MP PUMP-CIRCUIT					

There is a KOPkit (rebuild kit) available for your pump that includes items 1, 2, 5, 7, 8, 9, 10 and a bleed valve o-ring

Model	L	В	С	2	S	А	-	W	Т	С	J	-	Х	Х	Х	
KOPkit Number				2				W	Т	С	J					= K2WTCJ

WTCC WET END PARTS

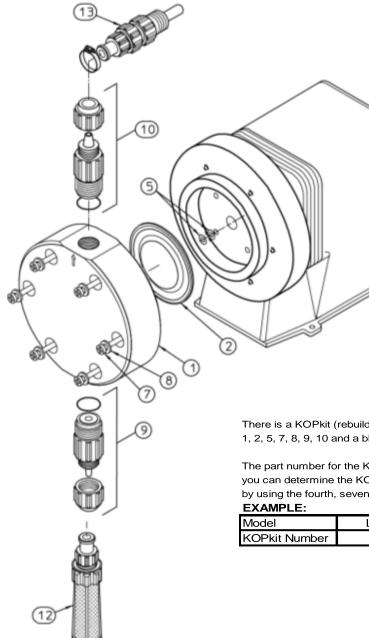
The following part numbers are the pump models with liquid end code WTCC in the model EXAMPLE: LPH8MA-WTCC-XXX

Use the fourth digit in the model number from your pump to identify the part numbers below

EXAMPLE MODEL:

Position	1	2	3	4	5	6	-	7	8	9	10	-	11	12	13
Model:	L	Ρ	Н	8	Μ	А	-	W	Т	С	С	-	Х	Х	Х
Tax average the number hand (ITEM #4) for this number would have															

For example the pump head (ITEM #1) for this pump would be: Part Number: L0200800-HPV



PART NUMBER	οτγ	DIGIT IN POSITION NUMBER
		FOUR OF THE MODEL NUMBER
ITEM NO. 1: PUI	MP HE	EAD (PVC)
L0200800-HPV	1	8
ITEM NO. 2: DIA	PHRA	AGM
L0301600-THY	1	8
ITEM NO. 3: DEI	FLEC	TION PLATE
NOT USED ON THE	SE MO	ODELS
ITEM NO. 5: SHI	M (0-2	2 REQUIRED)
L9901200-BRS	0-2	8
ITEM NO. 7 & 8:	PUM	P HEAD SCREWS AND WASHERS
KIT (CONTAINS	BOLT	S AND WASHERS)
L3900600-000	1	8
ITEM NO. 9: SU	CTION	N VALVE
L3101TCC-PVC	1	8
ITEM NO. 10: DI	SCHA	RGE VALVE
L3201TCC-PVC	1	8
ITEM NO. 11: BL	EED	VALVE
NO BLEED VLAVE		
ITEM NO. 12: FC	ροτ ν	ALVE/STRAINER
J60503	1	8
ITEM NO. 13: IN	JECT	ION VALVE
J61570	1	8
REPLACEMENT	FUSE	S
L9707300-000	1	E+ SERIES AND E SERIES PUMPS WITH FUSE HOLDER
L9711200-000	1	A+, C, C+ AND E SERIES PUMPS WITH PC BOARD MOUNTED FUSE
L9704700-000	1	SERIES E-DC PUMPS
L9700700-250	1	SERIES MP PUMP-CIRCUIT

There is a KOPkit (rebuild kit) available for your pump that includes items 1, 2, 5, 7, 8, 9, 10 and a bleed valve o-ring

Model	L	Ρ	Н	8	Μ	А	-	W	Т	С	С	-	Х	Х	Х	
KOPkit Number				8				W	Т	С	С					= K8WTCC

WTSB WET END PARTS

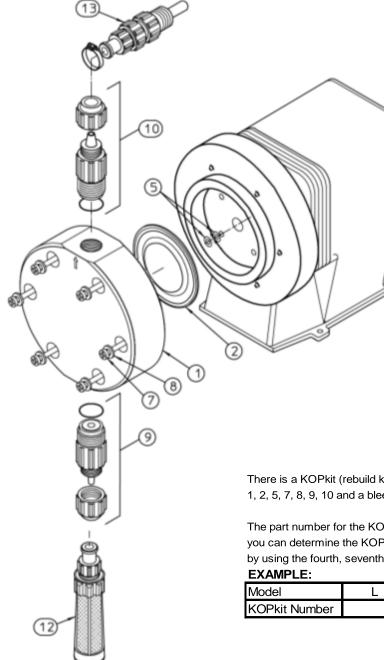
The following part numbers are the pump models with liquid end code WTSB in the model EXAMPLE: LPH8MA-WTSB-XXX

Use the fourth digit in the model number from your pump to identify the part numbers below

EXAMPLE MODEL:

Position	1	2	3	4	5	6	-	7	8	9	10	-	11	12	13
Model:	L	Ρ	Η	8	Μ	А	-	W	Т	S	В	-	Х	Х	Х

For example the pump head (ITEM #1) for this pump would be: Part Number: L0200800-HPV



PART NUMBER	QTY	DIGIT IN POSITION NUMBER FOUR OF THE MODEL NUMBER
ITEM NO. 1: PU	NP HE	EAD (PVC)
L0200800-HPV	1	8
ITEM NO. 2: DIA	PHRA	GM
L0301600-THY	1	8
ITEM NO. 3: DEF	FLEC	FION PLATE
NOT USED ON THE	SE MO	DDELS
ITEM NO. 5: SHI	M (0-2	2 REQUIRED)
L9901200-BRS	0-2	8
		P HEAD SCREWS AND WASHERS 'S AND WASHERS)
L3900600-000	1	8
ITEM NO. 9: SUG	CTION	I VALVE
L3101TSB-PVC	1	8
ITEM NO. 10: DI	SCHA	RGE VALVE
L3201TSB-PVC	1	8
ITEM NO. 11: BL	EED	VALVE
NO BLEED VLAVE		
ITEM NO. 12: FC	οτ ν	ALVE/STRAINER
J60561	1	8
ITEM NO. 13: IN	JECT	ION VALVE
J61485	1	8
REPLACEMENT	FUSE	S
L9707300-000	1	E+ SERIES AND E SERIES PUMPS WITH FUSE HOLDER
L9711200-000	1	A+, C, C+ AND E SERIES PUMPS WITH PC BOARD MOUNTED FUSE
L9704700-000	1	SERIES E-DC PUMPS
L9700700-250	1	SERIES MP PUMP-CIRCUIT

There is a KOPkit (rebuild kit) available for your pump that includes items 1, 2, 5, 7, 8, 9, 10 and a bleed valve o-ring

Model	L	Ρ	Н	8	М	А	-	W	Т	S	В	-	Х	Х	Х	
KOPkit Number				8				W	Т	S	В					= K8WTSB

WTTB WET END PARTS

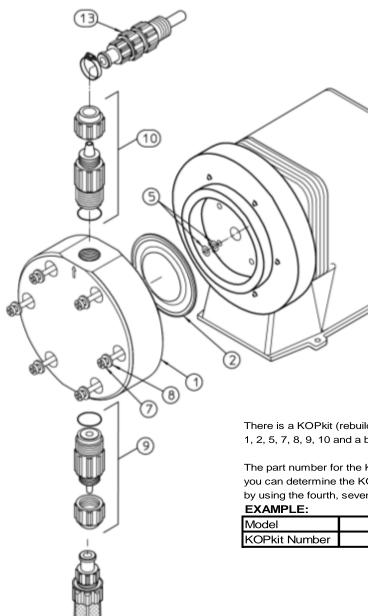
The following part numbers are the pump models with liquid end code WTTB in the model ${\sf EXAMPLE}:$ LMH8TA-WTTB-XXX

Use the fourth digit in the model number from your pump to identify the part numbers below

EXAMPLE MODEL:

Position	1	2	3	4	5	6	-	7	8	9	10	-	11	12	13
Model:	L	Μ	Н	8	Т	А	-	W	Т	Т	В	-	Х	Х	Х
E		1.		1 / 17			4	f	41.5	-					-

For example the pump head (ITEM #1) for this pump would be: Part Number: L0200800-HPV



12

PART NUMBER		DIGIT IN POSITION NUMBER FOUR OF THE MODEL NUMBER
ITEM NO. 1: PUI	MP HE	EAD (PVC)
L0200800-HPV	1	8
ITEM NO. 2: DIA	PHRA	AGM
L0301600-THY	1	8
ITEM NO. 3: DEI	FLEC	TION PLATE
NOT USED ON THE	SE MO	DDELS
ITEM NO. 5: SHI	M (0-2	2 REQUIRED)
L9901200-BRS	0-2	8
ITEM NO. 7 & 8:	PUM	P HEAD SCREWS AND WASHERS
KIT (CONTAINS	BOLT	S AND WASHERS)
L3900600-000	1	8
ITEM NO. 9: SUG	CTION	N VALVE
L3101TTB-PVC	1	8
ITEM NO. 10: DI	SCHA	RGE VALVE
L3201TTB-PVC	1	8
ITEM NO. 11: BL	.EED	VALVE
NO BLEED VALVE		
ITEM NO. 12: FC	от и	ALVE/STRAINER
J60561	1	8
ITEM NO. 13: IN	JECT	ION VALVE
J61491	1	8
REPLACEMENT	FUSE	S
L9707300-000	1	E+ SERIES AND E SERIES PUMPS WITH FUSE HOLDER
L9711200-000	1	A+, C, C+ AND E SERIES PUMPS WITH PC BOARD MOUNTED FUSE
L9704700-000	1	SERIES E-DC PUMPS
L9700700-250	1	SERIES MP PUMP-CIRCUIT

There is a KOPkit (rebuild kit) available for your pump that includes items 1, 2, 5, 7, 8, 9, 10 and a bleed valve o-ring

Model	LMH 8	T A - W T 1	ГВ-ХХХ	
KOPkit Number	8	T W	Г B = K8\	NTTB

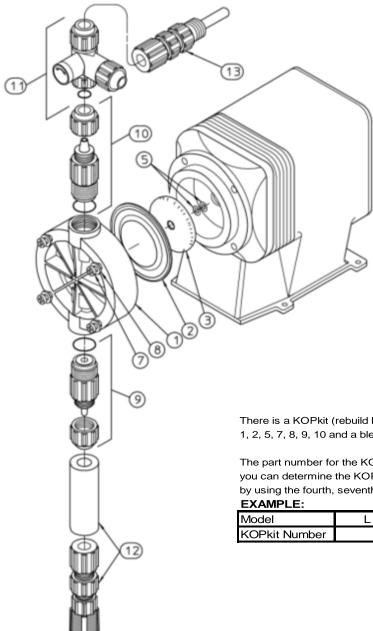
WTT3 WET END PARTS The following part numbers are the pump models with liquid end code WTT3 in the model EXAMPLE: LPH7SA-WTT3-XXX

Use the fourth digit in the model number from your pump to identify the part numbers below

EXAMPLE MODEL:

Position	1	2	3	4	5	6	-	7	8	9	10	-	11	12	13
Model:	L	Ρ	Н	7	S	А	-	W	Т	Т	3	-	Х	Х	Х

For example the pump head (ITEM #1) for this pump would be: Part Number: L0200700-HPV



		DIGIT IN POSITION NUMBER
PART NUMBER	QTY	FOUR OF THE MODEL NUMBER
ITEM NO. 1: PUI		EAD (PVC)
L0200700-HPV	1	7
ITEM NO. 2: DIA	PHRA	GM
L0301400-THY	1	7
ITEM NO. 3: DE	FLECT	FION PLATE
L2100700-FPP	1	7
ITEM NO. 5: SHI	M (0-2	2 REQUIRED)
L9901200-BRS	0-2	7
		P HEAD SCREWS AND WASHERS
KIT (CONTAINS	BOLT	S AND WASHERS)
L3900300-000	1	7
ITEM NO. 9: SUG	CTION	I VALVE
L3101TT3-PVC	1	7
ITEM NO. 10: DI	SCHA	RGE VALVE
L3201TT3-PVC	1	7
ITEM NO. 11: BL	EED	VALVE
L3300T03-PVC	1	7
ITEM NO. 12: FC	οτ ν	ALVE/STRAINER
J60731	1	7
ITEM NO. 13: IN	JECT	ION VALVE
J41877	1	7
REPLACEMENT	FUSE	S
L9707300-000	1	E+ SERIES AND E SERIES PUMPS WITH FUSE HOLDER
L9711200-000	1	A+, C, C+ AND E SERIES PUMPS WITH PC BOARD MOUNTED FUSE
L9704700-000	1	SERIES E-DC PUMPS
L9700700-250	1	SERIES MP PUMP-CIRCUIT

There is a KOPkit (rebuild kit) available for your pump that includes items 1, 2, 5, 7, 8, 9, 10 and a bleed valve o-ring

Model	LPH	7 S A	- W T T	3	-	Х	Х	Х	
KOPkit Number		7	ΤTW	3					= K7WTT3

WTS7 WET END PARTS

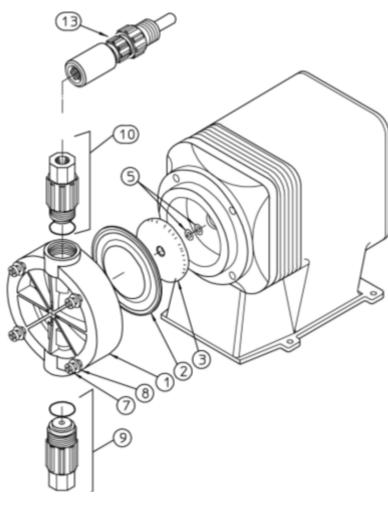
The following part numbers are the pump models with liquid end code WTS7 in the model EXAMPLE: LPH7SA-WTS7-XXX

Use the fourth digit in the model number from your pump to identify the part numbers below

EXAMPLE MODEL:

Position	1	2	3	4	5	6	-	7	8	9	10	-	11	12	13
Model:	L	Ρ	Η	7	S	А	-	W	Т	S	7	-	Х	Х	Х
					_										

For example the pump head (ITEM #1) for this pump would be: Part Number: L0200700-HPV



PART NUMBER	QTY	DIGIT IN POSITION NUMBER FOUR OF THE MODEL NUMBER
ITEM NO. 1: PU	MP HE	
L0200700-FPP	1	7
L0200800-FPP	1	8
ITEM NO. 2: DIA	PHRA	GM
L0301400-THY	1	7
L0301600-THY	1	8
ITEM NO. 3: DEF	LEC	TION PLATE
L2100700-FPP	1	7
NOT USED		8
ITEM NO. 5: SHI	M (0-2	2 REQUIRED)
L9901200-BRS	0-2	ANY DIGIT
ITEM NO. 7 & 8:	PUM	P HEAD SCREWS AND WASHERS
KIT (CONTAINS	BOLT	S AND WASHERS)
L3900300-000	1	7
L3900600-000	1	8
ITEM NO. 9: SUG	CTION	N VALVE
L3101TS7-FPP	1	ANY DIGIT
ITEM NO. 10: DI	SCHA	RGE VALVE
L3201TS8-FPP	1	ANY DIGIT
ITEM NO. 11: BL	EED	VALVE
NO BLEED VALVE		
ITEM NO. 12: FC	οτ ν	ALVE/STRAINER
NO FOOT VALVE		
ITEM NO. 13: IN	JECT	ION VALVE
J41920	1	ANY DIGIT
REPLACEMENT	FUSE	S
L9707300-000	1	E+ SERIES AND E SERIES PUMPS WITH FUSE HOLDER
L9711200-000	1	A+, C, C+ AND E SERIES PUMPS WITH PC BOARD MOUNTED FUSE
L9704700-000	1	SERIES E-DC PUMPS
L9700700-250	1	SERIES MP PUMP-CIRCUIT

There is a KOPkit (rebuild kit) available for your pump that includes items 1, 2, 5, 7, 8, 9, 10 and a bleed valve o-ring

Model	LPH	7	S A	-	W	Т	S	7	-	Х	Х	Х
KOPkit Number		7			W	Т	S	7				

WTC8 WET END PARTS

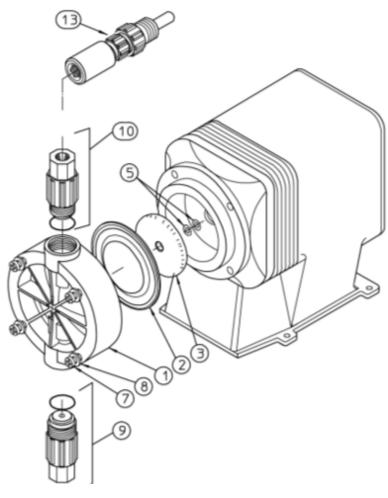
The following part numbers are the pump models with liquid end code WTC8 in the model EXAMPLE: LPH7SA-WTC8-XXX

Use the fourth digit in the model number from your pump to identify the part numbers below

EXAMPLE MODEL:

Position	1	2										11		
IVIODEI:	L	Ρ	Н	1	5	А	-	VV	C	8	-	Х	X	X

For example the pump head (ITEM #1) for this pump would be: Part Number: L0200700-HPV



PART NUMBER	QTY	, DIGIT IN POSITION NUMBER FOUR OF THE MODEL NUMBER							
ITEM NO. 1: PUI	MP HE	EAD (FPP)							
L0200700-FPP	1	7							
L0200800-FPP	1	8							
ITEM NO. 2: DIA	PHRA	GM							
L0301400-THY	1	7							
L0301600-THY	1	8							
ITEM NO. 3: DEI	FLEC	TION PLATE							
L2100700-FPP	1	7							
NOT USED		8							
ITEM NO. 5: SHI	M (0-2	2 REQUIRED)							
L9901200-BRS	0-2	ANY DIGIT							
	-	P HEAD SCREWS AND WASHERS 'S AND WASHERS)							
L3900300-000	1	7							
L3900600-000	1	8							
ITEM NO. 9: SU	CTION	N VALVE							
L3101TC8-FPP	1	ANY DIGIT							
ITEM NO. 10: DI	SCHA	RGE VALVE							
L3201TC8-FPP	1	ANY DIGIT							
ITEM NO. 11: BL	EED	VALVE							
NO BLEED VALVE									
ITEM NO. 12: FC	οτ ν	ALVE/STRAINER							
NO FOOT VALVE									
ITEM NO. 13: IN	JECT	ION VALVE							
J61570	1	ANY DIGIT							
REPLACEMENT	FUSE	S							
L9707300-000	1	E+ SERIES AND E SERIES PUMPS WITH FUSE HOLDER							
L9711200-000	1	A+, C, C+ AND E SERIES PUMPS WITH PC BOARD MOUNTED FUSE							
L9704700-000	1	SERIES E-DC PUMPS							
L9700700-250	1	SERIES MP PUMP-CIRCUIT							

There is a KOPkit (rebuild kit) available for your pump that includes items 1, 2, 5, 7, 8, 9, 10 and a bleed valve o-ring

Model	L	Ρ	Н	7	S	А	-	W	Т	С	8	-	Х	Х	Х	
KOPkit Number				7				W	Т	С	8					= K7WTC8

WTSK WET END PARTS

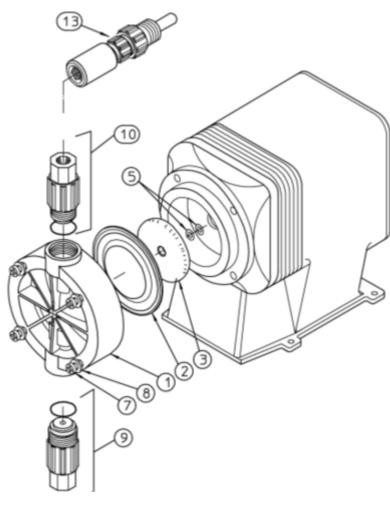
The following part numbers are the pump models with liquid end code WTSK in the model EXAMPLE: LVH7SA-WTSK-XXX

Use the fourth digit in the model number from your pump to identify the part numbers below

EXAMPLE MODEL:

Position	1	2	3	4	5	6	-	7	8	9	10	-	11	12	13
Model:	L	V	Η	7	S	А	-	W	Т	S	Κ	-	Х	Х	Х
					_										

For example the pump head (ITEM #1) for this pump would be: Part Number: L0200700-HPV



PART NUMBER	QTY	DIGIT IN POSITION NUMBER FOUR OF THE MODEL NUMBER									
ITEM NO. 1: PUI	MP HE	EAD (FPP)									
L0200700-FPP	1	7									
L0200800-FPP	1	8									
ITEM NO. 2: DIA	PHRA	GM									
L0301400-THY	1	7									
L0301600-THY	1	8									
ITEM NO. 3: DEFLECTION PLATE											
L2100700-FPP	1	7									
NOT USED		8									
ITEM NO. 5: SHI	M (0-2	2 REQUIRED)									
L9901200-BRS	0-2	ANY DIGIT									
	-	P HEAD SCREWS AND WASHERS 'S AND WASHERS)									
L3900300-000	1	7									
L3900600-000	1	8									
ITEM NO. 9: SUG	CTION	I VALVE									
L3101TS7-FPP	1	ANY DIGIT									
ITEM NO. 10: DI	SCHA	RGE VALVE									
L3201TSK-FPP	1	ANY DIGIT									
ITEM NO. 11: BL	EED	VALVE									
NO BLEED VALVE											
ITEM NO. 12: FC	οτ ν	ALVE/STRAINER									
NO FOOT VALVE											
ITEM NO. 13: IN	JECT	ION VALVE									
J61485	1	ANY DIGIT									
REPLACEMENT	FUSE	S									
L9707300-000	1	E+ SERIES AND E SERIES PUMPS WITH FUSE HOLDER									
L9711200-000	1	A+, C, C+ AND E SERIES PUMPS WITH PC BOARD MOUNTED FUSE									
L9704700-000	1	SERIES E-DC PUMPS									
L9700700-250	1	SERIES MP PUMP-CIRCUIT									

There is a KOPkit (rebuild kit) available for your pump that includes items 1, 2, 5, 7, 8, 9, 10 and a bleed valve o-ring

Model	LVH	7 5	δA	-	W	Т	S	Κ	-	Х	Х	Х	
KOPkit Number		7			W	Т	S	Κ					= K7WTSK

WVC3 WET END PARTS

The following part numbers are the pump models with liquid end code WVC3 in the model EXAMPLE: LPH7SA-WVC3-XXX

Use the fourth digit in the model number from your pump to identify the part numbers below

EXAMPLE MODEL:

_			-						-							
Model:		L	V	Η	7	S	А	-	W	۷	С	3	-	Х	Х	Х
Position	า	1	2	3	4	5	6	-	7	8	9	10	-	11	12	13

For example the pump head (ITEM #1) for this pump would be: Part Number: L0200700-HPV

	PART NUMBER QTY FOUR OF THE MODEL NUMBER								
ITEM NO. 1: PUI	MP HE	EAD							
L0200700-HPV	1	7							
ITEM NO. 2: DIA	PHRA	GM							
L0301400-THY	1	7							
ITEM NO. 3: DEI	FLEC	TION PLATE							
L2100700-FPP	1	7							
ITEM NO. 5: SHI	M (0-2	2 REQUIRED)							
L9901200-BRS	0-2	ANY DIGIT							
	-	P HEAD SCREWS AND WASHERS 'S AND WASHERS)							
L3900300-000	1	7							
ITEM NO. 9: SU	CTION	I VALVE							
L3101VC3-PVC	1	ANY DIGIT							
ITEM NO. 10: DI	SCHA	RGE VALVE							
L3201VC3-PVC	1	ANY DIGIT							
ITEM NO. 11: BL	EED	VALVE							
L3201V03-PVC	1	ANY DIGIT							
ITEM NO. 12: FC	οτ ν	ALVE/STRAINER							
J60730	1	7							
ITEM NO. 13: IN	JECT	ION VALVE							
J41714	1	7							
REPLACEMENT	FUSE	S							
L9707300-000	1	E+ SERIES AND E SERIES PUMPS WITH FUSE HOLDER							
L9711200-000	1	A+, C, C+ AND E SERIES PUMPS WITH PC BOARD MOUNTED FUSE							
L9704700-000	1	SERIES E-DC PUMPS							
L9700700-250	1	SERIES MP PUMP-CIRCUIT							

13) (11)10 D^O 3 9 (12)

There is a KOPkit (rebuild kit) available for your pump that includes items 1, 2, 5, 7, 8, 9, 10 and a bleed valve o-ring

					-
Model	LPH	7 S A -	W V C 3	- X X X	
KOPkit Number		7	W V C 3		= K7WVC3



PPID001 I13